

AXIOMTEK CO., LTD.

2022

Annual Report

Notice to readers

This English-version Annual Report is a translation of the Chinese version and is not an official document of the Shareholders' Meeting. If there is any discrepancy between the English and Chinese versions, the Chinese version shall prevail.

Printed on April 20, 2023

Taiwan Stock Exchange Market Observation Post System: https://mops.twse.com.tw/mops/web/t57sb01_q5 Axiomtek's Annual Report is available at: https://www.axiomtek.com/Default.aspx?MenuId=AboutUs&ItemId=225&C=Shareholders+Meeting

I. Spokesman and Acting Spokesman:

<u>Spokesman</u> Name: Skin Huang Title: Senior Special Assistant Tel: +886-2-86462111 Email: <u>skin.huang@axiomtek.com.tw</u> <u>Acting Spokesman</u> Name: Jane Hsu Title: Vice President Tel: +886-2-86462111 Email: jane.hsu@axiomtek.com.tw

II. Headquarters and Factory

<u>Headquarters</u> Address: 8F., No.55, Nanxing Road, Xizhi District, New Taipei City, Taiwan Tel: +886-2-86462111 (Representative No.) <u>Factory</u> Address: No.432, Gongguan Road, Beitou District, Taipei City, Taiwan Tel: +886-2-28930188 (Representative No.)

III. Stock Transfer Agent

Name: Taishin Securities Co., Limited, Stock Transfer Agency Department Address: B1, No. 96, Section 1, Jianguo North Road, Zhongshan District, Taipei City, Taiwan Website: <u>https://www.tssco.com.tw/</u> Tel: +886-2-25048125

IV. Certified Public Accountants

Names of the CPAs: Feng, Ming-Chuan and Wu, Han-Chi Name of Accounting Firm: PricewaterhouseCoopers, Taiwan Address: 27F, No.333, Section 1, Keelung Road, Xinyi District, Taipei City, Taiwan Website: <u>https://www.pwc.tw</u> Tel: +886-2-27296666

V. Name of Any Exchanges Where the Company's Securities Are Traded Offshore, and the Method by Which to Access Information on Said Offshore Securities: None.

VI. Company Website

https://www.axiomtek.com/

Table of Contents

I.	Letter	to Shareholders	1
II.	Comp	any Profile	5
	1.	Date of Incorporation	5
	2.	Company History	5
III.	Corpo	rate Governance Report	8
	1.	Organization	8
	2.	Directors and Management Team	10
	3.	Remuneration Paid during the Most Recent Fiscal Year to Directors,	
		President and Vice Presidents	
	4.	Implementation of Corporate Governance	
	5.	Information on the professional fees of the attesting CPAs	
	6.	Information on Replacement of CPAs	
	7.	The Company's Chairman, President, or any Managerial Officer in	
		Charge of Financial or Accounting Matters has in the most recent year	
		held a position at the accounting firm of its certified public accountant or	
		at an affiliated enterprise of such accounting firm, the name and position	
		of the person, and the period during which the position was held, shall be	
		disclosed	
	8.	Any Transfer of Equity Interests and/or Pledge of or Change in Equity	
		Interests by a Director, Managerial Officer or Shareholder with a Stake of	
		More than 10% in the Most Recent Year and up to the Date of Printing of	
		the Annual Report	
	9.	Relationship among the Top 10 Shareholders, with Which the Person is a	
		Related Party or Has a Relationship of Spouse or Within the Second	
	10	Degree	114
	10.	The Total Number of Shares and Total Equity Stake Held in any Single	
		Enterprise by the Company, its Directors, Managerial Officers, and any	115
T T 7	a .,	Companies Controlled either Directly or Indirectly by the Company	
1V.	-	ll Overview	
	1.	Capital & Shares	
	2.	Corporate Bonds	
	3.	Preferred Stock	
	4. 5	Global Depository Receipts	
	5.	Employee Stock Options	
	6. 7	Status of Restricted Employee Shares	120
	7.	Status of New Shares Issuance in Connection with Mergers and	106
	0	Acquisitions	
N/	8. Oracera	Financing Plans and Implementation	
V.		tion Highlights	
	1.	Business Activities	
	2.	Market and Sales Overview	
	3.	Employee Statistics	140

	4.	Disbursements for Environmental Protection	
	5.	Labor Relations	141
	6.	Cyber Security Management	147
	7.	Important Contracts	
VI.	Finan	cial Information	
	1.	Five Years Financial Summary	
	2.	Five Years Financial Analysis	
	3.	Audit Committee's Report for the Most Recent Year	
	4.	Consolidated Financial Statements for the Years Ended December 31,	
		2022 and 2021, and Independent Auditors' Report	161
	5.	Parent Company Only Financial Statements for the Years Ended	
		December 31, 2022 and 2021, and Independent Auditors' Report	161
	6.	The Company or Its Affiliates Have Experienced Financial Difficulties in	
		the Most Recent Year or during the Current Fiscal Year and up to the	
		Printing Date of the Annual Report and Specify Its Impact of the	
		Company's Financial Situation	161
VII.	Revie	w of Financial Position, Financial Performance and Risk Management	
	1.	Analysis of Financial Position	
	2.	Analysis of Financial Performance	
	3.	Analysis of Cash Flow	164
	4.	Major Capital Expenditure Items	164
	5.	Investment Policy in Last Year, Main Causes for Profits or Losses,	
		Improvement Plans and Investment Plans for the Coming Year	164
	6.	Analysis of Risks Management	164
	7.	Other Important Matters	
VIII	Specia	al Disclosures	174
	1.	Affiliates Enterprises	
	2.	Private Placement Securities in the Most Recent Year and up to the Date	
		of Printing of the Annual Report	
	3.	The Shares of the Company Held or Disposed of by Subsidiaries in the	
		Most Recent Year and up to the Printing Date of the Annual Report	178
	4.	Other Supplementary Information.	178
	5.	Significant Issues affecting Shareholders' Equity or the Price of Shares	
		Pursuant to Item 2, Paragraph 3 of Article 36 of the Securities and	
		Exchange Act in the Most Recent Year and up to the Printing Date of the	
		Annual Report	
ATT	FACHN	MENT 1 : Consolidated Financial Statements for the Years Ended	
		December 31, 2022 and 2021, and Independent Auditors' Report	
ATT	ГАСН	MENT 2 : Parent Company Only Financial Statements for the Years Ended	
		December 31, 2022 and 2021, and Independent Auditors' Report	

I. Letter to Shareholders

Dear Shareholders,

First of all, I would like to thank you for your support over the past year. Axiomtek Co., Ltd. (hereinafter referred to as "the Company" or "Axiomtek") and its subsidiaries (the Company and its subsidiaries are hereinafter referred to as "the Group") have the consolidated operating revenue of NT\$6.619 billion in 2022, an increase of 30.56% from NT\$5.070 billion in 2021.

In 2022, the epidemic has slowed down and moved toward unblocking. The kinetic energy of various industries has gradually picked up, and the layout of digital transformation has been actively launched. Digital transformation is mainly driven by big data and software, improving operational efficiency and resilience through digital solutions. Enterprises integrate digital technology, digital tools, software and hardware, and at the same time deepen the connection between OT and IT technology; combined with the increasingly mainstream AI artificial intelligence, edge computing, machine vision, deep learning, Internet of Things, AR/VR, and 5G innovative application technologies in the market. It is expected that the wave of smart manufacturing and global localization will promote the transformation and growth of enterprises. Facing the trend of digital transformation, the Company makes good use of its existing advantages in hardware manufacturing and design, creates technological service value through the ecosystem, and provides highly vertically and horizontally integrated value for automation, smart city, retail, energy, medical, and other application industries, and drive the next wave of growth momentum.

The Group's operating results in 2022 and business plan for 2023 are illustrated as follows:

- 1. Operating Results in 2022:
 - (1) Outcome of business plan implementation:

The Group's consolidated operating revenue was NT\$6.619 billion, the consolidated net income was NT\$603 million, the total consolidated comprehensive income was NT\$687 million and the earnings per share was NT\$6.66 in 2022.

(2) Budget implementation: The Group has not disclosed its financial forecast for 2022, so there is no budget achievement.

	Item	2022	2021
Financial	Debt to Assets Ratio	40.88	42.31
Structure (%)	Long-term Capital to Property, Plant and Equipment Ratio	221.74	207.86
	Current Ratio	182.47	175.75
Solvency (%)	Quick Ratio	88.03	93.39
	Interest Earned Ratio (Times)	7,699.52	6,848.85
	Return on Assets (%)	10.77	8.46
	Return on Equity (%)	18.17	13.69
Profitability	Ratio of Pre-Tax Income to Paid-in Capital (%)	87.10	51.58
	Profit Ratio (%)	9.10	7.71
	Earnings Per Share (NT\$)	6.66	4.57

(3) Analysis of receipts, expenditures and profitability:

(4) Research and development status:

In response to sustainable management and market development trends, the following medium and long-term development directions are planned:

- A. Focus on the industrial application in vertical markets such as factory automation, rail transit, green energy and smart grid; provide edge computing platforms, machine vision solutions, touch panel computer, and combine core technologies such as video, audio, and smart platforms to provide comprehensive AIoT solution.
- B. The edge computing system is developing toward intelligent, miniaturized, and modularized products. Strengthen the integrated application of the embedded operating system and provide a security upgrade solution for the Internet of Things.
- C. Develop specific domain-focused platforms for smart retail, medical, gaming, entertainment markets, and integrate software expertise to provide customers with a complete and reliable solution.
- D. Migrate the system level to an application market solution, combine DigiHub to provide software and hardware integration services; deepen the added value, and provide exclusive, customized, and flexible services for partners.
- 2. Business Plan for 2023:
 - (1) Business policy:
 - A. Focus on the integration of artificial intelligence and the Internet of Things, smart manufacturing-related technologies and edge computing platforms, and continue to invest in domain industries such as factory automation, smart energy, transportation, medical, gaming, and smart retail.
 - B. Provide a complete product line and professional customization services for targeted vertical markets.
 - C. Collaborate with strategic partners to create alliances, integrate software and hardware to enhance value-added products, and pursue long-term development and sustainable operation of the enterprise.
 - D. Global localization business policy, actively deploying overseas Design Engineering Service to provide localized professional services; adding overseas service bases, global marketing channels to deepen customer relationships, and establishing global distribution partners.
 - E. Form follows function can organize corresponding development, pursue the vision of sustainable development of the enterprise and long-term talent cultivation.
 - (2) Production and sales policies:
 - A. Introduce MES (Manufacturing Execution System) smart factory operations management and progress towards full factory automation.
 - B. Implement green production supply chain and supplier management, use GPMS (Green Product Management System) and SCM (Supply Chain Management) management mechanisms to confirm that products are non-toxic and harmless, and regularly audit the quality of suppliers.
 - C. Through the PLM (Product Lifecycle Management), global information management and communication systems, obtain data on materials, semi-finished products, inventories and future market demands, reducing inventory management costs and losses due to price reduction on the slow-moving stock.

- 3. The Development Strategy:
 - (1) Sales strategy:
 - A. Give full play to the key influence of digital transformation, accumulate software and hardware integration technology, deepen the added value of the industry, and provide customers with exclusive technology services.
 - B. Marketing globally with its own brand, focusing on design, manufacturing, and sales; actively deploying global localization strategies, establishing sales bases and technical bases, expanding marketing channels and realizing localized services.
 - C. Formulate strategies and tactics for the sales strategies of major global customers including key accounts, domain-focused system integrators, and channel partners, expand sales scale and assist customers to develop a new market.
 - D. Strengthen the added value of software and hardware integration, duplicate success cases, shorten customer development time and development costs, and create a win-win model.
 - E. Utilize the Salesforce cloud application and platform, use IT and BI (Business Intelligence) to effectively manage customer relationships and manage project progress, and integrate digital marketing models to improve customer experience.
 - (2) Product technology:
 - A. Edge computing platform: towards miniature and modular design, adopts industrial aesthetic design, and emphasizes user experience. Designed for automation, smart energy, machine vision, AGV/AMR, artificial intelligence and IoT application markets. Obtain product specialty certifications for specific vertical applications.
 - B. IT/OT cybersecurity platform: lock the industrial network security application market, develop edge computing computer platform, remote monitoring technology IPMI (Intelligent Platform Management Interface) and high-speed Ethernet module, and develop SDN (Software-Defined Networking) network security architecture.
 - C. Digital signage players and self-service kiosks: provide affordable and high-performance models, integrating touch screens, barcode readers, payment devices, and other multifunctional all-in-one machines; through multiple screen output interfaces and customized software and firmware program to achieve multi-screen splicing and self-management of the system.
 - D. Computers for medical equipment: combining with customer IT architecture to create a smart medical environment. The control system of large-scale testing instruments, mobile medical carts, bedside computers, and information computers are all the focus of future product development.
 - E. Gaming industry-specific computer platform: develop Video Mixer technology and game machine PTS (Player Tracking System) system platform, background management system, image processing, and Jackpot server, etc., and deepen its vertical industry expertise and integration capabilities.

4. The Effect of the External Competitive, the Legal Environment and the Overall Business Environment:

Edge computing with Artificial Intelligence of Things, AR/VR, 5G, and other technologies for domain vertical industries are made to support customers' success. The Company will continue to apply digital transformation and global localization, formulate the development of the group organization, and take sustainable management as the core. Plan long-term development strategies, realize localized services, and regional supply chains, and move technical energy to the front line to meet the flexible needs of customers.

Looking forward to the future, the Company will continue to cultivate its own technical capabilities, focus on specific domain markets, software and hardware integration capabilities, and value-added services to lead business growth. Cooperate with partners such as key accounts, domain-focused system integrators, and channel partners to create a successful alliance ecosystem. It is important to ensure that corporate governance and ESG responsibilities will be embedded into the corporate culture and create a win-win situation with partners to break out of a new era.

Yang, Yu-Te Chairman of Axiomtek Co., Ltd.

II. Company Profile

1. Date of Incorporation

Founded: May 11, 1990

2. Company History

Month/Year	Milestones
May 1990	Axiomtek Co., Ltd. was established at Minquan Road, Xindian District with a capital of NT\$5 million.
Apr 1992	Established U.S. subsidiary Axiom Technology, Inc., U.S.A.
Feb 1996	Obtained the ISO-9001 Quality Assurance System Certification of the British SGS certification company.
July 1997	Established Willy Technology Co., Ltd. In British Virgin Islands. (Later renamed to Axiom Technology (BVI) Co., Ltd.).
Jan 1999	Axiomtek's stock initial public offering.
Apr 1999	Established the German subsidiary Axiomtek Deutschland GmbH.
Dec 2002	The Company's English name was changed from Axiom Technology Co., Ltd. to Axiomtek Co., Ltd., and the Company's Logo was revised.
Sep 2004	Established Axiomtek (Shen Zhen) Co., Ltd., a subsidiary in Shenzhen China.
Dec 2004	Established Shanghai and Beijing offices by subsidiary China Axiomtek (Shen Zhen) Co., Ltd.
Feb 2005	Invested in EtherWAN Systems, Inc.
Apr 2005	The Company's common stock officially listed on Taipei Exchange under electronics category.
Oct 2005	Obtained the ISO-14000 Environmental Management System Certification of the British SGS certification company.
Jun 2007	Invested in Axiomtek Display Solutions Co., Ltd.
Oct 2008	Axiomtek Electronic (Dongguan) Co., Ltd. licensed to operate and became the operations center in China.
Feb 2010	Disposal of the entire equity of Axiomtek Japan, Inc., a Japanese subsidiary.
Jun 2010	The Company was fully converted into paperless stocks.
Oct 2010	Obtained the SGS ISO-9001:2008 Quality Management System Certification from the British SGS certification company.
Nov 2010	Obtained the TOSHMS Taiwan Occupational Safety and Health Management System Certification from the Labor Council
Nov 2010	Issued 2,000,000 shares of 2010 Employee Stock Options.
Mar 2011	Obtained the ISO-13485: 2003 "Healthcare Equipment Quality Control Management System Certification" from the British SGS certification company.
Mar 2011	Liquidation subsidiary of Axiom Technology Trading (BVI) Co., Ltd.
Aug 2011	Established Remuneration Committee and the first convener was Independent Director Liu Chun-Lian.
Jul 2012	The headquarter office was moved to Axiomtek to 8F., No. 4, Lane 235, Baoqiao Road, Xindian District, New Taipei City.

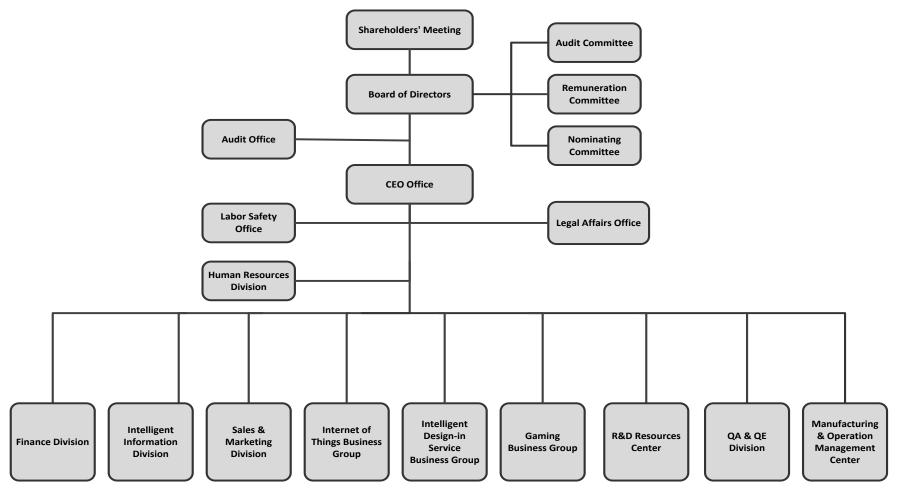
Month/Year	Milestones
Dec 2012	U.S. subsidiary Axiom Technology, Inc., U.S.A. acquired Suntron Corporation Embedded Computing Solutions (ECS) business unit for USD 3.6 million.
Jun 2015	Established Audit Committee to replace the role of Supervisors and the first convener was Independent Director Chou, Chih-Chen.
Aug 2015	Issued 1,500,000 shares of 2015 Employee Stock Options at lower than market price.
Feb 2016	Invested GBP180, 000 to establish a British subsidiary Axiomtek UK Limited.
Apr 2016	The two subsidiaries of Axiomtek (Shen Zhen) Co., Ltd. And Axiomtek Electronic (Dongguan) Co., Ltd., were merged.
Apr 2016	The 2^{nd} (2015) of Corporate Governance Evaluation results, Axiomtek ranked in the range of 6% ~ 20% of the TPEx listed companies.
Oct 2016	A short-form merge between Axiomtek Co., Ltd. and Axiomtek Display Solutions Co., Ltd. whereby the latter was dissolved.
Oct 2016	Liquidation of subsidiary Axiomtek Electronic (Dongguan) Co., Ltd.
Oct 2016	Established the Nomination Committee with members of Independent Directors Lin, Yih-Jong, Chou, Chih-Chen and Chairman Yang, Yu-Te; and the first convener was Independent Director Lin, Yih-Jong.
Dec 2016	Issue the first Domestic Unsecured Convertible Corporate Bonds totaling NT\$420 million.
Apr 2017	Axiomtek disposed all shareholding of 10,660,889 shares of EtherWAN Systems, Inc. to a German company Elektrophoneix GmbH (a subsidiary 100% owned by Phoenix Contact GmbH & Co. KG) at NT\$ 94.50 per share.
Apr 2017	The 3 rd (2016) of Corporate Governance Evaluation results, Axiomtek ranked in the top 5% of the TPEx listed companies.
Jul 2017	Invested JPY 30 million to establish a Japan subsidiary Axiomtek Japan Co., Ltd.
Nov 2017	Axiomtek headquarters moved to 8F., No.55, Nanxing Road, Xizhi District, New Taipei City, Taiwan.
Feb 2018	Axiomtek Taichung office moved to 18F6, No. 500, Shizheng Rd., Xitun Dist., Taichung City, Taiwan.
Apr 2018	Issued 1,600,000 shares of 2018 Employee Stock Options.
Apr 2018	The 4 th (2017) year of Corporate Governance Evaluation results, Axiomtek ranked in the top 5% of the TPEx listed companies for two consecutive years.
Oct 2018	Axiomtek additional invested of USD1.1 million to subsidiary of Axiom Technology (BVI) Co., Ltd.
Oct 2018	Axiom Technology (BVI) Co., Ltd. additional invested of HK\$8.5 million to subsidiary of Axiomtek (Shen Zhen) Co., Ltd.
Nov 2018	Axiomtek invested NT\$29 million in Uni-innovate Technology with a shareholding ratio of 26.7%.
Jan 2019	Axiomtek invested Euro 1.586 million in Axiomtek Italia S.R.L. and obtains 100% equity.
Mar 2019	Axiomtek additional invested of USD2.194 million to subsidiary of Axiom Technology (BVI) Co., Ltd.
Mar 2019	Axiom Technology (BVI) Co., Ltd. additional invested of HK\$8.6 million to subsidiary of Axiomtek (Shen Zhen) Co., Ltd. Axiom Technology (BVI) Co., Ltd.
Apr 2019	The 5 th (2018) of Corporate Governance Evaluation results, Axiomtek ranked in the top 5% of the TPEx listed companies for three consecutive years.

Month/Year	Milestones
Mar 2020	Director Huang, Jui-Nan concurrently serves as general manager of the Company.
Mar 2020	The German subsidiary Axiomtek Deutschland GmbH moved to Elisabeth-Selbert-Str. 21a, D-40764 Langenfeld, Germany.
Apr 2020	The 6 th (2019) of Corporate Governance Evaluation results, Axiomtek ranked in the top 5% of the TPEx listed companies for four consecutive years.
Oct 2020	Issued 4,300,000 shares of 2020 Employee Stock Options.
Mar 2021	The Japan subsidiary Axiomtek Japan Co., Ltd. moved to 3F, 1-7-11, Higashi Nihonbashi, Chuo-Ku, Tokyo 103-0004.
Apr 2021	The 7 th (2020) of Corporate Governance Evaluation results, Axiomtek ranked in the top 5% of the TPEx listed companies for five consecutive years.
Jun 2021	AXSZ moved to Unit GH, 6th floor, block B, building 7, Baoneng Technology Park, Qinghu Village, Qinghu Community, Longhua Street, Longhua District, Shenzhen, and the factory was relocated to 3 rd floor, building 15, Bauhinia intelligent manufacturing center, No. 105 Qingbin East Road, Qinghuang Village, Qingxi Town, Dongguan City, Guangdong Province.
Jul 2021	Axiomtek's 12 nd term of Directors was fully re-elected, and 7 Directors were elected. Lin, Yih-Jong, Chang, Jen-Chih and Yu, Chwo-Ming were elected as Independent Directors and served as members of the Audit Committee and Remuneration Committee. The Nomination Committee members were Yu, Chwo-Ming, Lin, Yih-Jong and Yang, Yu-Te.
Jul 2021	Independent Director Chang, Jen-Chih was elected as the convener and meeting chair by and from the entire membership of the Axiomtek's 3 rd Audit Committee meeting.
Jul 2021	Independent Director Lin, Yih-Jong was elected as the convener and meeting chair by and from the entire membership of the Axiomtek's 5 th Remuneration Committee.
Jul 2021	Independent Director Yu, Chwo-Ming was elected as the convener and meeting chair by and from the entire membership of the Axiomtek's 3 rd Nomination Committee.
Nov 2021	Purchased the Xizhi factory for NT\$550 million.
Mar 2022	In the 1 st quarter of 2022, Axiomtek increased its paid-in capital to NT\$902.02 million due to the execution of stock options by employees and the conversion of convertible corporate bonds by bondholders.
Apr 2022	The 8 th (2021) of Corporate Governance Evaluation results, Axiomtek ranked in the top 5% of the TPEx listed companies for six consecutive years.
Jun 2022	The 2022 Commonwealth Magazine's 2000 survey of major companies was released, and Axiomtek ranked 557 th , and dropped 5 places in the rankings.
Aug 2022	In the 2^{nd} quarter of 2022, Axiomtek increased its paid-in capital to NT\$904.01 million due to the execution of stock options by employees.
Oct 2022	New Taipei City Government Economic Development Department approved the factory registration of Xizhi Factory.
Nov 2022	In the 3 rd quarter of 2022, Axiomtek increased its paid-in capital to NT\$910.23 million due to the execution of stock options by employees.
Dec 2022	2022 Consolidated Revenue of NT\$6.619 billion hit a record high.
Feb 2023	Obtained the 2021 greenhouse gas verification opinion statement.
Mar 2023	In the 1 st quarter of 2023, Axiomtek increased its paid-in capital to NT\$919.60 million due to the execution of stock options by employees.
Apr 2023	The 9 th (2022) of Corporate Governance Evaluation results, Axiomtek ranked in the top 5% of the TPEx listed companies for seven consecutive years.

III. Corporate Governance Report

1. Organization

(1) Organizational Chart



(2) Major corporate Functions

Department	Functions
Audit Office	Responsible for reviewing whether the design of the internal control system is appropriate, operating effectively, and achieving the control effect of the internal control system design, implementing the annual internal audit plan approved by the Board of Directors, and providing evaluation and implementation results of internal control system, making suggestions and tracking improvements.
CEO Office	Responsible for the Company's vision development, business strategy, operation policy and strategic investment.
Labor Safety Office	Responsible for the planning, promotion and implementation of employee health & safety work environment.
Human Resources Division	Responsible for the planning & execution of activities like recruitment, training, reward & recognition, performance evaluation and employee relations.
Legal Affairs Office	Responsible for reviewing contracts, handling litigation disputes, managing intellectual property rights and patent operations.
Finance Division	Responsible for the summary, planning, implementation and management of accounting, finance, taxation, investment, annual budgeting, credit management and stocks affairs services.
Intelligent Information Division	Responsible for the planning and implementation of the IT systems & infrastructure.
Sales & Marketing Division	Responsible for the planning and implementation of global market development and marketing business.
Internet of Things Business Group	Responsible for product planning and market development of Intelligent Automation, Network Computing Platform, and Intelligent Transportation solution products.
Intelligent Design-in Service Business Group	Responsible for product planning and market development of Intelligent Retail, Intelligent Medical, and Embedded Design-in Services products.
Gaming Business Group	Responsible for product planning and market development of Gaming System, and Electronic Gaming Machines products.
R&D Resources Center	Responsible for Firmware, BIOS development and Wireless technology development & product management.
QA&QE Division	Responsible for maintaining the quality management system, executing product verification, handling customer issues and providing after-sales service, establish quality improvement mechanism and implement quality improvement activities.
Manufacturing & Operation Management Center	Responsible for the Company's procurement, manufacturing, testing and assembly and logistics, sourcing for strategic products, and executing EMS business and coordinating the Group's global supply chain management and operation.

2. Directors and Management Team

(1) Directors

Aril 1, 2023

Job			Date of E	Term of Office	Commencement Date First Term	No. of Shares Held at Time of Election		No. of Shares Currently Held		Shares Cu Held by Sp Minor Ch	ouse &	Shares Throu Nomin	ugh	Principal Work Experience and	Positions Held Concurren tly in the	Dire which Relatio or Rela	Officer ector(s), the Personship of ative Witt cond Deg	with on has a Spouse thin the	Remarks	
	Title ration of		& Age	of Election	Office	ent Date of erm	No. of Shares	Shareh olding ratio	No. of Shares	Shareh olding ratio	No. of Shares	Shareh olding ratio	No. of	Shar ehol ding ratio	Academic Qualifications	Company and/or in any other Company	Job Title	Name	Relationship	rks
Chairman of the Board	ROC	Yang, Yu-Te	Male 61-70 years old	July 5, 2021	3	Mar 05, 2002	1,578,512	1.87	1,798,512	1.96	58,279	0.06	0	0.00	Founder, President and Chief Strategy Officer of Axiomtek Co., Ltd. Manager of Advantech Co., Ltd. Automation System Unit Bachelor of Electrical Engineering, Fu Jen University	Note 1	None	None	None	None
Director	ROC	Advantech Co., Ltd.	M 31-40	July 5,		Jun 30,	22,495,984	26.65	25,542,984	27.78	0	0.00	0	0.00	Investment Representative of Advantech Co., Ltd. Master of Business Administration,	Note 2	None	None	None	None
ctor	X	Representative Liu, Wei-Ting	[ale years old	Vears old	3	2003	0	0.00	0	0.00	0	0.00	0	0.00	National Taiwan University Bachelor of Electrical Engineering, University of Illinois	Note 2	None	None	None	None
Director	ROC	Tsai, Shih-Yang	Male 61-70 years old	July 5, 2021	3	Jun 03, 2015	408,000	0.48	1,408,000	1.53	120,000	0.13	0	0.00	Chairman, Smart Management Consulting Co., Ltd. Co-founder, Advantech Co., Ltd. Bachelor of Electronic Engineering, MingHsin University Bachelor of Applied Mathematics (Information Dept.), Chinese Culture University	Note 3	None	None	None	None

Job Title	Nationality/ Place Registration	Name	Gender & Name		Term of Office	Commencement Date First Term	No. of Shares Held at Time of Election		No. of Shares Currently Held		Shares Currently Held by Spouse & Minor Children		Shares Held Through Nominees		Principal Work Experience and Academic Qualifications	Positions Held Concurren tly in the	which the Person has a Relationship of Spouse or Relative Within the Second Degree			
The	Place of ation		č Age	of Election	Office	ent Date of erm	No. of Shares	Shareh olding ratio	No. of Shares	Shareh olding ratio	No. of Shares	Shareh olding ratio	No. of Shares			Company and/or in any other Company	Job Title	Name	Relationship	rks
Director		Huang, Jui-Nan	Male 61-70 years old	July 5, 2021	3	May 29, 2018	0	0.00	200,000	0.22	0	0.00	0	0.00	Tamkang University Bachelor of Computer Science & Information Engineering, National Taiwan University	Note 4	None	None	None	None
Independent Director	ROC	Lin, Yih-Jong	Male 61-70 years old	July 5, 2021	3	Jun 03, 2015	0	0.00	0	0.00	C	0.00	0	0.00	Chairman, Vossic Technology Co., Ltd. President/COO, Advantech Automation Group VP, Computer Systems Organization, HP Taiwan Managing Director, Tektronix China Bachelor of Electrical Engineering, National Cheng Kung University	Note 5	None	None	None	None
Independent Director		Chang, Jen-Chih	Male 71-80 years old	July 5, 2021	3	May 29, 2018	0	0.00	0	0.00	C	0.00	0	0.00	Certified Public Accountant of Hot Tai Accounting Firm Department Head, Department of Accounting & Statistics, Chungyu College of Business Management Department Head, National Taipei College of Business Master of Accounting, National Chengchi University Bachelor of Accounting, National Chung Hsing University	Note 6	None	None	None	None

Job Title	Nationality/ Plac Registration	Name	Gender &	Date of E	Term of Office	Commencement Date First Term	No. of Shares Held at Time of Election		No. of SI Currently		Shares Currently Held by Spouse & Minor Children				Principal Work Experience and Academic Qualifications	Positions Held Concurren tly in the	Other Officer(s) or, Director(s), with which the Person has a Relationship of Spouse or Relative Within the Second Degree			
The	' Place of ation	Place		Election	Office	ent Date of erm	No. of Shares	Shareh olding ratio		Shareh olding ratio	No. of Shares	Shareh olding ratio	No. of Shares	Shar ehol ding ratio		Company and/or in any other Company	Job Title	Name	Relationship	rks Relationship
Independent Director	ROC	Yu, Chwo-Ming	Male 61-70 years old	July 5, 2021	3	July 5, 2021	16,915	0.02	16,915	0.02	C	0.00	0	0.00	Professor of Department of Industrial and Business Management, Chang Gung University. Professor of Department of Business Administration, National Chengchi University Independent Director of Yuanta Futures Co., Ltd. Independent Director of Advantech Co., Ltd. Independent Director of Yuanta Commercial Bank Co., Ltd. Ph.D. of Business Administration of University of Michigan	Note 7	None	None	None	None

- Note 1: (1) Chief Strategy Officer of Axiomtek Co., Ltd.
 - (2) Chairman of the following companies: Axiomtek Deutschland GmbH, Axiom Technology (BVI) Co., Ltd., Axiomtek Japan Co., Ltd., Axiomtek UK Limited.
 - (3) Director of the following companies: Axiom Technology, Inc. U.S.A., UNI-Innovate Technology Co., Ltd.
- Note 2: (1) Investment Representative of Advantech Co., Ltd. Corporate Investment Division.
 - (2) Chairman of the following companies: ChuanTing Investment Co., Ltd., Tran-Fei Development Co., Ltd., Shiung-Yang Investment Corporation . IoT Vision Investment Corporation.
 - (3) Director of the following companies: DeNeng Scientific Research Co., Ltd., Cermate Technologies Inc., K&M Investment Co., Ltd., CZ Investment Co., Ltd., Huan Yan Water Solution Co., Ltd., Smasoft Technology Co., Ltd., ISAP Solution Corporation, Yan Xu Green Electricity Co., Ltd., Advantech Corporate Investment Co., Ltd.
 - (4) Supervisor of the following companies:-Advantech Intelligent Healthcare Co., Ltd.
- Note 3: (1) Chairman of the following companies: Smart Management Consulting Co., Ltd., Fudi Investment Co., Ltd., Junzhuang Comprehensive Development Co., Ltd.
 - (2) Director of the following companies: JAYA Networks Corp., Legendaire Technology Co., Ltd.
 - (3) Supervisor of, Advantech Equipment Corp.
 - (4) Non-profit organization chief Adviser, Global Talentrepreneur Innovation & Collaboration Association.
- Note 4: General Manager of Axiomtek Co., Ltd.
- Note 5: Chairman of Vossic Technology Co., Ltd.
- Note 6: (1) Hot Tai Public Accountant Firms Certified Public Accountant.
 - (2) Director of Liang Guan Investment Co., Ltd.
- Note 7: (1) Department of Industrial and Business Management, Chang Gung University.
 - (2) Member of Remuneration Committee of Advantech Co., Ltd.
 - (3) Independent Director of Integrated Service Technology Inc.

A. Major shareholders of the Corporate shareholders

Name of Corporate	Major Shareholders of
Shareholders (Note 1)	the Corporate Shareholder (Note 2)
Shareholders (Note 1) Advantech Co., Ltd.	the Corporate Shareholder (Note 2) ASUS Computer Technology Co Ltd. (13.25%) K&M Investment Co., Ltd. (11.74%) AIDC Investment Corp (11.60%) Liu, Ke-Chen (3.62%) Advantech Foundation (2.87%) Tran-Fei Development Co., Ltd (2.53%) Yong-Shun Zhuang (2.26%) The Overlook Partners Fund L.P (1.93%) First Sentier Investors ICVC - Stewart Investors Asia Pacific
	Leaders Sustainability Fund (1.92%) Chunghwa Post Co., Ltd. (1.24%)

Note 1: If a director is a representative of a corporate shareholder, fill in the name of that corporate shareholder.

- Note 2: Fill in the names of the corporate shareholder's major shareholders (those with a shareholding ratio ranking among the top 10) and their shareholding ratios. If any of the major shareholders is a corporate/juristic person, also complete Form 2 below.
- Note 3: If a corporate/juristic person shareholder is not organized as a company, the shareholder names and shareholding ratios required to be disclosed as mentioned above shall be the names of the capital contributors or donors (for further information, please refer to the announcements of the Judicial Yuan) and their capital contribution or donation rates, respectively. If a donor has died, please further note "deceased."
- B. Major shareholders of the major institutional shareholders

Aril 1, 2023

Name of Corporate /	Major Shareholders of
Juristic Person (Note 1)	the Corporate/Juristic Person (Note 2)
ASUS Computer Technology Co., Ltd.	Cathay MSCI Taiwan ESG Sustainability High Dividend Yield ETF (4.94%) Jonney Shih (4.05%) Silchester International Investors International Value Equity Trust(3.41%) Cathay United Bank managed Expert Union Limited Investment account (2.78%) ASUS's Certificate of Depository with CitiBank (Taiwan) (2.64%) Yuanta Taiwan High Dividend Fund Account (2.44%) New Labor Pension Fund (2.08%) Silchester International Investors International Value Equity Group Trust(1.43%) Fubon Life Insurance Co., Ltd. (1.35%) Vanguard Emerging Markets Stock Index Fund, A Series Of Vanguard International Equity Index Funds (1.32%)

Name of Corporate / Juristic Person (Note 1)	Major Shareholders of the Corporate/Juristic Person (Note 2)
K&M Investment Co., Ltd	Chang, Mei-Ling (32.93%), Liu, Ke-Chen (32.30%), Liu, Wei-Zhi (1.38%), Liu, Wei-Ting (1.34%)
AIDC Investment Corp	Liu, Ke-Chen (18.77%), Advantech Foundation (10.08%), Chang, Mei-Ling (5.08%), Liu, Wei-Zhi (1.00%)
Advantech Foundation	Advantech Co., Ltd. (100%)
Tran-Fei Development Co., Ltd	Liu, Wei-Ting (5.32%), Huang, Hui-Li (2.85%), Chang, Mei-Yue (0.62%), Chang, Mei-Ling (0.10%)
Chunghwa Post Co., Ltd.	Ministry of Transportation and Communication (100%)

Note 1: If any major shareholder in Form 1 above is a corporate/juristic person, fill in the name of that corporate/juristic person.

- Note 2: Fill in the names of the corporate/juristic person's major shareholders (those with a shareholding ratio ranking among the top 10) and their shareholding ratios.
- Note 3: If a corporate/juristic person shareholder is not organized as a company, the shareholder names and shareholding ratios required to be disclosed as mentioned above shall be the names of the capital contributors or donors (for further information, please refer to the announcements of the Judicial Yuan) and their capital contribution or donation rates, respectively. If a donor has died, please further note "deceased."

2100100010 0110	normation regarding the professional quantieutions and experience of Dire	etors and the macpendence of macpen	
Qualification		dependence Analysis (Note2)	No. of Other Public Companies at Which the Person Concurrently Serves as an Independent Director
Director Yang, Yu-Te	Founder, President and Chief Strategy Officer of Axiomtek Not been a person Co., Ltd. Possesses the work experience required for business and corporate business and being good at leadership, business judgment, business management, crisis management and have industry knowledge and international market outlook.	on of any conditions defined in Article 30 Act.	
Ruvanteen Co., Ltu.	Investment Representative of Advantech Co., Ltd. Possesses Not been a persente	on of any conditions defined in Article 30 Act.	0
Director Tsai, Shih-Yang	Co-founder of Advantech Co., Ltd. Possesses the work experience required for business and corporate business and being good at leadership, business judgment, business management, crisis management and have industry knowledge and international market outlook.		0
Director Huang, Jui-Nan	Had once worked as VP of Advantech Industry Automation Not been a person Group. Possesses the work experience required for business and corporate business and being good at leadership, business judgment, business management, crisis management and have industry knowledge and international market outlook.	on of any conditions defined in Article 30 Act.	0

C. Professional qualifications and independence analysis of Directors Disclosure of information regarding the professional qualifications and experience of Directors and the independence of Independent Directors:

Qualification	Professional Qualifications and Experience (Note1)	Independence Analysis (Note2)	No. of Other Public Companies at Which the Person Concurrently Serves as an Independent Director
Independent Director Lin, Yih-Jong	knowledge and international market outlook.	requirements stipulated in "Regulations Governing Appointment of Independent Directors and Compliance Matters for Public Companies" promulgated by the Securities and Futures Bureau of the Financial Supervisory Commission during the two years prior to	0
Chang, Jen-Chih	Master of Accounting, National Chengchi University. Passed the national examination and obtained the accountant certificate. Certified Public Accountant of Hot Tai Accounting Firm. Possesses the work experience required for business finance, accounting and corporate business and being good at leadership, accounting and financial analysis, crisis management and have industry knowledge and international market outlook.	but not limited to the following:1. The self, spouse, or relatives within the second degree of kinship do not serve as Directors, Supervisors or employees of the Company or its affiliated companies.2. Except for the Independent Director Yu, Chwo-Ming who holds 16,915 shares of the Company, with a	0
Director Yu, Chwo-Ming	Professor of Department of Industrial and Business Management, Chang Gung University and had once service as Independent Director of Advantech Co., Ltd. and Yuanta Financial Holdings and Professor of Department of Business Administration, National Chengchi University. Possesses the work experience required for business and corporate business and being good at leadership, business judgment, business management, crisis management and have industry knowledge and international market outlook.	Directors, their spouses, relatives within the second degree of kinship (or in the names of others) do not hold any shares in the Company.3. The self, spouse, relatives within the second degree of kinship do not serve as serving as Director, supervisor or employee of any company which has specific	1

- Note 1:Professional qualifications and experience: State the professional qualifications and experience of individual Directors and Supervisors. If they are members of the Audit Committee and have accounting or financial expertise, it should state their accounting or financial background and work experience and explain whether they have not the conditions that stated in the Article 30 of the Company Act.
- Note 2:Please describe Independent Director's condition, including but not limited to himself or herself, spouse, relative within second degree of kinship, whether serving as the Company or its affiliate enterprise's Director, supervisor or employees; number of shares and ratio of himself or herself, spouse, relative within second degree of kinship (or in the names of others); whether serving as Director, supervisor or employee of any company which has specific relations with the Company(please refer to sub-item 5~8 of Item in Article 3 of "Regulations Governing Appointment of Independent Directors and Compliance Matters for Public Companies"); the amount of reward he or she gets in recent 2 years from the Company or its affiliate enterprise in commercial, legal affairs, financial, accounting and other service places.
- Note 3:Please refer to the best practical reference example in Taiwan Stock Exchange Corporate Governance Center website for the manner of disclosure.
 - D. Diversity and independence of Board of Directors:
 - (A) Diversity Policy of Board of Directors

The Company advocates and respects the diversity policy of Directors. To strengthen corporate governance and promote the sound development of the composition and structure of the Board of Directors, it is believed that the diversity policy will help improve the overall performance of the Company. The selection and appointment of Board members are based on the principle of talent-based selection, and they have diverse and complementary capabilities across industries, including basic conditions (like nationality, gender, age and years of service as Independent Directors, etc.), as well as professional knowledge and skills and other professional qualifications and experience required for business, legal, financial, accounting or corporate business. According to Article 20 of the Company's "Corporate Governance best practice principles", members of the Board of Directors should generally possess the knowledge, skills and qualities necessary to perform their duties. To achieve the ideal goal of corporate governance, the Board of Directors shall have the following abilities:

- a. Operational judgment.
- b. Accounting and financial analysis ability.
- c. Operation and management ability.
- d. Crisis management ability.
- e. Industry expertise.
- f. International market outlook.
- g. Leadership.
- h. Decision-making ability

	Core of Diversity			•		ompositior							ional Kno	wledge an	d Skills		•		nal Qualific Experience	
Title		Nationality	Gender	Employee of the Company		Age	1	of inde	d seniority pendent ctors	Operational Judgment	Account Financia Ability	Operation and Management Ability	Crisis Management Ability	Industry	International Market Outlook	Leadership	Decision Ability	College of Busir Affairs, Account	Financial Accounting Professional	Possesse Experier Requiree Business Corpora
U.	Name	lity		ee of the 1y	31~40 Years	61~70 Years	71~80 Years	Less than 3 Years	4~8 Years	onal nt	Accounting and Financial Analysis Ability	on and ment	ment	Industry Expertise	ional Outlook	hip	Decision-making Ability	College Professor of Business, Legal Affairs, Finance, Accounting	al ting onal	Possesses the Work Experience Required for Business and Corporate Business
Director	Yang, Yu-Te	ROC	Male	V		V				V	v	V	V	V	V	V	V			V
Director	Advantech Co., Ltd. representative Liu, Wei-Ting	ROC	Male		V					V	V	V	V	V	V	V	V			V
Director	Tsai, Shih-Yang	ROC	Male			V				V		V	V	V	V	V	V			V
Director	Huang, Jui-Nan	ROC	Male	V		V				V	V	V	V	V	V	V	V			V
Independent Director	Lin, Yih-Jong	ROC	Male			V			V	V		V	V	V	V	V	V			V
Independent Director	Chang, Jen-Chih	ROC	Male				V		V		V		V	V			V		V	V
Independent Director	Yu, Chwo-Ming	ROC	Male			V		V		V	V	V	V		V		V	V		V

Diversity policy and implementation status of the Board of Directors are as follows:

Assess the 7 Directors (including 3 Independent Directors) of the 12th Board of Directors of the Company, who have overall business judgment ability, accounting and financial analysis ability, management ability, crisis management ability, industry knowledge, international market outlook, leadership ability and decision-making ability, etc., as well as professional qualifications and experience required by the Company's business. The Company pays attention to the diversified professional knowledge and skills of the members of the Board of Directors. At least one Director is good at financial accounting professional knowledge and skills, and a college professor has professional knowledge of enterprise operation and management. Each Director has professional background and experience in different industries and positions.

The age of Directors of the Company is between 35 and 72 years old. The average tenure of Independent Directors is 5 years. The consecutive tenure of Independent Directors are not more than three consecutive terms. The nationalities of all Directors are R.O.C, and 2 of them are employees. In addition to the above, the current Board members are all male, and will continue to strive to increase the proportion of female Directors in the future.

The orientation, complementarity and implementation of Directors' diversity still meet the standards set out in Article 20 of the "Corporate Governance best practice principles". In the future, the diversification policy will be updated in a timely manner depending on the operation of the Board of Directors, the operation type and the development needs, including but not limited to basic conditions and values, professional knowledge and skills, etc., to ensure that members of the Board of Directors should generally have the knowledge, skills and qualities necessary to perform their duties.

(B) Independence of Board of Directors

There are 7 Directors on the Board of Directors of the Company, including 3 Independent Directors, accounting for 43% of the Board members. Independent Directors shall continue to meet the qualification requirements stipulated in the "Regulations Governing Appointment of Independent Directors and Compliance Matters for Public Companies" issued by the Securities and Futures Bureau of the Financial Supervisory Commission during the two years before their election and during their term of office. The relationship between Directors who do not have a spouse or relatives within the second degree of kinship complies with the provisions of Article 26-3, Items 3 and 4 of the Securities and Exchange Act. The self, spouse, or relatives within the second degree of kinship do not serve as Directors, supervisors or employees of the Company or its affiliated companies. Except for the Independent Director Yu, Chwo-Ming who holds 16,915 shares of the Company with a shareholding ratio of 0.02%, other Independent Directors, their spouses, relatives within the second degree of kinship (or in the names of others) do not hold shares of the Company, and they do not receive remuneration for providing business, legal, financial, accounting and other services to the Company or its affiliates The Board of Directors of the Company is independent.

(2) Management Team

Job Title (Note 1)	Nationality	Name	Gender	Date of Appointment 1 Position	Shares I		Shares He Spouse & Childr	Minor	Share Thro Nomi	ugh nees	Principal Work Experience and Academic Qualifications (Note 2)	Companies	officer(Person h of Spo	er Manag s) with w has a Rela buse or Ro in the Seo Degree	hich the tionship elative	Remarks
	7			to	No. of Shares	Shareh olding ratio	No. of Shares	Shareh olding ratio	No. of Shares	Shareh olding ratio		at Present	Job Title	Name	Relations hip	
President	ROC	Huang, Jui-Nan	Male	Mar 01, 2020	200,000	0.22	0	0.00	0	0.00	Director, Axiomtek Co., Ltd. VP, Advantech Industry Automation Group Chairman of Cermate Technologies Inc. Master of Management Sciences, Tamkang University Bachelor of Computer Science & Information Engineering, National Taiwan University	None	None	None	None	None
Chief Strategy Officer	ROC	Yang, Yu-Te	Male	Jun 01, 1990	1,798,512	1.96	58,279	0.06	0	0.00	Founder, President and Chief Strategy Officer of Axiomtek Co., Ltd. Manager of Automation System Unit, Advantech Co., Ltd. Bachelor of Electrical Engineering, Fu Jen University	Chairman of the following companies: Axiomtek Deutschland GmbH Axiom Technology (BVI) Co., Ltd. Axiomtek UK Limited Axiomtek Japan Co., Ltd. Director, Axiom Technology, Inc. U.S.A. Director, Uni-innovate Technology Co., Ltd. Chief Strategy Officer of Axiomtek Co., Ltd.	None	None	None	None
Vice President	ROC	David Chang (Note 3)	Male	Dec 02, 1997	(Note 3)	-	(Note 3)	-	(Note 3)	-	R&D Manager, Unitron Inc. EMBA Master of National Chengchi University Bachelor of Electronic Engineering, Chung Yuan Christian University	None	None	None	None	None

Aril 1, 2023

Job Title (Note 1)	Nationality	Name	Gender	Date of Appointment to Position	Shares I	Ield	Shares H Spouse & Child	Minor	Share Thro Nomi	ugh nees	Principal Work Experience and Academic Qualifications (Note 2)	Positions Concurrently Held in other Companies	officer(Person h of Spo	er Manag s) with w has a Rela ouse or R in the Se Degree	hich the ationship elative	Remarks
	У			t to	No. of Shares	Shareh olding ratio	No. of Shares	Shareh olding ratio	No. of Shares	Shareh olding ratio		at Present	Job Title	Name	Relations hip	
Vice President Head of Accounting/Finance Chief Corporate Governance	ROC	Jane Hsu	Female	May 03, 2010	286,000	0.31	(0.00	0	0.00	Vice President, Leadtek Research Inc. Manager, Deloitte & Touche EMBA Master of National Taiwan University Master of Accounting, National Chengchi University	Director, Axiom Technology, Inc. U.S.A.	None	None	None	None
Vice President	ROC	Joanne Lin	Female	Nov 01, 2016	125,000	0.14	(0.00	0	0.00	Director, Foxconn (Far East) Ltd. Sales Director, Dell Taiwan Director, HP Services, Asia Pacific Region, Hewlett-Packard Co. Bachelor of Science, Industrial and Operational Engineering, University of Michigan	None	None	None	None	None
Vice President	ROC	William Wu	Male	Jul 01, 2011	250,000	0.27	(0.00	0	0.00	Deputy Director, R&D Division, Chaintech Technology Corporation Bachelor of Electronic and Computer Engineering, National Taiwan University of Science and Technology	None	None	None	None	None
Vice President	ROC	Henry Lin	Male	Jan 08, 2007	989,172	1.08	(0.00	0	0.00	Vice President, Hi-Top internal Co., Ltd. EMBA Master of National Chengchi University Bachelor's in Electronic Engineering, National	None	None	None	None	None
Vice President	ROC	Gary Tsao	Male	Aug 19, 2016	117,000	0.13	(0.00	0	0.00	Product Manager, Dynatrong Material Inc. Product Manager, Compal Electronics Inc. Project Manager, Simtec Holding Ltd. Master of China Studies, Tamkang University	None	None	None	None	None

Job Title (Note 1)	Nationality	Name	Gender	Date of Appointment to Position	Shares I	Held	Shares He Spouse & Childr	Minor	Share Thro Nomi	ugh	Principal Work Experience and Academic Qualifications (Note 2)	Positions Concurrently Held in other Companies	officer(Person h of Spo	er Manag s) with w has a Rela buse or Re in the Se Degree	hich the ationship elative	Remarks
	ţy			nt to	No. of Shares	Shareh olding ratio	No. of Shares	Shareh olding ratio		Shareh olding ratio		at Present	Job Title	Name	Relations hip	
Vice President	ROC	Chiven Fan	Male	Aug 19, 2016	125,759	0.14	0	0.00	0	0.00	Sales Manager, eBizrise Technology Ltd. Sales Manager, Asiatek Inc. Associate's degree in Electrical Engineering, Jinwen University of Science and Technology	None	None	None	None	None
Assistant Vice President	ROC	Joseph Chou (Note 4)	Male	Aug 19, 2016	(Note 4)	-	(Note 4)	-	(Note 4)		Sales Section Manager, Taiwan Mycomp Co., Ltd. Managing Director, Spring Circle Computer B.V. Bachelor' of Political Science, National Chengchi University	None	None	None	None	None
Assistant Vice President	ROC	Alex Pan	Male	Sep 01, 2014	130,222	0.14	0	0.00	0	0.00	Senior R&D Manager, EtherWAN Systems Inc. R&D Manager, Atop Technologies Inc. Master of Electrical Engineering, National Tsing Hua University	None	None	None	None	None
Assistant Vice President	ROC	Shang Hsieh	Male	Sep 01, 2017	70,933	0.08	0	0.00	0	0.00	Senior Quality Manager, Axiomtek Co., Ltd. R&D Manager, Axiomtek Co., Ltd. Associate's degree in Electrical Engineering, St. John's and St. Mary's Institute of Technology	None	None	None	None	None

Note 1: The information in this table should be disclosed for the general manager, assistant general managers, deputy assistant general managers, and the chiefs of all the company's divisions and branch units, including all persons in positions equivalent to general manager, assistant general manager, regardless of job title.

Note 2:Specify experience and qualifications related to the current position. If during a period specified above, the person has served in a position at a CPA firm that serves as external auditor/attestor, specify the position held and the duties for which the person was responsible.

Note 3:Retired on Sep 30, 2022, and was dismissed from insiders.

Note 4:Dismissed from insiders on Feb 28, 2023.

3. Remuneration Paid during the Most Recent Fiscal Year to Directors, President and Vice Presidents

(1) Remuneration to Directors and Independent Directors (Individual Disclosure of Names and Remuneration Items)

Unit: Thousand shares/NT\$ Thousand

				Rei	nunerati	on to Di	rectors				m of	Remu	neration F	Received	by Directo Emplo		oncurrei	nt Service	e as an	Sui	n of	R Enter
		(4	nsation	Retire Pay Pensie	and	Profit Comp	ectors -Sharing ensation (C) ote 3)	-	es and tes (D) te 4)	and R Net I	+C+D tatio to ncome %)	Rewar Spe	ary, ds, and ecial sements lote 5)	and P	nent Pay Pension F)	En	Compe	Profit-Sha nsation (Cote 6)		F+G ar to Net	C+D+E+ ad Ratio Income fote 10)	Remuneration Received from Investee Enterprises other than Subsidiaries or from the Parent Company (Note 11)
Job Title	Name	The	All Conse	The	All Conse	The	All Conse	The	All Cons	The	All Cons	The	All Conse	The	All Conse		he ipany	All Cons Ent (No	ities	The	All Conse	ceived fro Subsidiar pany (Not
		The Company	All Consolidated Entities (Note 7)	The Company	All Consolidated Entities (Note 7)	The Company	Consolidated Entities (Note 7)	The Company	All Consolidated Entities (Note 7)	The Company	All Consolidated Entities (Note 7)	The Company	All Consolidated Entities (Note 7)	The Company	Consolidated Entities (Note 7)	Amount in Cash	Amount in Stock	Amount in Cash	Amount in Stock	The Company	Consolidated Entities (Note 7)	m Investee ies or from the e 11)
Chairman	Yang, Yu-Te	0	0	0	0	1,761	1,761	25	25	1,786 0.30%	1,786 0.30%	9,546	9,546	0	0	0	0	0	0	11,332 1.88%	11,332 1.88%	None
	Advantech Co., Ltd.	0	0	0	0	934	934	0	0	934 0.16%	934 0.16%	0	0	0	0	0	0	0	0	934 0.16%	934 0.16%	None
Director	Representative: Liu, Wei-Ting	0	0	0	0	0	0	25	25	25 0.00%	25 0.00%	0	0	0	0	0	0	0	0	25 0.00%	25 0.00%	None
Director	Tsai, Shih-Yang	0	0	0	0	934	934	25	25	959 0.16%	959 0.16%	0	0	0	0	0	0	0	0	959 0.16%	959 0.16%	None
Director	Huang, Jui-Nan	0	0	0	0	934	934	25	25	959 0.16%	959 0.16%	10,624	10,624	108	108	0	0	0	0	11,691 1.94%	11,691 1.94%	None
Independent Director	Lin, Yih-Jong	0	0	0	0	1,059	1,059	25	25	1,084 0.18%	1,084 0.18%	0	0	0	0	0	0	0	0	1,084 0.18%	1,084 0.18%	None
Independent Director	Chang, Jen-Chih	0	0	0	0	1,038	1,038	25	25	1,063 0.18%	1,063 0.18%	0	0	0	0	0	0	0	0	1,063 0.18%	1,063 0.18%	None
Independent Director	Yu, Chwo-Ming	0	0	0	0	1,409	1,409	25	25	1,434 0.24%	1,434 0.24%	0	0	0	0	0	0	0	0	1,434 0.24%	1,434 0.24%	None

1. The policies, systems, standards, and structure of Independent Directors' remuneration, and describe the correlation with the amount of remuneration according to the responsibilities, risks, and investment time: The Company mainly distributes the remuneration of Directors in accordance with the "Operating Procedures for Performance Evaluation of Board of Directors" and "Directors' Remuneration Distribution Method". According to the Articles of Incorporation, if the Company is profitable in the current year (means the Pre-tax Income before deduction of the employees' and Directors' compensation) in the current year. Directors' payout should be no more than 2%. The remuneration of Directors in the preceding paragraphs only can receive the profit in the form of cash. The proportion and amount of Directors' remuneration allocation each year are proposed by the Remuneration Committee based on the Company's operating performance, business risks, development trends and reference to industry standards, and by a resolution adopted by a majority vote at a meeting of Board of Directors is first based on the Company's operations, and the evaluation of remuneration for Directors and Independent Directors is first based on the Directors' attendance at the Shareholders' Meeting, the degree of participation in the Company's operations, and the evaluation of the value of their contribution. The distribution of reasonable remuneration is given priority, and the weighted calculation is based on the content of positions and functional committee, neviewed by the Remuneration Committee, and passed by the Board of Directors. Relevant laws and regulations review the remuneration system in a timely manner to implement corporate governance, and expect to make the distribution of remuneration for Directors transparent, rational and institutionalized.

2.Except as disclosed in the above table, the remuneration received by the Directors of the Company for providing services to all the companies in the financial report in the most recent year (such as serving as a non-employee consultant for the parent company, all companies and investment enterprises in the consolidated financial statements): TWD\$0

3.Retirement pay and Pension is the contribution of labor pension funds paid on a monthly basis according to the law.

Note 1:The names of Directors shall be listed separately (the institutional shareholder and its representative should be illustrated separately), and Directors and Independent Directors shall be listed separately, and the various payment amounts shall be disclosed in a collective manner.

- Note 2: Refers to remuneration in the past year for the Directors (including Director's salaries, additional fees, severance pay, various bonuses, incentive payouts, etc.)
- Note 3:Director's remuneration for the past year, approved by the Board.
- Note 4:Director's operating expenses in the past year (includes transportation, special fees, various allowances, lodging, allotted vehicles, other amenities, etc.) In the case of the provision of housing, cars and other means of transport or exclusive payments, the nature and cost of the assets provided, rental at actual or at a fair market price, fuel and other payments should be disclosed. Where a driver is assigned, including the payment made by the Company that is not already included in the remuneration.
- Note 5:Remuneration for Directors who are also employees (includes Presidents, Vice Presidents, other managerial officers, and employees) including salaries, job add-on, severance pay, various bonuses, incentive payouts, transportation expenses, special skills fees, various allowances, lodging, allotted vehicles and other amenities. In the case of the provision of housing, cars and other means of transport or exclusive payments, the nature and cost of the assets provided, rental at actual or at a fair market price, fuel and other payments should be disclosed. Where a driver is assigned, including the payment made by the Company that is not already included in the remuneration. Per IFRS 2 the salary expenses recognized in the "Share-based payment", including the acquisition of employee stock option certificates, restricted shares, and participation in cash increase subscription shares, shall also be included in the remuneration.
- Note 6:Past year's remuneration (including stock and cash) approved by the Board of Directors to Directors also serving as employees (includes the President, Vice Presidents, other managerial officers, and employees). If an estimate is not available, compute using the previous year's actual payouts and complete Table 1-3.
- Note 7:All categories of remuneration paid to the Directors by the companies (including this Company) listed in the consolidated report, must be disclosed.
- Note 8:Total remuneration paid to each Director must be disclosed in the appropriate range against the Name of Director.
- Note 9:All categories of remuneration paid to the Directors by the companies (including this Company) listed in the consolidated report, must be disclosed in the appropriate range against the Name of Director.
- Note 10:Net profit after tax refers to the past year's net profit after tax. Per international financial reporting standards, net profit after tax refers to the net profit after tax of the parent company or individual companies in the past year.
- Note 11: a. State clearly the remuneration amount paid to the Director by reinvested businesses other than subsidiary or parent company (Fill in "None" if not in the case).
 - b. If the Director has received remuneration from reinvested businesses other than subsidiary or parent company, please specify the amount received in the relevant ranges tabled and denote these as "Parent company and all reinvested businesses".
 - c. Remuneration here refers to any fees, compensation (including the remuneration for employees, Directors, and supervisors) and reimbursement for expenses incurred while executing their duties in the appointments held by Directors, supervisors or Presidents in reinvested businesses other than subsidiary or parent company.
- Note 12: The Company established the Audit Committee on June 3, 2015 to replace the role of the supervisor.

* The remuneration disclosed in the table differs from the concept of income defined according to Income Tax Law, therefore, the table is for the purpose of information disclosure instead of tax levy.

(2) Remuneration to President and Vice Presidents (Disclosure of Aggregate Remuneration Plus Disclosure of Names by Remuneration Range)

	•					•					U	Int. Thousan		15 mousanu
			ry (A) te 2)		nent Pay Ision (B)	Spe Disburs (0	rds and ecial sements C) te 3)	E		rofit-Shari sation (D) te 4)	ng		a+B+C+D to to Net the (%)	Remuneration Received from Investee Enterprises other than Subsidiaries or from the Parent Company (Note 9)
Job Title	Name	The	All C Entii	The	All C Entii	The	All C Entii	The Co	ompany		solidated (Note 5)	The	All (Entii	ineration Received ee Enterprises othe liaries or from the I Company (Note 9)
		e Company	All Consolidated Entities (Note 5)	The Company	All Consolidated Entities (Note 5)	The Company	All Consolidated Entities (Note 5)	Amount in Cash	Amount in Stock	Amount in Cash	Amount in Stock	The Company	All Consolidated Entities (Note 5)	vived from other than the Parent ote 9)
President	Huang, Jui-Nan													
Chief Strategy Officer	Yang, Yu-Te													
Vice President	David Chang (Note 10)													
Vice President	Jane Hsu													
Vice President	Joanne Lin	24,956	24,956	1,026	1,026	35,765	35,765	0	0	0	0	61,747 10.25%	61,747 10.25%	0
Vice President	William Wu													
Vice President	Henry Lin													
Vice President	Gary Tsao													
Vice President	Chiven Fan													

Unit: Thousand shares/NT\$ Thousand

* Disclosures must be made for all persons in positions equivalent to general manager or assistant general manager, regardless of job title (e.g., president, chief executive officer, chief administrative officer...etc.)

* Retirement pay and pension is the contribute labor pension funds paid on a monthly basis according to the law.

D	р	TT 1 1 C	D 11	1 3 7	· • • • •
Remuneration	Range	Table for	r President	and V	ice Presidents

Ranges of Remuneration Paid to Each of the	Names of President	and Vice Presidents
Company's President and Vice Presidents	The Company (Note 6)	All Consolidated Entities (Note 7)
Less than NT\$1,000,000	None	None
NT\$ 1,000,000 ~ NT\$ 2,000,000(excl.)	None	None
NT\$ 2,000,000 ~ NT\$ 3,500,000(excl.)	None	None
NT\$ 3,500,000 ~ NT\$ 5,000,000(excl.)	David Chang (Note 10), Henry Lin, Gary Tsao	David Chang (Note 10), Henry Lin, Gary Tsao
NT\$ 5,000,000 ~ NT\$ 10,000,000(excl.)	Yang, Yu-Te, Joanne Lin, Jane Hsu, William Wu, Chiven Fan	Yang, Yu-Te, Joanne Lin, Jane Hsu, William Wu, Chiven Fan
NT\$ 10,000,000 ~ NT\$ 15,000,000(excl.)	Huang, Jui-Nan	Huang, Jui-Nan
NT\$ 15,000,000 ~ NT\$ 30,000,000(excl.)	None	None
NT\$ 30,000,000 ~ NT\$ 50,000,000(excl.)	None	None
NT\$ 50,000,000 ~ NT\$ 100,000,000(excl.)	None	None
NT\$100,000,000 or more	None	None
Total	9	9

Note 1: The name of each general manager and assistant general manager shall be stated separately, based on the amount of the aggregated remuneration items paid to each. If a director concurrently serves as a general manager or an assistant general manager, please complete this table and Table (1-1), or Tables (1-2-1) and (1-2-2).

- Note 2: This includes salary, duty allowances, and severance pay to the general manager(s) and assistant general manager(s) in the most recent fiscal year.
- Note 3: This includes the amounts of all types of rewards, incentives, travel expenses, special disbursements, stipends of any kind, provision of facilities such as accommodations or vehicle, and other compensation to the general manager(s) and assistant general managers(s) in the most recent fiscal year. If housing, car or other form of transportation, or personalized expenses are provided, disclose the nature and cost of the property provided, the actual or fair market rent, fuel expenses, and any other amounts paid. Additionally, if a driver is provided, please add a note explaining the relevant base compensation paid by the company to the driver, but do not include it in the calculation of the director remuneration. Additionally, salary expenses recognized as share-based payment under IFRS 2—including employee share subscription warrants, new restricted employee shares, and participation in share subscription under a rights offering,—should be included in the calculation of remuneration.
- Note 4: This refers to employee profit-sharing compensation (including stocks and cash) received by the general manager(s) and assistant general manager(s) as approved or expected to be approved by the board of directors for the most recent fiscal year (including concurrent service as general manager, assistant general manager, other managerial officer, or non-managerial employee). If the amount cannot be forecasted, disclose the amount expected to be distributed by calculating pro-rata to the amount that was actually distributed

in the preceding fiscal year. Table 1-3 should also be completed.

- Note 5: Disclose the total amount of remuneration in each category paid to the general manager(s) and assistant general manager(s) by all companies in the consolidated financial report (including the Company).
- Note 6: Disclose the names of the general manager(s) and assistant general manager(s) in the respective ranges into which they fall based on the sum total of the remuneration in the indicated categories paid to each general manager and assistant general manager by the Company.
- Note 7: Disclose the names of the general manager(s) and assistant general manager(s) in the respective ranges into which they fall based on the sum total of the remuneration in the indicated categories paid to each general manager and assistant general manager of the Company by all companies in the consolidated financial report (including the Company).
- Note 8: Net income means the net income after tax on the parent company only or individual financial report for the most recent fiscal year.
- Note 9: a. In this column, specifically disclose the amount of remuneration received by the general manager(s) and assistant general manager(s) of the Company from investee enterprises other than subsidiaries or from the parent company (if none, state "None").
 - b. If general manager(s) or assistant general manager(s) of the Company have received remuneration from investee enterprises other than subsidiaries or from the parent company, that remuneration shall be added into the amount in Column E of the Remuneration Range Table, and the name of that column shall be changed to "Parent company and all investee enterprises."
 - c. Remuneration means remuneration received by the general manager(s) and assistant general manager(s) of the Company for serving in capacities such as director, supervisor, or managerial officer at investee companies other than subsidiaries or at the parent company, including base compensation, profit-sharing compensation (including employee, director, and supervisor profit-sharing compensation) and expenses and perquisites.

Note 10: Retired on Sep 30, 2022, and dismissed from insiders.

* This table is for information disclosure purposes only and is not intended to be used for tax purposes, as the remuneration disclosed in this table differs from the concept of income under the Income Tax Act.

					Unit: N	15 Thousand
	Job Title	Name	Amount in	Amount in	Total	As a % of
	(Note 1)	(Note 1)	Stock	Cash	Total	Net Income
A	Assistant Vice President	Alex Pan				
Ianagerial officers	Assistant Vice President	Shang Hsieh	0	891	891	0.15%
rial 75	Assistant Vice President	Joseph Chou (Note 5)				

Names and Distributions of Employee Profit-Sharing Compensation to Managerial Officers:

Note 1: Names and job titles should be disclosed individually, but profit distributions received may be disclosed in aggregate.

- Note 2: Fill in the amount of employee profit-sharing compensation (including stocks and cash) received by the managerial officers as approved or expected to be approved by the board of directors for the most recent fiscal year. If the amount cannot be forecasted, disclose the amount expected to be distributed by calculating pro-rata to the amount that was actually distributed in the preceding fiscal year. If the Company has already adopted the IFRS, net income means the net income after tax on the parent company only or individual financial report for the most recent fiscal year.
- Note 3: The applicable scope of "managerial officers" is defined under the 27 March 2003 FSC Order No. Tai-Cai-Zheng-III-0920001301 as persons in the following positions:

(1) General manager(s) and equivalent level positions

- (2) Assistant general manager(s) and equivalent level positions
- (3) Deputy assistant general manager(s) and equivalent level positions

- (4) Chief officer of the finance division
- (5) Chief officer of the accounting division
- (6) Other persons who have the power to manage affairs and sign for the Company
- Note 4: If any director, general manager, or assistant general manager receives profit-sharing compensation (including stocks or cash), complete this table in addition to Table 1-2.
- Note 5: Dismissed from insiders on Feb 28, 2023.
 - (3) Separately compare and describe total remuneration, as a percentage of net income stated in the parent company only financial reports, as paid by the Company and by each other company included in the consolidated financial statements during the past 2 fiscal years to Directors, president and vice presidents, and analyze and describe remuneration policies, standards, and packages, the procedure for determining remuneration, and its linkage to operating performance and future risk exposure:
 - A. Total remuneration paid by the Company and by each other company included in the consolidated financial statements during the past 2 fiscal years to Directors, president and vice presidents of the Company, and the ratio of net income stated in the parent company only financial reports.

				Unit: N15 Thousand	
Year	Total Remuneration Paid to Directors, President and Vice Presidents of the Company		Ratio of Total Remuneration Paid to the Company's Directors, President and Vice Presidents to the Net Income of Parent Company Only Financial Reports (%)		
	The Company	All Consolidated Entities	The Company	All Consolidated Entities	
2022	69,991	69,991	11.63%	11.63%	
2021	51,892	51,892	13.27%	13.27%	

The total remuneration paid by the Company and by each other company in the consolidated reports to the Directors, president and vice presidents of the Company in 2022 and 2021 accounted for 11.63% and 13.27% of the net income of parent company only financial report, respectively. The increase in the total remuneration paid in 2022 and the decrease in the proportion of net income in the parent company only financial reports is mainly due to the increase in net income in 2022.

B. The policies, standards, and portfolios for the payment of remuneration, the procedures for determining remuneration, and the correlation with operating performance and future risk exposure:

The Company's remuneration policy for Directors is mainly handled in accordance with the "Operating Procedures for Performance Evaluation of Board of Directors" and the "Measures for the Distribution of Directors' Remuneration". According to the Article 27 of the Company's Articles of Incorporation: This Company shall set aside 1%-20% as employees' remuneration and the percentage lower than 2% as Directors' remuneration if the Company has the profit (means the pre-tax income before deduction of the employees' and Directors' remuneration) in the current year. However, the Company's accumulated deficit shall have been covered, if any (including the adjustment of unappropriated retained earnings). The remuneration of Directors can only be paid in cash.

The ratio and amount of Directors' remuneration and employee's remuneration are proposed by the Remuneration Committee based on the Company's operating performance, business risks, development trends and reference to the industry standard, and it is implemented by a resolution of more than two-thirds of the Directors present at the Board of Directors and approved by more than half of the Directors present. The distribution of Directors and Independent Directors' remuneration is first based on the Directors' attendance at the Shareholders' Meeting, the degree of participation in the Company's operations, and the evaluation of the value of their contribution. The distribution of reasonable remuneration is given priority, and the weighted calculation is secondly based on the positions held and the number of functional committee members. Additional travel expenses will be paid according to the attendance of Directors. All in all, Directors' remuneration is evaluated according to the performance of the responsibilities, risks, and time invested, and the rationality of the remuneration has been evaluated by the Nomination Committee, reviewed by the Remuneration System at any time according to the actual operating conditions and relevant laws and regulations, in order to implement corporate governance, and hope to make the distribution of remuneration for Directors transparent, rational and institutionalized.

The remuneration of the president, vice presidents, and managerial officers are based on the Company's compensation and benefits management process and in consideration of the average salary of the same position in the industry, the scope of responsibilities of the role in the Company, and the achievement of the personal Objective and Key Results (OKR) set by the Company. Reasonable remuneration shall be distributed in consideration of not only the Company operating performance, potential risks and development trends, but also the personal goal achievements (ex. the achievement of the Company's revenue, operating income, income before tax, and OKR) and contribution to the Company's operating results. Evaluation of the performance and reasonableness of the remuneration shall be assessed by the Nomination Committee, reviewed by the Remuneration Committee, and resolved by the Board of Directors and may be adjusted in a timely manner according to the operations and the related laws and regulations, so as to achieve the Company's sustainable development and risk management.

- 4. Implementation of Corporate Governance
 - (1) Operations of the Board of Directors
 A total of 5 (A) meetings of the Board of Directors were held in 2022. The attendance by the Directors was as follows:

the Directors was as follows.						
Title	Name	No. of Attendance in Person (B)	No. of Attendance by Proxy	In-Person Attendance Rate (%) 【B/A】	Remarks	
Chairman	Yang, Yu-Te	5	0	100	None	
Director	Advantech Co., Ltd. Representative: Liu, Wei-Ting	5	0	100	None	
Director	Tsai, Shih-Yang	5	0	100	None	
Director	Huang, Jui-Nan	5	0	100	None	
Independent Director	Lin, Yih-Jong	5	0	100	None	
Independent Director	Chang, Jen-Chih	5	0	100	None	
Independent Director	Yu, Chwo-Ming	5	0	100	None	

Other information required to be disclosed:

- I. If any of the following circumstances exists, specify the board meeting date, meeting session number, content of the motion(s), the opinions of all the independent directors, and the measures taken by the Company based on the opinions of the independent directors:
 - (I) Any matter under Article 14-3 of the Securities and Exchange Act:
 - The Company has established the Audit Committee. As such, the circumstances listed under Article 14-3 of Securities Exchange Act regulation do not apply.
 - (II) In addition to the matters referred to above, any dissenting or qualified opinion of an independent directory that is on record or stated in writing with respect to any board resolution.: None.
- II. The status of implementation of recusals of directors with respect to any motions with which they may have a conflict of interest: specify the director's name, the content of the motion, the cause for recusal, and whether and how the director voted:
 - (I) Board of Directors on Feb 25, 2022:
 - 1. The Company's managerial officers received operating bonus in the second half of 2021.

Voting situation: Due to the self-interest of Chairman and Chief Strategy Officer Yang, Yu-Te, and Director and president Huang, Jui-Nan, the Chairman and the president recused the meeting before the case proceeded. The resolution was passed by the acting Chairman Lin, Yih-Jong, the independent director after consultation with all the Directors attending the meeting without objection.

- III. For a TWSE or TPEx listed company, disclose information including the evaluation cycle and period(s) of the Board of Directors' self-evaluations (or peer evaluations) and the evaluation method and content. Additionally, complete the table of Implementation of Evaluations of the Board of Directors.
- IV. Give an evaluation of the targets that were adopted for strengthening of the functions of the board during the current and immediately preceding fiscal years (e.g., establishing an audit committee, increasing information transparency, etc.) and the measures taken toward achievement thereof:
 - (I) In order to improve Corporate Governance and strengthen relevant functions of the Board of Directors, the Company has elected three Independent Directors in accordance with the Articles of Incorporation and Article 14-2 of the Securities and Exchange Act and established a Remuneration Committee since August 2011 to assist the Board of Directors in implementing relevant compensation management. Since its establishment on June 3, 2015, the Audit Committee has, in accordance with Article 14-5 of the Securities Exchange Act conducted audits of the relevant operations and the scope of responsibilities of the supervisor. Since October 26, 2016; the Company has established a Nominating Committee to improve the functionality of the Board of Directors and strengthen the management mechanism.
 - (II) Since the establishment of the Remuneration Committee in 2011, it has been operating smoothly.

Since the establishment of Audit Committee in 2015 and according to Article 14-5 of the Securities and Exchange Act, the Audit Committee conducted audits of the relevant operations and the scope of responsibilities of the Supervisor, it has been operating smoothly.

Since the establishment of the Nominating Committee in 2016. it has been operating smoothly.

The Company adheres to the principle of information transparency and publishes important resolutions on the Market Observation Post System and the Company website after the meeting of the Board of Directors to protect the rights of shareholders.

(III) The Company established the "Sustainable Development Committee" with the approval of the Board of Directors on February 25, 2021, and set up working groups such as

environmental sustainability, corporate social responsibility (CSR), corporate governance, integrity management, and risk management to be responsible for promoting Continue to operate various businesses. The "Sustainable Development Committee" is chaired by the general manager, each working group leader is appointed by the president, and the human resource unit is the executive unit, responsible for the proposal of sustainable development policies, systems or related management guidelines and specific promotion plans and execution.

- (IV) In order to improve the performance of the Board of Directors, the Company appointed the Taiwan Corporate Governance Association to conduct an external performance appraisal of the Board of Directors. Association members and commissioners jointly conduct assessments through open questionnaires, written reviews and video conferences in eight aspects, including board composition, guidance, authorization, supervision, communication, internal control and risk management, board self-discipline, board meetings, and support systems. The association issued a performance evaluation report on June 15, 2021, and the Company disclose the implementation situation and evaluation results on the Company's website and annual report.
- Note 1: For a director that is a juristic person (corporate entity), disclose the name of the corporate shareholder and the name of its representative.
- Note 2: a. If any director or supervisor left office before the end of the fiscal year, specify the date that they left office in the Remarks column. Their in-person attendance rate (%) should be calculated based on the number of board meetings held and the number they attended in person during the period they were in office.
 - b. If any by-election for directors or supervisors was held before the end of the fiscal year, the names of the new and old directors and supervisors should be filled in the table, with a note stating whether the director or supervisor left office, was newly serving, or was serving consecutive terms, and the date of the by-election. The in-person attendance rate (%) should be calculated based on the number of board meetings held and the number attended in person during the period of each such person's actual time in office.

Note 3: Implementation of the Board of Directors Evaluation						
Evaluation Cycle	Evaluation Period	Scope of Evaluation	Method of Evaluation	Evaluation Content		
Performed Once a year	2022/01/01 ~ 2022/12/31	Performance evaluation of the Board of Directors	Evaluated by the convener of the Nomination Committee	 Degree of participation in company operations Improve the quality of Board decisions Board composition and structure Selection of Directors and continuing education Internal control 		
Performed Once a year	2022/01/01	Performance evaluation of the individual Directors	Self-evaluation by the Board of Directors members	 Master the Company's goals and tasks Director's responsibilities Degree of participation in company operations Internal relationship management and communication Professional and continuous education of Directors Internal control 		
Performed Once a year	2022/01/01	Performance evaluation of functional committees	Evaluated by the convener of the Nomination Committee	 Degree of participation in company operations Functional committee responsibilities Improve the quality of functional committee decision-making Composition of functional committees and selection of members Internal control 		

Note 3: Implementation of the Board of Directors Evaluation

(2) Operation of the Audit Committee

Title	Name	Professional Qualifications and Experience	Principal Work Experience and Academic Qualifications
Independent Director	Chang, Jen-Chih	Master of Accounting, National Chengchi University. Passed the national examination and obtained the accountant certificate. Certified Public Accountant of Hot Tai Accounting Firm. Possesses the work experience required for business finance, accounting and corporate business and being good at leadership, accounting and financial analysis, crisis management and have industry knowledge and international market outlook.	Certified Public Accountant of Hot Tai Accounting Firm Department Head, Department of Accounting & Statistics, Chungyu College of Business Management Department Head, National Taipei College of Business Master of Accounting, National Chengchi University Bachelor of Accounting, National Chung Hsing University
Independent Director	Lin, Yih-Jong	Possesses the work experience required for business and corporate business and being good at leadership, business judgment, business management, crisis management and have industry knowledge and international market outlook.	Chairman, Vossic Technology Co., Ltd. President/COO, Advantech Automation Group VP, Computer Systems Organization, HP Taiwan Managing Director, Tektronix China Bachelor of Electrical Engineering, National Cheng Kung University
Independent Director		Possesses the work experience required for business and corporate business, currently serving as Professor of Department of Industrial and Business Management, Chang Gung University, and previously serving as Professor of Department of Business Administration, National Chengchi University and Independent Director of the TWSE/TPEx listed companies. Being good at leadership, business judgment, business management, crisis management and have industry knowledge and international market outlook.	Professor of Department of Industrial and Business Management, Chang Gung University. Professor of Department of Business Administration, National Chengchi University Independent Director of Yuanta Futures Co., Ltd. Independent Director of Advantech Co., Ltd. Independent Director of Yuanta Commercial Bank Co., Ltd. Ph.D. of Business Administration of University of Michigan

Professional qualifications and experience of Audit Committee members

Directors	Directors was as follows.							
Title	Name	No. of Attendance In Person (B)	No. of Attendance by Proxy	In-Person Attendance Rate (%) 【B/A】	Remarks			
Independent Director (Convener)	Chang, Jen-Chih	4	0	100	None			
Independent Director	Lin, Yih-Jong	4	0	100	None			
Independent Director	Yu, Chwo-Ming	4	0	100	None			

A total of 4 (A) Audit Committee were held in 2022. The attendance of the Independent Directors was as follows:

Other information required to be disclosed:

I. If any of the following circumstances exists, specify the audit committee meeting date, meeting session number, content of the motion(s), the content of any dissenting or qualified opinion or significant recommendation of the independent directors, the outcomes of audit committee resolutions, and the measures taken by the Company based on the opinions of the Audit Committee:

(I) Any matter under Article 14-5 of the Securities and Exchange Act.

(I) Ally Illa	aller under Article 14-5 of the Securities and Exchange		
Audit Committee	Subjects & Follow Up	Article 14-5 of the Securities and Exchange Act	Not Approved by the Audit Committee but was Approved by a two-thirds or Greater Majority Resolution of the Board of Directors
The 5 th time of	1.2021 Business Report and Financial Statements		
the 3^{rd} term Feb 25, 2022	(including Parent Company Only and Consolidated Financial Statements) of the Company.	V	
	2. The Company's 2021 earnings distribution.	V	
	3. Design and implementation effectiveness of 2021 internal control systems and statement of internal control system.	V	
	4. Revise Internal Control System and Internal Audit Implementation Rules of the Company.	V	
	5. The Company's 2022 annual operating plan.	V	
	6. Revise Operating Procedures for Acquisition and Disposal of Assets of the Company.	V	
	7. The Company intends to renew the contract with Citibank (Taiwan) to apply for an unsecured comprehensive credit line of USD 12.8 million and an overseas remittance and derivative financial product trading line of USD 200,000.	V	
	8. The Company intends to provide an endorsement guarantee for AXUS to apply for a comprehensive credit line of US\$2 million to Citibank (Taiwan).	V	
	9. The Company's Xizhi new factory decoration.	V	
	Contents of Independent Directors' objections, reser All Independent Directors have no objection or reser Audit Committee resolution result:		najor suggestions:
	Approved by the Chairman's consultation with all co		
	The Company's follow-up action of the Audit Con Chairman's consultation with all the Directors presen		

Audit		Article 14-5 of the Securities	Not Approved by the Audit Committee but was Approved by a two-thirds
Committee	Subjects & Follow Up	and Exchange Act	or Greater Majority Resolution of the Board of Directors
The 6 th time of the 3 rd term	1. The Company's consolidated financial statements for the first quarter of 2022.	V	
Apr 28, 2022	2. The Company intends to renew the contract with	V	
	Taishin Bank to apply for TWD loan and derivative financial product transaction quota.	v	
	Contents of Independent Directors' objections, reser	vations or r	naior suggestions.
	All Independent Directors have no objection or reser		nujor suggestions.
	Audit Committee resolution result:		
	Approved by the Chairman's consultation with all co	ommittee m	embers present.
	The Company's follow-up action of the Audit Con		
	Chairman's consultation with all the Directors present		
The 7 th time of	1. The Company's consolidated financial statements	V	
the 3 rd term	for the second quarter of 2022.	v	
Jul 28, 2022	2. Adjustment of head of internal auditor.	V	
	3. The Company cancels the endorsement guarantee for AXGM.	V	
	4. Adjustment of audit fees of PwC Taiwan in 2022 and 2023.	V	
	Contents of Independent Directors' objections, reserv		najor suggestions:
	All Independent Directors have no objection or reser	vation.	
	Audit Committee resolution result:		
	Approved by the Chairman's consultation with all co		
	The Company's follow-up action of the Audit Cor		
The 8 th time of	Chairman's consultation with all the Directors presen 1. The Company's consolidated financial statements		g independent Directors).
the 3^{rd} term	for the third quarter of 2022.	V	
Oct 27, 2022	2. The Company's 2023 audit plan.	V	
	3. The Company intends to apply to E.SUN Bank for		
	an unsecured comprehensive and medium-term		
	credit line of TWD250 million and a derivative	V	
	financial product exposure limit of USD500,000.		
	4. The Company intends to renew the contract with		
	Hua Nan Bank to apply for TWD 150 million and	v	
	derivative financial product trading quota of USD	v	
	400,000.		
	Contents of Independent Directors' objections, reser	vations or 1	najor suggestions:
	All Independent Directors have no objection or reserved	rvation.	
	Audit Committee resolution result:		
	Approved by the Chairman's consultation with all co		
	The Company's follow-up action of the Audit Con		
	Chairman's consultation with all the Directors present		
	ition to the matters referred to above, any matter		
	ittee but were approved by a two-thirds or greater	majority r	esolution of the Board of
	ors: None.		
	tion of recusals of Independent Directors with respect		
	flict of interest: specify the Independent Director's in cusal and whether and how the Independent Director		
cause for re-	cusal, and whether and how the Independent Director	voleu: INOI	ne. Each Audit Committee

member has fully expressed their opinion at the meeting. III. Communication between the Independent Directors and the head of internal auditor and the CPAs that serve as external auditor (including any significant matters communicated about with respect to the

state of the Company's finances and business and the method(s) and outcomes of the communication.):

- (I) The Company has established the Audit Committee with three Independent Directors since June 3, 2015.
- (II) The accountants explain to Independent Directors on the Audit Committee every six months about the result of review or audit the Company's financial report, adjusted or reclassified entries and IFRSs revision compliance, and the impact of recent changes in fiscal and taxation comprehensive strategies such as securities management laws, tax laws and labor laws on the Company. In case of major anomalies, a meeting may be called at any time. Accountants communicate with Independent Directors every year and reach consensus on important key audit matters of the Company.
- (III) The Company's head of internal auditor sent the confirmed audit report of the previous month to the Independent Directors' email address before the end of each month and obtain the Independent Directors' receipt letters. In addition to the audit report and tracking improvement report being delivered to Independent Directors for inspection before the end of the next month after the audit project is completed, the head of internal auditor attend the Audit Committee at least once a quarter to explain to the Independent Directors the findings and improvement of the previous quarter's auditing and report the results of the meeting to the Board of Directors. The head of internal auditor is subject to amendments to the "Internal Control System" and "Implementation Rules for Internal Audit", and the relevant content shall be submitted to the Audit Committee for discussion and approval before being submitted to the Board for approval.
- (IV) Independent Directors communicate directly with head of internal auditor and CPAs with email, telephone or meeting as required, and the communication between the Independent Directors, the Company's head of internal auditor and CPAs have been functioning well.
- (V) The communication between the Company's Independent Directors, head of internal auditor, and CPAs (methods, events, and results of communication on the Company's financial reports and financial business status) has been disclosed in the Corporate Governance/Audit Committee page of the Company's website.
- (VI) Summary of communication between the Independent Directors, head of internal auditor and the CPAs.

Participant	Date	Attendees	Significant Matters of Communication	Outcome of the Communication
	Feb 25, 2022 Audit Committee	Independent Directors: Chang, Jen-Chih, Lin, Yih-Jong, Yu, Chwo-Ming Internal Auditor: Wen Lan CPA Feng, Ming-Chuan, Assistant Vice President Ivy Kuo, Manager Raby Cheng	2021 Q4 audit report	The defect part has
Head of Internal Auditor	Apr 28, 2022 Audit Committee	Independent Directors: Chang, Jen-Chih, Lin, Yih-Jong, Yu, Chwo-Ming Internal Auditor: Wen Lan	2022 Q1 audit report	The defect part has been improved immediately. Report to the Board of Directors after resolution passed
	Jul 28, 2022 Audit Committee	Independent Directors: Chang, Jen-Chih, Lin, Yih-Jong, Yu, Chwo-Ming Internal Auditor: Wen Lan PwC Taiwan: CPA Feng, Ming-Chuan, Manager Raby Cheng	2022 Q2 audit report	The defect part has been improved immediately. Report to the Board of Directors after resolution passed

Participant	Date	Attendees	Significant Matters of Communication	Outcome of the Communication
	Oct 27, 2022 Audit Committee	Independent Directors: Chang, Jen-Chih, Lin, Yih-Jong, Yu, Chwo-Ming Internal Auditor: Alex Mou	2022 Q3 audit report 2023 annual audit plan	The defect part has been improved immediately. Report to the Board of Directors after resolution passed
Head of Internal Auditor	Feb 18, 2022 Mar 8, 2022 Apr 8, 2022 Apr 29, 2022 May 31, 2022 July 29, 2022 Sep 2, 2022 Sep 2, 2022 Sep 29, 2022 Oct 31, 2022 Nov 30, 2022 Dec 27, 2022 Internal audit reports	Send the confirmed internal audit report of the previous month to the mailbox of each Independent Director before the end of each month	Jan 2022 Monthly audit and tracking report. Feb 2022 Monthly audit and tracking report. Mar 2022 Monthly audit and tracking report. Apr 2022 Monthly audit and tracking report. May 2022 Monthly audit and tracking report. Jun 2022 Monthly audit and tracking report. Jul 2022 Monthly audit and tracking report. Aug 2022 Monthly audit and tracking report. Sep 2022 Monthly audit and tracking report. Sep 2022 Monthly audit and tracking report. Oct 2022 Monthly audit and tracking report. Nov 2022 Monthly audit and tracking report. Nov 2022 Monthly audit and tracking report. Dec 2022 Monthly audit and tracking report. Dec 2022 Monthly audit and tracking report.	According to the 2022 annual audit plan passed on Oct 28, 2021, various circular audits will be carried out monthly, and the audit results and follow-up reports will be sent to each Independent Directors before the end of each month and obtained all Independent Director's Receipt letter.
Certified	Feb 25, 2022 Audit Committee	Independent Directors: Chang, Jen-Chih, Lin, Yih-Jong, Yu, Chwo-Ming Internal Auditor: Wen Lan PwC Taiwan: Assistant Vice President Ivy Kuo, Manager Raby Cheng	 Explain and communicate the results of the audit for 2021 parent company only and consolidated financial reports. The latest comprehensive financial and taxation strategy 	The accountant explained the results of the financial report and discussed with three Independent Directors. Report to the Board of Directors after resolution passed
Public Accountant	July 28, 2022 Audit Committee	Independent Directors: Chang, Jen-Chih, Lin, Yih-Jong, Yu, Chwo-Ming Internal Auditor: Wen Lan PwC Taiwan: CPA Feng, Ming-Chuan, Manager Raby Cheng	 Explain and communicate the review results of 2022 Q2 consolidated financial statements and the review plan for 2022. The latest comprehensive financial and taxation strategy report: Explain the recent update of laws and regulations on accounting, auditing, securities, taxation, stock affairs and labor, and its impact assessment on the Company and corresponding countermeasures. CPA explained the questions raised by the Audit Committee. 	The accountant explained the results of the financial report and discussed with three Independent Directors. Report to the Board of Directors after resolution passed

- IV. Major tasks and matters of authority of the Audit Committee for the year:
 - (I) Discuss the annual operation plan and internal audit plan.
 - (II) Amendments to the internal control systems and assessment of the effectiveness of the internal control systems.
 - (III) Amendments to the procedures for "Operating Procedures for Acquisition and Disposal of Assets" and "Operating Procedures for Loaning of Funds and Making of Endorsement/Guarantee".
 - (IV) Matters in which a director is an interested party.
 - (V) Asset transactions or derivatives trading of a material nature.
 - (VI) Loans of funds, endorsements, or provision of guarantees of a material nature.
 - (VII) The offering, issuance, or private placement of equity-type securities.
 - (VIII) The hiring or dismissal of a certified public accountant, or their compensation and evaluating of the independence of accountants.
 - (IX) The appointment or discharge of the head of financial, accounting, or internal auditor.
 - (X) Discuss the quarterly and annual financial reports which shall be signed or stamped with the seal of the Chairman, manager, and head of accounting officer.
 - (XI) Discuss the business report and earnings distribution.
 - (XII) Regularly communicate with the head of internal auditor on a quarterly basis and with CPA on a semi-annual basis individually on the audit situation of the previous quarter and the audit/review plan and execution results of the financial statement.
 - (XIII) Other material matters as may be required by the Company or by the competent authority.
- V. Review of financial reports

The Board of Directors has created the Company's 2022 annual business report, financial statements, and earnings distribution proposals. The financial statements have been audited by PwC CPAs Feng, Ming-Chuan and Wu, Han-Chi and issued an unqualified audited report. The above-mentioned business report, financial statements and surplus distribution proposal have been discussed by the Audit Committee and it is considered that there is no disagreement.

VI. Evaluate the effectiveness of the internal control systems.

Based on the judgment of the effectiveness of the internal control systems as stipulated in the "Guidelines for the Establishment of Internal Control System by Public Issuance Companies", the Company judges that the design and implementation of the internal control system is effective, and it can reasonably ensure the achievement of the objectives of the internal control systems. The Audit Committee believes that the Company's risk management and internal control systems are effective and that the Company has adopted the necessary controls to monitor and correct violations.

VII. Appointment of CPAs

According to the "Corporate Governance Best Practice Principles for TWSE/TPEx Listed Companies" and Article 29 of the "Corporate Governance Best Practice Principles" of the Company, the Company shall assess the independence and competence of the appointed accountant on a regular basis (once per year/first appointment). Internal self-evaluation of the independence and eligibility of the accredited accountants, Feng Ming-Chuan and Hsu Shien-Chong, and the independence statement of the accountant, did not find that the Company's accountants may affect the independence. The 8th time Audit Committee of the 3rd term on July 28, 2022, reviewed and approved the independence of Feng, Ming-Chuan and Wu, Han-Chi, both of them meet the independent evaluation criteria, and are fully qualified as financial and tax visa accountants of the Company.

On February 23, 2023, the appointed CPA firms of PricewaterCoopers, Taiwan submitted the 2021 audit quality indicators (AQIs) reports to the 9th time Audit Committee of the 3rd term. The five aspects of AQIs, including professionalism and quality Control, independence, supervision and innovation capabilities are all superior to the average level of the industry. The Audit Quality Indicators (AQIs) report provides a set of quantitative indicators to measure audit quality, which can assist the Company and the Audit Committee to evaluate the accounting firms and audit teams in improving audit quality capabilities and commitments, with a view to strengthening corporate governance and promoting sustainable business operations.

Note2: If any by-election for independent directors was held before the end of the fiscal year, the names of the new and old independent directors should be filled in the table, with a note stating whether the independent director

Note1: If any independent director left office before the end of the fiscal year, specify the date that they left office in the Remarks column. Their in-person attendance rate (%) should be calculated based on the number of audit committee meetings held and the number they attended in person during the period they were in office.

left office, was newly serving, or was serving consecutive terms, and the date of the by-election. The in-person attendance rate (%) should be calculated based on the number of board meetings held and the number attended in person during the period of each such person's actual time in office.

(3) Corporate Governance Implementation Status and Deviations from the "Corporate Governance Best-Practice Principles for TWSE/TPEx Listed Companies" and the Reasons:

Reasons:				
			Implementation Status	Deviations from the
			(Note 1)	"Corporate
Evaluation Item	Yes	No	Summary Description	Governance Best-Practice Principles for TWSE/TPEx Listed Companies" and the Reasons
1. Has the Company established and disclosed its Corporate Governance Best-Practice Principles based on the "Corporate Governance Best-Practice Principles for TWSE/TPEx Listed Companies"?	V		The Company has established the "Corporate Governance Best Practice Principles" and posted it on the Company's website and the Market Observation Post System.	None
 2. Shareholding Structure and Shareholders' Rights (1) Does the Company have Internal Operation Procedures for handling shareholders' suggestions, concerns, disputes and litigation matters. If yes, have these procedures been implemented accordingly? 	v		We have established the "Rules of Procedure for informing of Illegal, Unethical or Unseemly Conduct", and the spokesman is the corresponding window for handling shareholders' suggestions, doubts, disputes, and litigation matters, and will be implemented in accordance with the procedures.	
(2) Does the Company know the identity of its major shareholders and the parties with ultimate control of the major shareholders?	V		The Company's stock affairs have been entrusted by a professional stock agency. Shareholders holding more than 10% of the shares and insiders report their shareholding changes to the Company on a monthly basis. A list of shareholders with a shareholding ratio of more than 5% will be obtained quarterly, and the latest list of major shareholders will be disclosed in the quarterly financial statements and the Company's website.	None
(3) Has the Company built and implemented a risk management system and a firewall between the	V		The financial operations of the Company and its related companies are independent of one another with clear lineation of management rights and responsibilities. The Company has	

			Implementation Status	Deviations
			(Note 1)	from the
Evaluation Item	Yes	No	Summary Description	"Corporate Governance Best-Practice Principles for TWSE/TPEx Listed Companies" and the Reasons
Company and its affiliates?			established the "Rules Governing Financial and Business Matters Between this Corporation and its Related Parties", and corporate transactions are always executed in accordance with internal control, internal audit, and other relevant regulations, for effective risk management.	
 (4) Has the Company established internal rules prohibiting insider trading of securities based on undisclosed information? 	V		The Company has established the "Axiomtek Co., Ltd. Operating Procedures and Conduct Principles for Ethical Corporate Management", clearly prohibiting insider trading; the "Operating Procedures for Handling Material Inside Information" and other internal control procedures like "CB-103 Preventing Insider Trading" etc. to protect the shareholders and the rights and interests of the Company. At least once a year, the Company conducts educational announcements on "Operating Procedures for Handling Material Inside Information" and related regulations for Directors, managerial officers, and employees. This year, the current Directors, managerial officers, and employees were educated on November 28, 2022. The course content includes the confidential operation of major information, as well as the reasons for the formation of internal transactions, the identification process and transaction examples. The relevant information had been placed in the internal employee announcement system, which employees can refer to at any time. The Company's "Corporate Governance best practice principles" stipulates that insiders should take stock trading control measures from the date when they know the Company's financial report or related performance content, including (but not limited to) Directors are not allowed 30 days before the announcement of the annual financial report, and every During the closed	

			Implementation Status	Deviations
			(Note 1)	from the "Corporate
Evaluation Item	Yes	No	Summary Description	Governance Best-Practice Principles for TWSE/TPEx Listed Companies" and the Reasons
			period of 15 days before the quarterly financial report announcement, its stocks were traded. For the above-mentioned work, since the revision of the measures in 2022, the company will conduct publicity to a total of 45 insiders every quarter.	
 3. Composition and Responsibilities of the Board of Directors Have a diversity policy and specific management objectives been adopted for the board and have they been fully implemented? 	V		The Board passed a resolution to establish the "Corporate Governance Best Practice Principles". Chapter 3 "Enhancing the Function of Board of Directors" highlights a diversified approach. The nomination and re-election of the members of the Board is in accordance with the Company's Articles of Incorporation, applying the method of nominating candidates. We adhere to the "Methods for Election of Directors" and the "Corporate Governance Best Practice Principles" to ensure the diversity and independence of the elected Directors. Please refer to "Diversification and independence of Board of Directors" (page 16~20) in the annual report.	None
 (2) Has the Company voluntarily established other functional committees in addition to the Remuneration Committee and the Audit Committee? (3) Has the Company 	V		The Company has established the Remuneration Committee since August 29, 2011; the Audit Committee since June 3, 2015; the Nominating Committee since October 26, 2016. The Company established the Sustainable Development Committee in February 2021, responsible for promoting the sustainable operation of various businesses including environmental sustainability, corporate social responsibility, corporate governance, integrity management and risk management, popularizing the concept of sustainable operation, achieving full participation, and implementing the results. The Company has established the "Operating	
established rules and methodology for			Procedures for Performance Evaluation of Board of Directors" which stipulates that the	

			Implementation Status	Deviations
			(Note 1)	from the
Evaluation Item	Yes	No	Summary Description	"Corporate Governance Best-Practice Principles for TWSE/TPEx Listed Companies" and the Reasons
evaluating the performance of its Board of Directors, implemented the performance evaluations on an annual basis, and submitted the results of performance evaluations to the board of directors and used them as reference in determining salary/compensation for individual directors and their nomination and additional office terms?			implementation of the performance evaluation of the Board of Directors should be conducted once every three years by an external professional independent organization or a team of external experts and scholars, and the results of the internal and external performance evaluation of the Board of Directors shall be completed before the end of the first quarter of the next year. The executive unit collects relevant information on Board activities, distributes it to the Directors and the convener of the Nomination Committee, and scores the major evaluation items and the actual operation of the Board of Directors. After the deliberating unit collects the data in a unified manner, the consolidated Board performance evaluation results (Note 2) are sent to the Nomination Committee for review and submitted to the Board of Directors. The performance evaluation results of the Board of Directors, individual Directors, Audit Committee, Remuneration Committee and Nomination Committee of the Company in 2022 have been completed by the Directors and Independent Directors respectively and reviewed by the Nomination Committee. The results of performance evaluation will be used as the basis for the Remuneration Committee to review Directors' remuneration and submitted a report to the Board of Directors on February 23, 2023.	
(4) Does the Company regularly evaluate its external auditors' independence?	V		The Company regularly (at least once a year) evaluates the independence and competence of the certified public accountant every year. The Company has obtained a declaration of independence issued by the CPA in year 2022. The CFO of the Company assessed the independence and competence of Feng, Ming-Chuan and Wu, Han-Chi, CPA of PwC, both of which are in compliance with the assessment criteria (Note 3). No circumstance that may affect the	

			Level and a time of the second	Deviations
			Implementation Status	from the
			(Note 1)	"Corporate Governance
				Best-Practice
Evaluation Item				Principles for TWSE/TPEx
	Yes	No	Summary Description	Listed
				Companies" and the
				Reasons
			independence of the Company's CPA has	
			been found. The Company has also	
			submitted the results of the independence	
			assessment to the Board of Directors on July	
			28, 2022 for review and approval.	
			On February 23, 2023, the appointed CPA	
			firms of PricewaterCoopers, Taiwan	
			submitted the 2021 audit quality indicators	
			(AQIs) reports to the 9 th time Audit	
			Committee of the 3^{rd} term. The five aspects	
			of AQIs, including professionalism and quality Control, independence, supervision	
			and innovation capabilities are all superior to	
			the average level of the industry. The Audit	
			Quality Indicators (AQIs) report provides a	
			set of quantitative indicators to measure audit	
			quality, which can assist the Company and	
			the Audit Committee to evaluate the	
			accounting firms and audit teams in	
			improving audit quality capabilities and	
			commitments, with a view to strengthening	
			corporate governance and promoting	
			sustainable business operations.	
4. Does the TWSE/TPEx	V		The Board of Directors has appointed the	
listed company have in			Chief Financial Officer Jane Hsu as the Chief	
place an adequate number			Corporate Governance officer on April 26,	
of qualified corporate			2018 to manage and supervise corporate	
governance officers and has			governance related affairs, so as to protect the	
it appointed a chief			rights and interests of shareholders and strengthen the functions of the Board of	
corporate governance officer with responsibility			strengthen the functions of the Board of Directors. Jane Hsu is a qualified accountant	
corporate governance			with more than 3 years' experience in	
practices (including but not			managing financial, stock affairs, or the	
limited to providing			corporate governance affairs for listed	None
information necessary for			company. The main responsibility of the	
directors and supervisors to			Chief Corporate Governance is to conduct the	
perform their duties, aiding			related matters of the Board of Directors and	
directors and supervisors in			Shareholders' Meetings, to prepare the Board	
complying with laws and			and Shareholders' Meetings minutes, to assist	
regulations, organizing			the Directors in taking office and continuing	
board meetings and annual			training, to provide the Directors with the	
general meetings of			necessary resources for the operation of the	
shareholders as required by			business, and other matters as prescribed by	
law, and compiling minutes			the Company's Articles of Incorporation or	

			Implementation Status	Deviations
			Implementation Status	from the
Evaluation Item	Yes	No	(Note 1) Summary Description	"Corporate Governance Best-Practice Principles for TWSE/TPEx Listed Companies" and the Reasons
of board meetings and annual general meetings)?			 agreement matter. Operation implementation conditions in 2022 are as below: 1. Assist Independent Directors and general Directors to perform their duties, provide necessary information and arrange Directors' continuing education: (1) The Board members are regularly notified of the revision of the Company's business areas and the latest laws and regulations related to corporate governance. (2) Review the relevant information confidentiality level and provide company information required by the Directors, maintain smooth communication between the Directors and business executives. (3) In accordance with the "Corporate Governance Best Practice Principles for TWSE/TPEx Listed Companies", assist in arranging relevant meetings when Independent Directors need to communicate with the internal audit supervisor or certified accountant individually about the Company's financial matters. (4) In consideration of industry-specific needs and the respective Director's background and experience, assist the Independent Directors and shareholders' meeting procedures and resolutions on compliance matters: (1) Report to the Board, Independent Directors, Audit Committee the state of corporate governance, confirming that the Board and Shareholders' Meetings are conducted in accordance with related regulations and the Company's corporate governance guidelines. 	

Evaluation Item			Implementation Status	from the
Evaluation Item			(Note 1)	from the "Corporate
Evaluation Item				Governance Best-Practice
	Yes	No	Summary Description	Principles for TWSE/TPEx Listed Companies" and the Reasons
5. Has the Company	V		 (2) Assist and remind the Directors of the rules that should be followed in business operations the business or when making a formal resolution and offer suggestions when the Board is about to make a resolution that contravenes the law. (3) After the meetings, check the content of the critical resolutions planned for publication, to ensure accuracy and compliance with regulation, protecting the investors' interests. 3. Notify Directors seven days before the agenda of the Board of Directors, convene the meeting and provide meeting materials. If any Director has a conflict of interest need to be avoided on the motions, it will be reminded in advance. The minutes of the Board of Directors should be completed within 20 days after the meeting. 4. In accordance with the law, register the meeting prior to the meeting date and, within the statutory time limit, create the necessary notifications, meeting handbook, minutes and register these during the amendment of the Charter or re-election of the Directors. The scope, system and other training matters of the Company's Chief Corporate Governance Officer is handled in accordance with the provisions of TWSE Listed and TPEx Listed Companies". 12 hours of training have been completed in 2022. For the training status, please refer to "Skills upgrade & training" about employee / employer relations in "V. Operation Highlights". 	
5. Has the Company established channels for communicating with its	v		The Company has an employee hotline and a complaint mailbox internally, and a spokesman system externally. The	None

	Implementation Status Deviations					
Evaluation Item			Implementation Status (Note 1)	from the "Corporate Governance Best-Practice Principles for TWSE/TPEx		
	Yes	NO	Summary Description	Listed Companies" and the Reasons		
but not limited to shareholders, employees, customers, suppliers, etc.) and created a stakeholders section on its company website? Does the Company appropriately respond to stakeholders' questions and concerns on important corporate social responsibility issues?			established an investor relations area to provide contact information for interested parties (including but not limited to investors, external customers, and suppliers, etc.), and establish a complete communication channel. The Company reports to the Board of Directors about the identity of the identified stakeholders, issues of concern, communication channels, response methods, and communication status once a year. The Company has reported the status of communication with stakeholders (Note 4) to the Board of Directors on Oct 27			
 6. Has the Company appointed a professional shareholder services agent to handle matters related to its shareholder meetings? 	V		(Note 4) to the Board of Directors on Oct 27, 2022. The Company has appointed Taishin Securities Co., Limited Stock Transfer Agency Department to deal with the Shareholders' Meeting affairs.	None		
 7. Information Disclosure (1) Has the Company established a corporate website to disclose information regarding its financials, business, and corporate governance status? 	V		The Company has set up Chinese and English websites to disclose financial business and corporate governance and other related information.			
(2) Does the Company use other information disclosure channels (e.g., maintaining an English-language website, designating staff to handle information collection and disclosure, appointing spokespersons, webcasting investors conference etc.)?	V		The Company has set up an English website and has a dedicated person responsible for the collection and disclosure of various company information. A spokesman has been set up and reported to the competent authority in accordance with regulations. The information for holding investor conferences has been placed on the Company's website.	None		

			Implementation Status	Deviations
	(Note 1)			from the "Corporate
Evaluation Item	Yes	No	Summary Description	Governance Best-Practice Principles for TWSE/TPEx Listed Companies" and the Reasons
 (3) Dose the Company publish and report its annual financial report within two months after the end of the fiscal year, and publish and report its financial reports for the first, second, and third quarters as well as its operating statements for each month before the specified deadlines? 	V		The Company has uploaded 2022 and 2021 consolidated and parent company only financial reports on February 24, 2023 and February 25, 2022, respectively. In addition, the Company also announced and reported the first, second and third quarter financial reports and monthly consolidated revenue before the specified deadline.	
8. Has the Company disclosed other information to facilitate a better understanding of its corporate governance practices (including but not limited to employee rights, employee wellness, investor relations, supplier relations, rights of stakeholders, directors' and supervisors' continuing education, the implementation of risk management policies and risk evaluation standards, the implementation of customer relations policies, and purchasing liability insurance for directors and supervisors)?			 (I) Employees rights and care: The Company always treats employees with integrity and provides benefits superior to Labor Standards Act to protect the rights of employees. In addition to providing various insurance benefits and pension funds in accordance with the law, additional group insurance and safety insurance for business trips are provided. The Company implements health check subsidies and medical consultations every year, adopts a flexible commuting system, provides commuting vehicles and subsidized parking space rentals, sets up gyms, yoga classrooms, subsidizes employee club activities and irregularly handles various arts and recreational activities. In addition, the Company hired nurses and special doctors to provide attend service, except for routine employee health care and guidance (new and current employees), maternal health protection (during pregnancy and within 1 year after delivery), and abnormal workloads, it also provides consultation services for colleagues on any physical and mental health or medical problems. In addition to protecting the rights of employees and fulfilling the responsibilities for 	None

	Implementation Status Deviations					
			(Note 1)	from the "Corporate		
Evaluation Item		No	Summary Description	Governance Best-Practice Principles for TWSE/TPEx Listed Companies" and the Reasons		
			 employee care through a complete welfare system, performance evaluations are implemented twice a year as the basis for promotion, salary adjustment, training development, and various rewards. The Company has established a good relationship of mutual trust and mutual dependence with its employees to ensure the safety of colleagues at work and life, and jointly achieve the Company's overall operating goals. (II) Investor relations: Full disclosure of information through the Market Observation Post System. The Company's Chinese and English website has established an investor relations area to provide information on various financial services, Shareholders' Meetings, dividends, stock prices, stock operations and corporate governance, and communicate with investors through Shareholders' Meetings and spokesman. (III) Supplier Relations: The Company has formulated the "Ethical Corporate Management Best Practice Principles", which requires that the content of the contract signed with its agents, suppliers, customers, or other business partners should include compliance with the integrity management policy, and when the counterparty of the transaction is involved in dishonest conduct, the terms of the contract may be terminated or rescinded at any time. The Company are all required to sign the "Axiomtek Integrity Commitment" in order to establish a pure and honest 			

	Implementation Status Deviations					
			(Note 1)	from the "Corporate		
Evaluation Item		No	Summary Description	Governance Best-Practice Principles for TWSE/TPEx Listed Companies" and the Reasons		
			 long-term trading relationship, and jointly pursue the sustainable growth of the performance. (IV) Stakeholders' Rights: The Company attaches importance to the balance of rights and obligations between stakeholders and has established the "Code of Conduct for Reporting Illegal and Unethical or Dishonest Behavior" to establish a reporting channel and corresponding window for shareholders and investors, external suppliers and customers, and internal colleagues. The Company's Chinese and English website has established an investor relations section to provide stakeholders' contact information. Stakeholders may communicate and consult with the Company to safeguard their legitimate rights. (V) Directors' continuous education: The Directors' continuing education of the Company complies with the minimum hours required by the "Directions for the Implementation of Continuing Education for Directors and Supervisors of TWSE Listed and TPEx Listed Companies", please refer to (Note 5). (VI) Implementation of risk management policies and risk measurement standards: Various internal guidelines are formulated in accordance with the law to conduct risk management and evaluation. Please refer to VII6, the analysis and evaluation of risk matters. (VII) Implementation of customer policies: The Company's Chinese and English website has established an investor relations section to provide stakeholders' contact with customers, communicates customer 			

[Implementation Status	Deviations
			(Note 1)	from the "Corporate
Evaluation Item		No	Summary Description	Governance Best-Practice Principles for TWSE/TPEx Listed Companies" and the Reasons
			 needs, and uses Salesforce cloud applications and platforms to effectively manage customer relationships and manage project progress, and organizes product launch conferences or solution seminars from time to time every year to increase the interaction between customers and the Company. In addition, the Company provides product introductions, solutions, technical support, and product services on the website platform to ensure product quality and customer needs and improve customer satisfaction. (VIII)The Company has purchased liability insurance for Directors. (IX) Relevant licenses of financial information personnel: Refer to (Note 6) (X) Succession planning and operation of Board members and important management: Succession planning and operation of Board members: The Board passed a resolution to establish the "Corporate Governance Best Practice Principles". Chapter 3 "Enhancing the Function of Board of Directors" highlights a diversified approach. The nomination and re-election of the members of the Board is in accordance with the Company's Articles of Incorporation, applying the method of nominating candidates. We adhere to the "Methods for Election of Directors" and the "Corporate Governance Best Practice Principles" to ensure the diversity and independence of the elected Directors. Diversity must be considered in the composition of the Board, taking into account the Company's operation and business model and development needs in addition to the basic values like 	

[Implementation Status Deviations						
			from the "Corporate				
Evaluation Item		No	(Note 1) Summary Description	Governance Best-Practice Principles for TWSE/TPEx Listed Companies" and the Reasons			
			gender, age, nationality and culture. The candidate's professional knowledge and capabilities, including professional background (e.g., legal, accounting, industrial, finance, sales, or technology), professional capability and industrial experience. A diversified Board of Directors with various opinions and insights will improve the quality of decision-making and benefit the Company's shareholders and other stakeholders. The Company pays attention to the diversified professional knowledge and skills of the Board of Directors. At least a Director has professional knowledge and skills in financial accounting, and a university professor has management knowledge. Each Director has professional background and experience in different industries and positions. The Company has established the Nominating Committee in October 2016, which is responsible for constructing and developing the organizational structure of the Board of Directors, committees, conducting performance evaluations of the Board of Directors, committees, Directors, and senior managerial officers, and evaluating the independence of Independent Directors. Considering the professional knowledge required by the Directors and senior managerial officers of the Company, regularly reviewing the number and conditions that should be met, searching for, and reviewing suitable candidates, and recommending a reference list, which is submitted to the Board of Directors. The Nomination Committee regularly evaluates the performance of managerial officers and internal audit supervisors every half year. The convener of the Nomination				

			Implementation Status	Deviations
			from the	
Evaluation Item		No	(Note 1) Summary Description	"Corporate Governance Best-Practice Principles for TWSE/TPEx Listed Companies" and the Reasons
			Committee completes the performance evaluation of the Board of Directors and various functional committees by the end of January each year and recommends to the Board of Directors whether replacement is necessary to ensure that Board members have appropriate professional knowledge, experience, and gender diversity. It also implements the corporate governance policy of "strengthening the functions of the Board of Directors" by reviewing the Director's education plan and formulating succession plans for Directors and senior managerial officers. In 2021, the Directors were fully re-elected, and Professor Yu, Chwo-Ming of National Chengchi University was newly elected as the Independent Director of the Company. The Company relies on the Director Yu's business management expertise and industry experience as Independent Directors. Succession planning and operation of important management: The Company plans for succession for important management. The Company plans for succession for important management. The Company plans for succession for important management. The Company plans for succession for important management focusing on the personality traits of integrity, enthusiasm and innovation, and excellent work ability and recognition of company values are also necessary. The Company follows the example of well-known Japanese entrepreneurs to develop the Amoeba profit center organization and cultivates talents with the vision of managerial officers. In 2021, AVP Chiven Fan and AVP Gary Tsao were promoted to VP, and with VP William Wu respectively serve as the operating head of the three major	

			Implementation Status	Deviations
			from the	
			(Note 1)	"Corporate Governance
				Best-Practice
Evaluation Item				Principles for
	Yes	No	Summary Description	TWSÉ/TPEx Listed
			i i i j i i i i i i i i i i i i i i i i	Companies"
				and the
				Reasons
			product business groups (BG) to	
			implement the succession plan and	
			experience inheritance, so that each of	
			the BG head of the Company can	
			manage the product or market with the	
			attitude of an operator, plan and adjust	
			the organization and operation direction	
			according to the industrial change. The	
			Company irregularly arranges for the	
			business executives to report to the	
			Directors on the results of operations	
			and future strategic planning every year.	
			Through the communication process	
			with the Directors, in addition to	
			providing insights and suggestions and	
			familiarity with the members of the	
			management team, the Directors can	
			also evaluate the performance of the	
			management executives and include	
			them in future succession planning.	
			The training content of the successors of	
			senior management includes core,	
			management, and professional	
			capabilities. Each year, human resources	
		units plan and supplement with project		
			programs for training and rewards to	
			maintain the competitiveness of	
			enterprises and develop successors.	
			The Company holds mid-year workshop	
			and year-end Kickoff meeting every	
			year, and executive managerial officers	
			need to report on the Company's overall	
			operating results and future development	
			plans. Through the preparation of the	
			activities, executive managerial officers	
			can learn to plan the Company's future	
			strategies and improve strategic	
			thinking, performance management,	
			talent management, organizational	
			change, and talent development.	
			Inheritance and other abilities with	
			leaders.	
			The Nominating Committee and Remuneration Committee of the	
	I		Nemuneration Commutee of the	

				Imr	lementation Status	Deviations from the			
			(Note 1)						
	Evaluation Item		(Note 1) Yes No Summary Description						
				perform remun officer mainta experi- manag planni it can of retenti retain The tra resour- horizo manag goal m the lea	any regularly reviews the mance evaluation and salary and eration of Directors, managerial rs and head of internal auditor to ain the professionalism and ence of Board members and senior gement. In addition, through the ng of rewards and financial tools, effectively implement the on of talents in enterprises and excellent talents. aining courses for human ces planning include vertical and ntal team management, emotional gement and relief, and time and hanagement. It actively cultivates dership and professional ation required by management	Reasons			
Go Go	overnance Evaluation 1	esul an S	ts re tock	eleased for Exchange,	already been made based on the most recent fiscal year by the and specify the priority enhancemaiting improvement.	he Corporate			
No.	Assessment	Crite	erior	1	Note				
4.5	Has the Sustainability Report prepared by the Company been verified by a third			orepared	The Company has planned to obtain third-party verification for the 2023 Sustainability Report to improve the reliability of information.				
4.18	4.18 Does the Company disclose information related to governance, strategies, risk management, indicators, and objectives for climate related risks and opportunities in accordance with the Task Force on Climate-Related Financial Disclosures (TCFD) framework? ote 1: Regardless of whether "Yes" or "No" i				The Company has planned to disc accordance with the Task Force of Climate-Related Financial Disclo (TCFD) framework.	n			

Note 1: Regardless of whether "Yes" or "No" is ticked regarding the implementation status, an explanation should still be provided in in the explanation column for each item.

Note 2: 2022 Board of Directors Performance Evaluation Report:

The Company has formulated the "Operational Procedures for the Performance Evaluation of the Board of Directors", which clearly stipulates that the implementation of the performance evaluation of the Board of Directors should be conducted by an external professional independent organization or a team of external experts and scholars at least once every three years. The internal and external

performance evaluation results of the Board of Directors should be completed before the end of the first quarter of the next year. The evaluation operation procedure is to first determine the subject, period, scope and method to be evaluated. The designated unit should collect relevant activity information of the Board of Directors, distribute and ask to fill in the relevant self-evaluation questionnaires such as the "Questionnaire of Self-Evaluation of Performance of the Board", "Questionnaire of Self-Evaluation of Performance of Board Members" and "Questionnaire of Self-Evaluation of Performance of the Functional Committee". Finally, after the designed unit collects all the questionnaires, according to the scoring criteria of the evaluation indicators, the evaluation result report is recorded, and the report is sent to the Board of Directors for review and improvement.

Internal performance evaluation:

The internal performance evaluation of the Board of Directors, Audit Committee, Remuneration Committee and Nomination Committee of the Company in 2022 has been reviewed by the Nomination Committee on February 23, 2023, and the overall operation is excellent. The results of the internal performance evaluation were reported to the Board of Directors on February 23, 2023, and were summarized as follows:

Evaluation Scope	Evaluation Method	Evaluation Orientation	Evaluation Item	Average Score	Comprehensive Comment
*	1. Degree of participation in company operations	12	4.83	The overall average score	
Overall Board	Board activities is collected by the	2. Improve the quality of Board decisions	12	4.83	is 4.76, and the evaluation result is
of Directors performance	Board of Directors	3. Board composition and structure	8	4.88	excellent. The evaluation results show that the overall operation of the
evaluation	and evaluated by the convener of the	4. Director selection and continuing education	7	4.14	Company's Board of Directors is sound and
	Nomination Committee	5. Internal control	7	5.00	conforms to the spirit of corporate governance.
		Total	46	4.76	corporate governance.
		 Mastery of company goals and tasks 	3	4.71	The average score of individual Directors is
		2. Awareness of Directors' duties	3	4.81	4.75, and the evaluation results are excellent. The
Individual		3. Degree of participation in the Company operations	8	4.66	evaluation results show that the Directors of the
Director performance evaluation	Self-assessment by each Board member	 Internal relationship management and communication 	3	4.76	Company actively participate in the Board of Directors, and the
		5. Director profession and continuing education	3	4.86	efficiency and effectiveness of the operation of various
		6. Internal control	3	4.81	evaluation indicators are
		Total	23	4.75	positively evaluated.
	Information about Audit Committee	1. Degree of participation in the Company operations	4	5.00	The average score of Audit Committee is 4.95
Audit	activities is	2. Responsibility recognition of Audit Committee	5	5.00	points, and the evaluation result is excellent. The
Committee performance		3. Improve the quality of Audit Committee decisions	7	5.00	evaluation results show that each Functional
evaluation and evalua the conven Nominatio	and evaluated by the convener of the	4. Audit Committee composition and member selection	3	4.67	Committee operates smoothly and effectively,
	Nomination	5. Internal control	3	5.00	which conforms with the spirit of corporate
	Committee	Total	22	4.95	governance.
Remuneration Committee	Information about Remuneration	1. Degree of participation in the Company operations	4	5.00	The average score of Remuneration Committee

Evaluation Scope	Evaluation Method	Evaluation Orientation	Evaluation Item	Average Score	Comprehensive Comment
performance evaluation	Committee activities is	2. Responsibility recognition of Remuneration Committee	5	5.00	is 4.95 points, and the evaluation result is
	collected by the deliberating units of Board of Directors and evaluated by the convener of the Nomination Committee	3. Improve the quality of Remuneration Committee decisions	7	5.00	excellent. The evaluation results show that each Functional Committee
		4. Remuneration Committee composition and member selection	3	4.67	operates smoothly and effectively, which conforms with the spirit of corporate governance.
		Total	19	4.95	
	Information about Nomination	1. Degree of participation in the Company operations	4	5.00	The average score of
	Committee activities is	2. Responsibility recognition of Nomination Committee	4	4.75	Nomination Committee is 4.84 points, and the evaluation result is
Nomination Committee performance avaluation Board of Directors	3. Improve the quality of Nomination Committee decisions	7	5.00	excellent. The evaluation results show that each Functional Committee	
	4. Nomination Committee composition and member selection	4	4.50	operates smoothly and effectively, which conforms with the spirit	
	Total	19	4.84	of corporate governance.	

External Performance Evaluation:

The Company appointed the Taiwan Corporate Governance Association (hereinafter referred to as the "Association") to conduct an external performance appraisal of the Board of Directors. The Association has no business relationship with the Company and is independent. The evaluation period is from May 1, 2020 to April 30, 2021, Association members and commissioners jointly conduct assessments through open questionnaires, written reviews and video conferences in eight aspects, including board composition, guidance, authorization, supervision, communication, internal control and risk management, board self-discipline, board meetings, and support systems. The association issued a performance evaluation report on June 15, 2021

Evaluating the performance of the Board performance can clarity the roles and responsibilities between the Board as a whole, individual Directors and functional committees and also understand at every developing stage of the Company if the Board of Directors concerned with important issues and invested in sufficient resources to the Company and used appropriate methods to deal with the issues of company's growth and sustainable operation. We submitted the performance evaluation report and suggesting items made by the Association to the Board of Directors on June 16, 2021. The general comment of the evaluation analysis report and suggesting items, and our expected improvements are summarized as follows:

Performance Evaluation of the Board of Directors

A. The general comment of the evaluation analysis report

- (A) The Company proactively to entrust an external professional and independent organization to conduct the performance evaluation of the Board of Directors in order to get suggestions from external objective viewpoint. It shows the positive intention of the Company to continuously strive to improve the effectiveness of the Board of Directors.
- (B) According to the operating needs, the Company autonomous set up the Nomination Committee that is stricter than laws and regulations. More than half of the members in the Nomination Committee are Independent Directors and Independent Director serve as the convener to actively supervise the performance evaluation and succession of the Board of Directors and managerial officers. The Company strives to promote the intentions of corporate governance.
- (C) The Company holds two Workshops & Kick off meeting every year to review domestic and foreign operating conditions and market conditions, and analyze and review topics such as vertical markets, regional development, and customer focus, so as to adjust the direction of

operation and truly grasp the Company's strategy and operation implementation., The interaction between the Directors and the management team is close. In addition to regular meetings, the Directors and the Company's management team usually communicate in real time by email, telephone, Line group, etc., to give full play to the function of the Board of Directors to guide and supervise.

(D) The Company follows the business model of the Amoeba profit center and encourages the managerial officers of the product business group to manage the products (markets) with the mentality of operators, and also trains international experience and experience through overseas assignments, and conducts successor training in a planned way. At the end of each year, the executives are arranged to report the operating results and future strategic plans to the Directors. The Directors also participate in the communication process of providing guidance and suggestions. In addition to being familiar with the members of the management team, the Directors can also evaluate the performance of the executives for inclusion in future succession. The consideration of candidates shows that the Board of Directors attaches great importance to and cares about the succession planning of senior executives.

Items	Suggesting Items	Expected Improvements
1	The Company attached great importance to the diversity of the Board. The Association suggested except for including the persons who meet the Company's operating development needs or have the industry market related experience, the conditions such as female $\$ persons with different background or with international market experience should be taken into account in the composition of future Board Directors.	The Company will take into account the conditions such as female \ persons with different background or with international market experience will be taken into account in the composition of future Board Directors.
2	The Company has set up reporting lines and mailboxes according to different types of stakeholders (such as shareholders and investors, suppliers and customers, and employees). However, the whistleblower mechanism firstly establishes a direct communication channel between whistleblowers and Independent Directors. It is recommended that the Company to set up a reporting mailbox that can be simultaneously received by Independent Directors (or the Audit Committee) to further strengthen the function of the whistleblower mechanism.	The Company has added Independent Directors as recipients to the external whistleblower mailbox, and simultaneously receives whistleblower letters to strengthen the function of the whistleblower mechanism.
3	The overseas revenue ratio of the Company accounts for nearly 90% of the total revenue, so overseas audits are particularly important. However, in recent years, the epidemic has raged around the world, making it impossible to conduct on-site inspections. It is recommended that the Company need to develop an alternative plan to strengthen the audit efficiency.	In addition to requiring subsidiaries to self-assess internal control, the Company intends to adopt a remote video audit method to enhance audit efficiency.

B. The suggesting items of the evaluation analysis report, and our expected improvements are summarized as follows.

C. The Performance Evaluation Certificate of Board of Directors issued by Taiwan Corporate Governance Association

This is to certify

Axiomtek Co., Ltd.

Entrust the Association to implement the external board performance evaluation service project.

The Association appointed three evaluation experts to review the Company's relevant documents

from May 1, 2020 to April 30, 2021.

Video conferences with the Company management team and Board members on June 3, 2021.

The performance evaluation report of the Board of Directors has been issued on June 15, 2021,

which summarizes the general evaluation and suggesting of the Association to the Company's

Board of Directors.

Hereby certify

Chairman Chen Qing-Xiang Taiwan Corporate Governance Association

June 15, 2021

|--|

Independent Evaluation Items	Evaluation Result	Meet the Criteria for Independence
The CPA and audit team members have no direct or significant indirect financial relationship with the Company or its Directors.	Yes	Yes
The CPA and audit team members have no close commercial relationship with the Company or its Directors.	Yes	Yes
The CPA and audit team members have no potential employment relationship with the Company.	Yes	Yes
The CPA and audit team members have no financing or guarantee activities with the Company or its Directors.	Yes	Yes
Joint CPA dismissed within one year has not held the position of Director or manager of the Company or has a significant impact on the audit work in the current or most recent two years.	Yes	Yes
The CPA does not provide the Company with non-audit services that may directly affect the audit work.	Yes	Yes
The CPA has not acted as the defender of the Company or coordinated the conflict with other third parties on behalf of the Company.	Yes	Yes
The CPA and audit team members do not have close personal relationship with the Company's Directors, managerial officers or employees who have significant influence on the audit.	Yes	Yes
The CPA and audit team members have not received gifts or gifts of great value from the Directors and managerial officers of the Company.	Yes	Yes
The CPA does not hold the shares of the Company.	Yes	Yes
The Company has obtained the CPA's statement of independence.	Yes	Yes

Note 4: Stakeholder identity, issues of concern,	communication channel and response method and
communication situation:	

Stakeholders		Communication Channel &	
Identity	Issues of Concern	Response Method	Execution Result
Shareholder / Investor	Economic performance Sewage and waste Environmental regulatory compliance Supplier environmental assessment	Contact: Senior Special Assistant Spokesman Skin Huang Phone: +886-2-8646-2111 #8010 Annual Shareholders' Meeting Investor conferences twice a year Phone & Email Company website stakeholder's section	In 2022, the Company release of 19 major messages in both Chinese and English and 14 announcements and was invited to participate in 2 investors conferences. Information disclosure on the "About Us" page of the Company's official website in both Chinese and English.
Director	Economic performance Socio-economic regulations compliance	Contact person: Head of Finance & Corporate Governance Jane Hsu Phone: +886-2-8646-2111 #8600 At least 5 times Board of Directors every year Nominating Committee/ Remuneration Committee/Audit Committee Phone/LINE/email Internal audit report CPA / Head of Audit and Corporate Governance Team Communication	In 2022, 5 Board Meetings, 4 Audit Committees, 4 Remuneration Committees, and 2 Nomination Committees were held. From time to time, it provides Directors' training information and corporate governance news clippings and publicity conference materials for reference and conducts management publicity on preventing insider trading every year.
Customer	Customer health and safety Marketing and labeling Customer privacy Socio-economic regulations compliance	Contact: Senior Sales Vice President Joanne Lin Phone: +886-2-8646-2111 #8888 Customer satisfaction survey Customer business review meeting Interactive forums / Domestic & international exhibitions Company website stakeholder's section	In 2022, 54 pieces of information related to products, exhibitions and forums were published on Facebook. The community has accumulatively liked more than 1,084 times, and the total number of followers was more than 1,107. Since joining Twitter in February 2009, he has accumulated more than 1,097 posts and has nearly 429 followers. A total of 145 videos have been listed on YouTube, with 540,302 views. LinkedIn is used by 213 employees and has been followed by more than 6,619 people. INSTAGRAM has accumulated 108 posts and has 278 followers.
Employee	Economic performance Labor relations Occupational health and safety	Contact: HR Director Sonny Hsu Phone: +886-2-8646-2111 #8110 Intranet site & email Employee welfare committee departmental meetings / Heads' meetings Employee feedback box / employee hotline Internal and external education and training	24 internal announcements in 2022. Regular monthly notification of education and training courses Axiomtek's e-newsletter is issued every month (contents include columns on finance and law, product innovation, Axiomtek Academy and Welfare Committee activities etc.) Regular labor-management

Stakeholders Identity	Issues of Concern	Communication Channel & Response Method	Execution Result
lucinity			meetings. Self-employed factory nurses and special factory doctors regularly provide services on site and provide stress relief courses and health seminars. Irregular epidemic prevention promotion.
Supplier	Anti-corruption Occupational health and safety Forced and compulsory Labor Customer privacy	Contact: Purchasing Manager Eva Liu Phone: +886-2-8646-2111 #3110 Sharing of CSR with supplier & readiness evaluation Supplier survey On-site evaluation of supplier Company website stakeholder's section	Supplier evaluation is conducted once a quarter for quality, delivery and service, and the degree of follow-up contact with the supplier is determined according to the evaluation results. Regularly audit key parts suppliers.
Government	Environmental regulations compliance Health and safety of customer Socio-economic regulations compliance	Contact: HR Director Sonny Hsu Phone: +886-2-8646-2111 #8110 Corporate Governance Evaluation Participate in policy seminars and symposiums of the competent authority from time to time. Phone & Email Official correspondence Email Newcomer induction training	As a result of the 3 rd to 9 th (2016~2022) Corporate Governance Evaluations, Axiomtek has been listed in the top 5% of the TPEx listed companies for seven consecutive years.
Others (bank, neighborhood groups etc.)	Economic performance Anti-corruption Labor relations	Contact: HR Director Sonny Hsu Phone: +886-2-8646-2111 #8110 Actively participate in forums and seminars organized by various civil organizations and academic groups. Phone & Email Company website stakeholder's section Newcomer induction training	New recruits will clearly inform Axiomtek's six values during the newcomer guidance training on the first day of employment. One of them is "Integrity and Honesty", We abide by the business philosophy of honesty, pragmatism, and business ethics, and win the trust of customers. In the content of the guidance training, colleagues will also be informed that the Company's environmental, occupational safety, and health policy, stated that all operations of the Company must comply with laws and regulations.

In addition to the above contact methods, each stakeholder can contact us through the following spokesman's contact window:

Spokesman					
Contact person	Skin Huang				
Title	Senior Special Assistant				
Email	Email skin.huang@axiomtek.com.tw				
Address	Address: 8F., No.55, Nanxing Road, Xizhi District, New Taipei City 221026, Taiwan				
Phone	+886-2-86462111#8010				
Fax	+886-2-86462555				

Note 5: Director's Continuing education:

Title	Nama	Training Date		Oneenigen	Nome of Course	Hours
Title	Name	From	То	Organizer	Name of Course	Hours
		2022/06/21	2022/06/21	Taiwan Corporate Governance Association	How to prevent internal worries_ internal investigation and analysis of enterprises	3
Chairman	Yang, Yu-Te	2022/07/05	2022/07/05	Taiwan Corporate Governance Association	2030/2050 Green Industrial Revolution	3
		2022/10/05	2022/10/05	Taiwan Corporate Governance Association	The only way to sustainable management of enterprises - external innovation	3
	Lin	2022/06/22	2022/06/22	Taiwan Academy of Banking and Finance	Corporate governance and corporate sustainability seminar	3
Director	Liu, Wei-Ting	2022/07/29	2022/07/29	Taiwan Corporate Governance Association	M&A value creation; Cross-border M&A transactions; M&A integration management	3
	ctor Tsai, Shih-Yang	2022/08/23	2022/08/23	Taiwan Corporate Governance Association	Analysis and decision-making application of corporate financial information	3
Director		2022/09/16	2022/09/16	Securities and Futures Institute	Practical advanced seminar on Directors and supervisors (including independent) - Financial information most easily overlooked by Directors	3
Director	Huang, Jui-Nan	2022/04/19	2022/04/19	Taiwan Corporate Governance Association	The only way to sustainable management of enterprises - external innovation	3
			2022/08/23	2022/08/23	Taiwan Corporate Governance Association	Analysis and decision-making application of corporate financial information
Independent		2022/09/23	2022/09/23	Taiwan Corporate Governance Association	Explosion of virtual worlds: the metaverse and the future of cryptocurrency blockchain	3
Director		2022/11/15	2022/11/15	Taiwan Corporate Governance Association	Analysis of management right contest and prevention strategies	3
Independent Director		2022/09/28	2022/09/28	CPA Associations R.O.C.(Taiwan)	Carbon management trends and responses towards net-zero emissions	3
		2022/10/21	2022/10/21	CPA Associations R.O.C.(Taiwan)	Accounting and financial studies for environment, society and governance	3
Independent Director	dent Yu,	2022/05/05	2022/05/05	Taiwan Corporate Governance Association	Enterprise management mentality from CSR to ESG	3
		Chow-Ming	2022/09/08	2022/09/08	Taiwan Independent Directors Association	2022 Independent Director elite training institute - advanced refining courses

Note 6: Financial information related personnel license

Job Title	Name	License
Vice President, Finance Division Head of Accounting & Finance Chief Corporate Governance	Jane Hsu	Accountant Qualified Certificate Number (78) Zhuan Gao No. 303
Head of Internal Auditor	Alex Mou	Certificated Internal Auditor (Certificate) No. 9220100 of the Internal Audit Association of the Republic of China

April 20, 2023

k		-		April 20, 2023
Qualifications Capacity (Note1) Name	Professional Qualifications and Experience (Note2)		Independence Analysis (Note3)	Number of Concurrently Serving as Members of the Remuneration Committee of Other Public Companies
Independent Director (Convener) Lin, Yih-Jong	Bachelor of Electrical Engineering, National Cheng Kung University. He used to be president/COO of Advantech Automation Group, VP of Computer Systems Organization, HP Taiwan and managing Director of Tektronix China. He is currently the chairman of Vossic Technology Co., Ltd. Possesses over 20 years of work experience required for business and corporate business and being good at leadership, business judgment, business management, crisis management and have industry knowledge and international market outlook. and have not been a person of any conditions defined in Article 30 of the Company Act. Please refer to the page 10 ~ 13 for the information of the Director's main experience (educational).	2.	The self, spouse, or relatives within the second degree of kinship do not serve as Directors, Supervisors or employees of the Company or its affiliated companies. The self, spouse, or relatives within the second degree (or in the name of others) do not hold any shares in the Company. Not serving as a Director, Supervisor or employee of a company that has a specific relationship with the Company (refer to the provisions of Article 3, Paragraph 1, Subparagraphs 5 to 8 of "Regulations Governing Appointment of Independent Directors and Compliance Matters for Public Companies"). In the past two years, there has been no compensation from the Company or its affiliate enterprise in commercial, legal affairs, financial, accounting and other service places.	0
Independent Director Chang, Jen-Chih	Master of Accounting, National Chengchi University. He used to be department head of department of accounting & statistics of Chungyu College of Business Management and National Taipei College of Business. He is		The self, spouse, or relatives within the second degree of kinship do not serve as Directors, Supervisors or employees of the Company or its affiliated companies. The self, spouse, or relatives within the second degree (or in the name of	0

Qualifications Capacity (Note1) Name	Professional Qualifications and Experience (Note2)	Independence Analysis (Note3)	Number of Concurrently Serving as Members of the Remuneration Committee of Other Public Companies
	currently the CPA of Hot Tai Accounting Firm. Passed the national examination and obtained the accountant certificate. Possesses over 20 years of work experience required for business finance, accounting and corporate business and being good at leadership, accounting and financial analysis, crisis management and have industry knowledge and international market outlook and have not been a person of any conditions defined in Article 30 of the Company Act. Please refer to the page 10 ~ 13 for the information of the Director's main experience (educational).	 to the provisions of Article 3, Paragraph 1, Subparagraphs 5 to 8 of "Regulations Governing Appointment of Independent Directors and Compliance Matters for Public Companies"). 4. In the past two years, there has been 	
Independent Director Yu, Chwo-Ming	Ph.D. of Business Administration of University of Michigan. He used to be Independent Director of Yuanta Bank Co., Ltd., Advantech Co., Ltd., Yuanta Futures Co., Ltd., and professor of department of Business Administration of National Chengchi University. He is currently the professor of department of Industrial and Business Management, Chang Gung University, member of Remuneration Committee of Advantech Co., Ltd., and Independent Director of Integrated Service Technology Inc. Possesses over 20 years of work experience required for business and corporate business and being good at leadership, accounting and financial analysis, business judgment, business management and crisis management and have	 The self, spouse, or relatives within the second degree of kinship do not serve as Directors, Supervisors or employees of the Company or its affiliated companies. The self, spouse, or relatives within the second degree (or in the name of others) do not hold more than 1% of the Company's shares. Not serving as a Director, Supervisor or employee of a company that has a specific relationship with the Company (refer to the provisions of Article 3, Paragraph 1, Subparagraphs 5 to 8 of "Regulations Governing Appointment of Independent Directors and Compliance Matters for Public Companies"). In the past two years, there has been no compensation from the Company or its affiliate enterprise in commercial, legal affairs, financial, accounting and other service places. 	1

Qualifications Capacity (Note1) Name	Professional Qualifications and Experience (Note2)	Independence Analysis (Note3)	Number of Concurrently Serving as Members of the Remuneration Committee of Other Public Companies
	not been a person of any conditions defined in Article 30 of the Company Act. Please refer to the page $10 \sim 13$ for the information of the Director's main experience (educational).		

- Note 1:Please specifically fill in the number of years of relevant work experience, and the professional qualifications and experience, and the status of independence, of each remuneration committee member. If the member is an independent director, you may add a note directing readers to refer to the relevant information in Table 1 Information on Directors and Supervisors (1) on p. _____. For "Capacity," please specify whether the member is an independent director or other (if the member is the convenor, please note that fact).
- Note 2:Professional qualifications and experience: Describe the professional qualifications and experience of each member of the remuneration committee.
- Note 3:Independence analysis: Describe the status of independence of each remuneration committee member, including but not limited to the following: whether the member or their spouse or relative within the second degree of kinship serves or has served as a director, supervisor, or employee of the Company or any of its affiliates; the number and ratio of shares of the Company held by the member, their spouse, and their relatives with the second degree (or through their nominees); whether the member has served as a director, supervisor or employee of a "specified company" (see Article 6, paragraph 1, subparagraphs 5 to 8 of the Regulations Governing the Appointment and Exercise of Powers by the Remuneration Committee of a Company Whose Stock is Listed on the Taiwan Stock Exchange or the Taipei Exchange); the amount(s) of any pay received by the remuneration committee member for any services such as business, legal, financial, or accounting services provided to the Company or any affiliate thereof within the past 2 years.
- Note 4:Regarding the method for disclosure, please refer to the "SAMPLE ANNUAL REPORT" page on the website of the Taiwan Stock Exchange Corporate Governance Center.
 - (B) Responsibility of the Remuneration Committee members

The Company set up a Remuneration Committee on August 29, 2011. The Remuneration Committee is composed of three Independent Directors. The members of the committee should perform the following duties faithfully with the attention of kind managerial officers, and be responsible to the Board of Directors, and submit the recommendations to the Board for discussion:

- a. Schedule regular review sessions with the Directors, managerial officers and head of internal auditor to evaluate remuneration strategies, system, standards and structure.
- b. Regularly evaluate and confirm he remuneration for the Directors, managerial officers, and head of internal auditor.
- (C) Operation of the Remuneration Committee:
 - a. The Company's Remuneration Committee has a total of three members.
 - b. The term of current members is from July 5, 2021 to July 4, 2024. The number of remuneration committee meetings held in the most recent fiscal year was: 4 (A). The attendance by the members was as follows:

Title	Name	No. of Attendance in Person (B)	No. of Attendance by Proxy	In-person Attendance Rate (%) 【B/A】	Remarks	
Convener	Lin, Yih-Jong	n, Yih-Jong 4 0 100		None		
Member	Chang, Jen-Chih	4	0	100	None	
Member	Yu, Chwo-Ming	4	0	100	None	

Other information required to be disclosed:

- I. If the Board of Directors does not accept, or amends, any recommendation of the remuneration committee, specify the board meeting date, meeting session number, content of the recommendation(s), the outcome of the resolution(s) of the board of directors, and the measures taken by the Company with respect to the opinions given by of the remuneration committee (e.g., if the salary/compensation approved by the board is higher than the recommendation of the remuneration committee, specify the difference(s) and the reasons) : None.
- II. With respect to any matter for resolution by the remuneration committee, if there is any dissenting or qualified opinion of a committee member that is on record or stated in writing, specify the remuneration committee meeting date, meeting session number, content of the motion, the opinions of all members, and the measures taken by the Company with respect to the members' opinion: None.
- Note1:If any remuneration committee member left the committee before the end of the fiscal year, specify the date that they left the committee in the Remarks column. Their in-person attendance rate (%) should be calculated based on the number of remuneration committee meetings held and the number they attended in person during the period they were on the committee.
- Note2:If any by-election for remuneration committee members was held before the end of the fiscal year, the names of the new and old committee members should be filled in the table, with a note stating whether the member left office, was newly serving, or was serving consecutive terms, and the date of the by-election. The in-person attendance rate (%) should be calculated based on the number of remuneration committee meetings held and the number attended in person during the period of each such person's actual time on the committee.

and the company's nanoning of the memories' recommendation.						
Remuneration Committee	Content of the Motion & Follow up					
The 4 th time of the 5 th term Feb 25, 2022	1. 2021 remuneration to employees and remuneration to Directors and the related distribution policy.					
	2. 2021 H2 incentive for managerial officers.					
	3. 2021 H2 performance bonus for managerial officers and the head of internal auditor.					
	Result of Remuneration Committee meeting:					
	Approved by the Chairman's consultation with all committee members present.					
	The Company's follow-up action of the Remuneration Committee's opinion:					
	When discussing the operating bonus of Chairman and Chief Strategy Officer					
	Yang, Yu-Te and Director and president Huang, Jui-Nan, Yang, Yu-Te and					
	Huang, Jui-Nan had left the meeting to avoid his conflict in interest, and the					
	Chairman had consulted all the attending Directors (including Independent					
	Directors) without objection and passed the proposal.					

c. Outcome of the discussion and decision of the Remuneration Committee and the Company's handling of the members' recommendation.

Remuneration Committee	Content of the Motion & Follow up			
The 5 th time of the 5 th term Mar 24, 2022	1. 2021 allocation of remuneration to managerial officers and the head of internal auditor.			
	2. 2022 managerial officers annual reward plan.			
	3. 2022 annual salary adjustment for managerial officers.			
	4. 2021 allocation of remuneration to Directors.			
	Result of Remuneration Committee meeting: Approved by the Chairman's consultation with all committee members present. The Company's follow-up action of the Remuneration Committee's opinion: Approved by the Chairman's consultation with all the Directors present (including Independent Directors).			
The 6 th time of the 5 th term July 28, 2022	1. Remuneration for newly appointed head of internal auditor.			
	 2. 2022 H1 operating incentive for managerial officers. 3. 2022 H1 performance bonus for managerial officers and the head of internal auditor. 			
	4. 2022 adjustment of remuneration for managerial officers and the head of internal auditor.			
	Result of Remuneration Committee meeting: Approved by the Chairman's consultation with all committee members present.			
	The Company's follow-up action of the Remuneration Committee's opinion: Approved by the Chairman's consultation with all the Directors present (including Independent Directors).			
The 7 th time of the 5 th term Oct 27, 2022	1. Propose the proportion of compensation for employee and Directors in 2022.			
	Result of Remuneration Committee meeting: Approved by the Chairman's consultation with all committee members present. The Company's follow-up action of the Remuneration Committee's opinion: Approved by the Chairman's consultation with all the Directors present (including Independent Directors).			

- B. Information on The Composition, Responsibilities and Operation of Members of Nomination Committee
 - (A) Qualifications and Responsibilities of Nomination Committee Members The Company set up a Nomination Committee on October 26, 2016. The Committee is composed of at least three Directors nominated by the Board of Directors, of which more than half of the Independent Directors shall participate. The term of Directors joining the committee, unless otherwise stipulated by laws or the Company's Articles of Incorporation, shall be from the day when the Director is elected by the Board of Directors until the expiry of the term of the Director, resignation of the committee or Director, or the Board of Directors elects to replace the original Director until the date of being a member of the committee.
 - (B) Responsibilities of Nomination Committee Members The committee is authorized by the Board of Directors to perform the following functions and powers, and submit the recommendations to the Board of Directors for discussion:
 - a. Develop a standard of diversified background and independence for the knowledge, skills, experience, and gender required by Board members and

senior managerial officers, and seek, review and nominate candidates for Directors and senior managerial officers.

- b. Build and develop the organizational structure of the Board of Directors and committees, conduct performance evaluations of the Board of Directors, committees, Directors, and senior managerial officers, and assess the independence of Independent Directors.
- c. Establish and regularly review the Director's progress plan and the succession plan for Directors and senior managerial officers.
- d. Formulate the Company's corporate governance code of practice.

When performing the above functions, if anyone has a conflict of interest, the details must be discussed in the said committee meeting; and if deemed to be harmful to the Company, must be exempted from and not be present in further discussions or decision-making. This person cannot represent any other members in the decision-making. If the spouses, the second degree of kinship of committee members, or companies with control and affiliation with the committee members have an interest in the matters of the meeting, the committee members shall be deemed to have interests in the matters.

- (C) The professional qualifications and experience of the members and status of operations of the Nomination Committee
 - a. The Company's Nomination Committee has a total of three members.
 - b. The term of the current members is from July 13, 2021 to July 4, 2024. The number of nomination committee meetings held in the most recent fiscal year was: 2 (A). The professional qualifications and experience and meeting attendance record of the members and matters discussed by the committee are as follows:

Title	Name	Professional Qualifications and Experience	No. of Attended in Person (B)	No. of Attendance by Proxy	In-Person Attendance Rate (%) 【B/A】 (Note)	Remarks
Convener (Independent Director)	Yu, Chwo-Ming	Ph.D. of Business Administration of University of Michigan. He used to be Independent Director of Yuanta Bank Co., Ltd., Advantech Co., Ltd., Yuanta Futures Co., Ltd., and professor of department of Business Administration of National Chengchi University. He is currently the professor of department of Industrial and Business Management, Chang Gung University, member of Remuneration Committee of Advantech Co., Ltd., and Independent Director of Integrated Service Technology Inc. Possesses over 20 years of work experience required for business and corporate business and being good at leadership, accounting and financial analysis, business judgment, business management and crisis management. Please refer to page $10 \sim 13$ for the description of the Director's information for the main educational qualifications.		0	100	None

Title	Name	Professional Qualifications and Experience	No. of Attended in Person (B)	No. of Attendance by Proxy	In-Person Attendance Rate (%) 【B/A】 (Note)	Remarks
Member (Independent Director)	Lin, Yih-Jong	Bachelor of Electrical Engineering, National Cheng Kung University. He used to be president/COO of Advantech Automation Group, VP of Computer Systems Organization, HP Taiwan and managing Director of Tektronix China. He is currently the chairman of Vossic Technology Co., Ltd. Possesses over 20 years of work experience required for business and corporate business and being good at leadership, business judgment, business management, crisis management and have industry knowledge and international market outlook. Please refer to page 10 ~ 13 for the information on the professional qualifications of Directors.	2	0	100	None
Member (Director)	Yang, Yu-Te	Founder, President and Chief Strategy Officer of Axiomtek Co., Ltd. Possesses the work experience required for business and corporate business and being good at leadership, business judgment, business management, crisis management and have industry knowledge and international market outlook. Please refer to page 10 ~ 13 for the information on the professional qualifications of Directors.	2	0	100	None

Other information required to be disclosed:

For any major motion put before the nomination committee, specify the meeting date, meeting session number, content of the motion, content of recommendations or dissenting opinions of the nomination committee members, the outcome of the resolution of the nomination committee, and the measures taken by the Company with respect to the nomination committee members' opinions.

Nomination Committee	Content of the Motion & Follow up							
	1. 2021 performance evaluation results of Board of Directors, individual Directors and functional committees.							
The 2 nd time of the 3 rd term February 25, 2022	2. 2021 performance evaluation of managerial officers and the head of internal auditor.							
	Result of Nomination Committee meeting: approved by the Chairman's consultation with all committee members present.							
	The Company's follow-up action of the Nomination Committee's opinion: Approved by the Chairman's consultation with all the Directors present (including Independent Directors).							
The 3 rd time of	1. 2022 H1 performance evaluation of managerial officers and the head of internal auditor.							
The 3 rd time of the 3 rd term July 28, 2022	Result of Nomination Committee meeting: Approved by the Chairman's consultation with all committee members present.							
	The Company's follow-up action of the Nomination Committee's opinion: Approved by the Chairman's consultation with all the Directors present (including Independent Directors).							

- Note1: If any nomination committee member left the committee before the end of the fiscal year, specify the date that they left the committee in the Remarks column. Their in-person attendance rate (%) should be calculated based on the number of nomination committee meetings held and the number they attended in person during the period they were on the committee.
- Note2: If any by-election for nomination committee members was held before the end of the fiscal year, the names of the new and old committee members should be filled in the table, with a note stating whether the member left office, was newly serving, or was serving consecutive terms, and the date of the by-election. The in-person attendance rate (%) should be calculated based on the number of nomination committee meetings held and the number attended in person during the period of each such person's actual time on the committee.
 - (5) Promotion of Sustainable Development Implementation Status and Deviations from the Sustainable Development Best Practice Principles for TWSE/TPEx Listed Companies and the Reasons

Item			Implementation Status (Note 1)	Deviations from the Sustainable Development Best Practice Principles for TWSE/TPEx
	Yes	No	Summary Description	Listed Companies and the Reasons
1. Has the Company established a governance framework for promoting sustainable development, and established an exclusively (or concurrently) dedicated unit to be in charge of promoting sustainable development? Has the board of directors authorized senior management to handle related matters under the supervision of the board?	V		 To assist the Board of Directors to continue to promote risk assessment and countermeasures in all aspects of corporate environmental, social and corporate governance, and to implement the purpose of sustainable management, the Company approved the establishment of "Sustainable Development Committee"(Note3) on February 25, 2021 by the Board of Directors, and set up environmental sustainability, corporate social responsibility (CSR), corporate governance, integrity management and risk management and other working teams, responsible for promoting sustainable business operations. The "Sustainable Development Committee" is chaired by the general manager, and each working group leader is appointed by the general manager, and the HR unit serves as the designated unit, responsible for the proposal and implementation of sustainable development policies, systems or related management guidelines and specific promotion plans. Each working team of the "Sustainable Development Committee" regularly reports to the Board of Directors on its operational results (including the communication with stakeholders), as well as issues of concern to stakeholders, specific promotion plans and implementation status. In the next year, the Sustainability Report will be completed and placed on the Company's website for stakeholders to view. On October 27, 2022, the relevant handling situation was reported to the Board of Directors, and the Board of Directors listened to the report of the management team (including the ESG report), they evaluate and supervise the management policy, strategy and target formulation and review measures reported 	Comply with the "Sustainable Development Best Practice Principles for TWSE/TPEx Listed Companies"

Item			Implementation Status (Note 1)	Deviations from the Sustainable Development Best Practice Principles for TWSE/TPEx
	Yes	No	Summary Description	Listed Companies and the Reasons
			by the management, regularly review the progress of the strategy, and urge the management team to make adjustments.	
2. Does the Company conduct risk assessment of environmental, social and corporate governance (ESG) issues related to the Company's operations in accordance with the materiality principle, and formulate relevant risk management policies or strategies? (Note 2)	V		 The Company has established a risk management working team under the "Sustainable Development Committee" to formulate risk management policies, and plan and implement the Company's risk management-related operations. The Company's risk management process: The Company's risk management process: Risk Assessment Risk Analysis Risk Analysis Risk Evaluation Risk Analysis Risk Evaluation Risk Evaluation Risk Evaluation Risk Treatment Based on the principle of materiality, conduct risk assessment on environmental, social, or corporate governance issues related to company operations, and formulate relevant risk management policies or strategies (Note 4), and the promotion of sustainable development is supervised by the Board of Directors and disclosed on the Company's website and annual report. The information disclosed in the 2021 Sustainability Report covers the period of disclosure from January 1, 2021 to December 31, 2021. The Company's practices and performance in corporate governance, corporate commitment, environmental protection, and social participation, and responded to the concerns of stakeholders. The boundaries of Axiomtek's Sustainability Report only include Axiomtek's important operating locations in Taiwan (Xizhi Headquarters, Beitou Plant), and additionally disclose some performance data of Taichung Office. The Sustainable Development Committee conducts analysis according to the materiality principle of the sustainable report, and each relevant unit formulates management policies based on the analysis results of major themes, and handles various 	Listed Companies"

Item			Implementation Status (Note 1)	Deviations from the Sustainable Development Best Practice Principles for TWSE/TPEx	
		No	Summary Description	Listed Companies and the Reasons	
			operations in combination with the organization's business strategy, and through Axiomtek's corporate social responsibility group meeting and discussion, the effectiveness of the management policy is reviewed and evaluated from time to time as the Company's sustainable policy. Actively encourage stakeholders to participate in identifying, understanding and responding to sustainability issues and each other's priorities, and reporting to stakeholders, explaining its decisions, actions and performance and enabling stakeholders to evaluate the organization's performance, thereby developing management policies and performance measurement systems. The Board of Directors of the Company has formulated the "Risk Management Best Practice Principles", and its operation has been disclosed on the Company's website and annual report. (Note 4)		
 3. Environmental Issues (1) Has the Company set an environmental management system designed to industry characteristics? 	V		The Company has obtained ISO-14001 (International Standard for Environmental Management) and ISO-45001 (Occupational Safety and Health Management System) certification (Note 5), and regularly audits and evaluates.		
(2) Does the Company endeavor to use energy more efficiently and to use renewable materials with low environmental impact?	V		The Company is committed to improving from the basics, upgrading the usefulness of each category of material to achieve the goals of reducing raw material usage and waste, thereby lowering the impact on the environment (Note 4&6).	Comply with the "Sustainable	
(3) Has the Company evaluated the potential risks and opportunities posed by climate change for its business now and in the future and adopted relevant measures to address them?	V		The Company's potential risks are mainly at the environmental level, such as resource shortages, increased raw material costs, etc. To mitigate climate change, the Company is committed to reducing energy consumption, and has established energy-saving measures such as water saving/saving/paper saving and computer recycling and re-use (Note 4&6). Please refer to the Company's "2021 Axiomtek Corporate Sustainability Report" (page 98, Part 6 environmental protection). https://www.axiomtek.com/company/investor/ <u>US/2021_CSR_report.pdf</u>	Development Best Practice Principles for TWSE/TPEx Listed Companies"	
(4) Did the company collect data for the past two years on greenhouse gas emissions,	V		The Company counts the greenhouse gas emissions, water consumption and total weight of waste every year, and formulates policies on		

Item			Implementatio (Note 1	Deviations from the Sustainable Development Best Practice Principles for TWSE/TPEx Listed Companies	
	Yes	No	Summar	ry Description	and the Reasons
 volume of water consumption, and the total weight of waste, and establish policies for greenhouse gas reduction, reduction of water consumption, or management of other wastes? 4. Social Issues (1) Has the company formulated 	V		energy conservation a greenhouse gas reduc or other waste manag reducing energy cons environmental protec obtained the 2021 gree opinion statement on		
(1) Has the company formulated relevant management policies and procedures in accordance with relevant laws and regulations and international human rights conventions?	V		and voluntarily follow Declaration of Huma Compact", "UN Guid Business and Human International Labor C internationally recogn standards and puts an violations of human r with dignity and resp Co. Ltd. Social Respo Statement" (Note 7) I Company's website. Every two years, the reviews its own opera business activities (su acquisitions, joint ver activities by paying a issues, data monitorir etc. to identify and as potential human right control plan for huma potential risks, and co improve the impleme The Company's hum	otect the basic human es, the Company agrees ws the "UN Universal n Rights", "UN Global ding Principles on Rights", "UN Organization" and other nized human rights a end to any violations and rights, treats all colleagues ect. Related "Axiomtek onsibility Policy have been disclosed on the Company regularly ations, value chain, new nch as mergers and ntures) and other related attention to major social ng, questionnaire surveys, ssess the groups at risk and ts risks, formulate a an rights issues based on ontinuously monitor and	Comply with the "Sustainable Development Best Practice Principles for TWSE/TPEx Listed Companies"

Yes No Summary Description Listed Companies and the Reasons Axiomick's corporate social responsibility policy announcement and formulate and commit to labor and human rights policies. third-party cortification agency entrusted by the international manufacturer Amazon onduct is consistent with the 'RBA Code of Conduct', and the Company vil be assessed again in 2023. Axiomick's corporate sates again in 2023. Axiomick's corporate sates again in 2023. Axiomick's corporate sates again in 2023. Axiomick's corporate sates again in 2023. Axiomick's corporate sates again in 2023. Axiomick's corporate sates again in 2023. Axiomick's corporate sates again in 2023. Axiomick's corporate sates again in 2023. Axiomick's corporate sates again in 2023. Axiomick's corporate sates again in 2023. Axiomick's corporate sates again in 2023. Axiomick's corporate sates again in 2023. Axiomick's corporate sates again in 2023. Axiomick's corporate sates again in 2023. Axiomick's corporate sates again in 2023. Axiomick's corporate sates again in 2023. Axiomick is corporate sates again in 2023. Axiomick is corporate sates again in 2023. Axiomick is corporate sates again in 2023. Axiomick is corporate sates again in 2023. Axiomick is corporate sates again in 2023. Axiomick is corporate sates again in 2023. Ax	Item			Implementatio (Note 1	Deviations from the Sustainable Development Best Practice Principles for TWSE/TPEx	
corporate social responsibility policy announcement and formulate and commit to labor and human rights policies.agency entrusted by the international manufacturer Amazon to ensure that the Company's code of conduct is consistent with the "HSA Code of Conduct", and the Company will be assessed again in 2023.Axiomtek's corporate social responsibility policy statement, please refer to Note 7.Continue to implement the principle of free employment of foreign migrant workers. All employment fores, wisa fees, domestic service fees, health examination foreign migrant workers are borne by the Company, and foreign migrant workers keep their passports, seals, passhoks, etc. for foreign migrant workers keep their passports, seals, passhoks, etc. for foreign migrant workers keep their passports, seals, passhoks, etc. for safekeeping to protect their rights and interests in fair employment and free choice of employment.In 2022, each employment and free choice of employment and free choice of employment.In 2022, each employment and free choice of employment and free choi			No	Summar	ry Description	
application rate of the third dose has also exceeded 70%. The fourth dose has also				Axiomtek's corporate social responsibility policy announcement and formulate and commit to labor and human rights	third-party certification agency entrusted by the international manufacturer Amazon to ensure that the Company's code of conduct is consistent with the "RBA Code of Conduct", and the Company will be assessed again in 2023. Axiomtek's corporate social responsibility policy statement, please refer to Note 7. Continue to implement the principle of free employment of foreign migrant workers. All employment fees such as agency fees, domestic service fees, health examination fees, visa fees, etc. for foreign migrant workers are borne by the Company, and foreign migrant workers keep their passports, seals, passbooks, etc. for safekeeping to protect their rights and interests in fair employment and free choice of employment. In 2022, each employee was continuously provided with paid vaccine leave to protect the health of workers. At present, the application rate of the first dose exceeds 96%, the application rate of the second dose exceeded 70%. The	and the Reasons

Item			Implementatio (Note	Deviations from the Sustainable Development Best Practice Principles for TWSE/TPEx	
		No	Summar	Listed Companies and the Reasons	
(2) Has the Company established and implemented reasonable employee welfare measures (include salary/compensation, leave, and other benefits), and are business performance or results appropriately reflected in employee salary/compensation?	Yes	No	Prohibit forced labor and abide by local government labor laws. Set out human rights clauses in supplier contracts and implement on-site audits. Education and training on labor and human rights. The Company aims t enterprise, fulfill its c responsibility, and tal main employee benef Employee compensat linked to business per 1. Adopt a fixed year 2. According to the o unit and the Comp are issued on a qua basis. 3. Performance evalue year, and annual s made every year. 4. According to the A the Company has a the profit of incom employee's remun remuneration), 1% allocated as employ should be paid twi	corporate social ke care of employees. The fits are as follows: <u>tion and reward system</u> <u>rformance</u> end bonus system. overall performance of the pany, performance bonuses arterly or half-yearly tation is conducted twice a alary adjustments are Articles of Association, if a profit in the year (that is, ne before tax deducting the heration and Director's 5 to 20% should be pyee's remuneration, and it	and the Reasons
			from time to time.		

Item			Implementation Status (Note 1)	Deviations from the Sustainable Development Best Practice Principles for TWSE/TPEx
	Yes	No	Summary Description	Listed Companies and the Reasons
	Yes	No	 Summary Description 6. Implement employee stock ownership trust, and the Company allocates 30% of the bonus according to the employee's self-raised fund. As of March 2023, a total of 289 employees have joined the Axiomtek stock ownership trust as members. Measures of employee benefits 1. The Company has established an Employee Welfare Committee, which allocated 0.15% of the employee welfare fund based on the total revenue every year. In 2022, the Company provided employee welfare fund exceeding NT\$7.7 million to plan and implement various welfare systems for colleagues, including family day activities, travel subsidies, hospital condolences for injuries and illnesses, maternity subsidies, sports competitions, departmental snack funds, special store discounts, and multi-society activities that combine arts and humanities, sports and fitness, and educational fun. Xizhi Headquarters adopts a flexible commuting system and provides free commuting vehicles (Xindian Line, Zhonghe Line). The vacation system is based on a fixed two-day weekend. Colleagues can also apply for leave without pay in case of childcare, serious injury, major accident, etc. and need a longer period of time off, so as to take into account the needs of personal and family care. For the relevant content, please refer to the content of employee welfare measures in labor-management relations in the chapter "V. Operation Highlights" of the annual report. Workplace diversity and gender equality In terms of workplace diversity and gender equality in the achieve equal pay for equal work and equal promotion opportunities for men and women. In 2022, the proportion of female managerial officers was 19%, and the average proportion of the male employees was 44%. The details of the implementation of the policy are as follows: 	and the Reasons

Item			Implementatio (Note	Deviations from the Sustainable Development Best Practice Principles for TWSE/TPEx		
	Yes	No	Summar	ry Descripti	on	Listed Companies and the Reasons
			Position	Male	Female	
			Operator/assistant	1.03	1	
			Professional and technical position	1.19	1	
			Junior supervisor	1.07	1	
			Senior supervisor	0.90	1	
			Note1: Annual salar salary and a Note 2: Statistical so migrant wor	nnual bonu cope excluc rkers.	s. les foreign	
			The Company's main in the headquarters in minimum monthly sa than the legal basic sa	n Taiwan, w lary is 10% alary, and tl	where the ~20% higher he average	
			monthly salary of the female employees is the statutory basic sal	even higher		
			Item		Taiwan Headquarter	
			Ratio of male minim wage to statutory ba		1.15	
			Ratio of female min wage to statutory ba		1.15	
			Minimum wage rati female to male	o for	1.00	
			Ratio of average wa statutory basic wage at the lowest level		1.28	
			Ratio of average sal statutory basic wage		1.23	
			Average salary rational lowest level	o at the	0.96	
			Note 1: The minimu the full salar 2022, the sta Taiwan is T Note 2: Statistical so migrant wor	ry on the pa atutory basi WD 25,250 cope exclud	ayroll. In to wage in) per month.	
(3) Does the Company provide employees with a safe and healthy working environment, and implement regular safety	V		The Company's occu law-abiding teaching participation, risk ma performance improve	, communic nagement a ement, to co	cation and and omply with	
and health education for employees?			relevant national safe regulations and other complied with, to pro and healthy working hazards and reduce o	requirement vide collea conditions,	nts that must be gues with safe to eliminate	
			health. Risks, prevent	t work-relat	ted injuries, ill	

safety suppl comp	Summary Description th, diseases and accidents, to protect the y and health of all employees and liers, contractors and visitors entering the pany, and continuously improve the safety health management system and safety and	Listed Companies and the Reasons
safety suppl comp	y and health of all employees and liers, contractors and visitors entering the pany, and continuously improve the safety	
healti and c and t awar empl mana and r betw and e The 0 Taiw Mana Com healti lectu The 0 a phy time, hours atten guida abno physi appo achie and f safety regul 1. Im n m safety regul 1. Im safety regul 1. Im safety sapo Safety sapo Safety safety	th performance, for employees, Suppliers contractors provide necessary education training to ensure safety and health reness and correct behaviors, encourage loyees to participate in safety and health agement and consultation, and establish maintain a good communication channel reen the Company's senior management employees. Company has obtained the TOSHMS van Occupational Safety and Health agement System Certification of the Labor unittee and regularly conducts employee th inspections and safety and hygiene ares every year. Company has a resident nurse service, and ysician to Xizhi plant for 3 hours each , and even-months to Beitou plant for 2 s each time. In addition to routine dance to employee health and health ance, maternal health protection and ormal workload, any employee who has ical and mental health issues can make an intment for consultation. In addition, to eve the purpose of the occupational safety health policy, "pay attention to employee y and comply with occupational safety lations", specific measures include: nplement occupational safety training for ew recruits for 3 hours per person. nprove occupational safety training for eumbents by 4 hours every 3 years. egular implementation of occupational afety management system audit once a ear. mplement and improve the occupational afety management system to audit each eficiency. the relevant content, please refer to the ent of labor-management relations, cing environment and employee personal y protection measures in the chapter "V. ration Highlights" of the annual report.	

Item			Implementation Status (Note 1)	Deviations from the Sustainable Development Best Practice Principles for TWSE/TPEx Listed Companies
	Yes	No	Summary Description	and the Reasons
(4) Has the Company established effective career development training programs for employees?	V		The Company provides relevant internal and external professional education and training to enrich employees' career skills. The Company also encourages employees to assess their interests, skills, values, and goals and communicate their personal career intentions with managerial officers to plan future career plans. For the relevant content, please refer to the content of the training and training of labor-management relations in the chapter "V. Operation Highlights" of the annual report. During the annual regular performance interviews, the supervisors and employees discuss and set up their own annual ability development plans. Through regular review and feedback, they help employees to tailor the best development plan.	
(5) Does the company comply with the relevant laws and international standards with regards to customer health and safety, customer privacy, and marketing and labeling of products and services, and implement consumer protection and grievance policies?	V		The Company follows the relevant laws and international standards for customer health and safety, customer privacy, marketing and labeling of products and services, and has good after-sales service procedures to protect consumers' rights. Please refer to the Company's "2021 Corporate Sustainability Report" (page 65).	
(6) Has the company formulated supplier management policies requiring suppliers to comply with relevant regulations on issues such as environmental protection, occupational safety and health, or labor rights, and what is the status of their implementation?	V		The Company has established supplier management policy that uses environmental standards to screen new manufacturers, requires all suppliers to fill out environmental management and CSR questionnaires, and reviews supplier information on various environmental and occupational safety benchmarks, thereby selecting high-quality and qualified supplier. Please refer to the Company's "2021 Corporate Sustainability Report" (page 16~20) for the description of the supplier audit and evaluation operation and implementation (Note 8).	

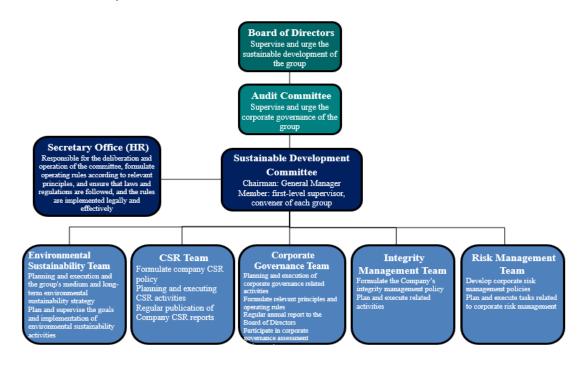
Item				Implementation Status (Note 1)	Deviations from the Sustainable Development Best Practice Principles for TWSE/TPEx			
				Yes	No	Summary Description	Listed Companies and the Reasons	
5. Does the company refer to international reporting standards or guidelines when preparing its sustainability report and other reports disclosing non-financial information? Does the company obtain third party assurance or certification for the reports above?			V		The Company has completed the preparation of the 2021 Corporate Sustainability report in accordance with the GRI Standards issued by the Global Reporting Initiative (GRI) to disclose the Company's non-financial information in 2022. However, the report has not obtained the assurance or assurance opinion of the third-party verification unit.	Comply with the "Sustainable Development Best Practice Principles for TWSE/TPEx Listed Companies"		
 Development Best Practice Principles for TWSE/TPEx Listed Companies, please describe any deviation from the principles in the Company's operations: The Company has formulated the "Sustainable Development Best Practice Principles". The Chairman leads a Sustainable Development Committee, and the human resources department coordinates the planning a establishes various operation groups to actively participate in the implementation of sustainable development related activities. In 2022, the 2021 Corporate Sustainability Report in accordance with the GRI Standards issue by the Global Reporting Initiative (GRI), and all operations comply with the requirements of the "Sustainable Development Best Practice Principles for TWSE/TPEx Listed Companies". 7. Other important information to facilitate better understanding of the company's promotion of sustainable development: (1) In addition to pursuing the development of environmentally friendly products, the Company is commit to becoming a green enterprise that values and practices cherishes the environment and ecology. In vior of global warming, global citizens have a responsibility to participate in activities, combine innovati with the Company's core values and corporate operations, promote corporate volunteers to serve a gore 					Chairman leads the the planning and nable development RI Standards issued of the "Sustainable stainable npany is committed d ecology. In view ombine innovation			
	work to	gether to c	care for so	ciety	and c	whange the world. Velfare activities in the past two years as follows:		
	Year	Month	Day			Item		
		Dec	29	and	d desi	all the funds raised to the "Lan-chui Social We ignate it as the purpose of building "Tianxin Ho nd Tile", with a total of TWD 90,000 raised.		
		Dec	22	doı fur	nated ndrais	entangle Painting" exhibited in Axiomtek's "Cul 12 paintings, provided to colleagues for o ing, and sold in full.	charity sales and	
	2022Dec22Purchased a charity gift box of "Smiling Angel" from the "Taichung C Welfare for The Disabled Association" and made a joint benevole donation and fundraising. A total of 165 boxes were ordered.			joint benevolence				
Aug 18		Ax	iomte	ek participated in "E.SUN ESG Sustainability Ini	tiative".			
	Mar 19 Axiomtek's beach cleaning activities for ecological protection, personall experienced the importance of protecting the ocean, and aroused the concept of protecting the marine ecology. A total of 15.3 kg of plasti waste and 15.8 kg of PET bottles were cleaned up, a total of 31.1 kg.			and aroused the 15.3 kg of plastic				
		Dec	24	Ca	ring f	for the homeless at Taipei Main Station on Christ	mas Eve.	
	2021	Oct	07~31	agı	"Mango Clearance" supports local small farmers, supports Taiwan' agriculture, and helps mango farmers in Fangshan, Pingtung, who hav suffered from the epidemic.			

Item			Implementation Status (Note 1)				Deviations from the Sustainable Development Best Practice Principles for TWSE/TPEx	
		Yes No Summary Description					Listed Companies and the Reasons	
(2) Number of participa	ants in welfa	re a	ctivities and	cash input in the pa	ist 2 years: Un	it: NT\$		
	Participatio	on -		2022		202		
Participant	Total Numb of Person	ber	Charity Sale and Fundraising	Clean Up Waste	Buy Agricultural Products	masks,	ies (food, medicines l items, etc.)	Cash
Lan-chui Social Welfare Foundation	165 employees		90,000					
Taichung City Welfare for The Disabled Association			82,500					
Clean beach	All employe	es		15.3 kg of plastic waste, 15.8 kg of plastic bottles, a total of 31.1 kg				
Small farmers in Fangshan	All employe	es			206,000			
	88 employee	es					45,320	
Hualien Children's Home	1D. 1.							4,000

(3) Support for Cultural Development Strategies Program To encourage employees to get in touch with cultural and artistic activities, performance venues, etc., and respond to the government's policy of cultivating arts and cultural consumption habits, the Company encourages employees to consume arts and cultural consumption. In 2021, it responded to the "Children's Drama Charity Performance" activity of the "World Peace Association" and combine parent-child Fun together, appreciation of art and literature, and public welfare allow participating colleagues to not only enjoy the good time of enjoying art and literature together, but also cultivate a sense of joint participation in social and cultural activities. In addition, employees are also sponsored to watch on June 25-26, 2022, a total of 79 people invested TWD 53,720 in the stage play "Star Nursing Home" sponsored by a Taiwanese group in the Great Hall of the National Sun Yat-Sen Memorial Hall in Taipei.

- (4) The Company has completed the 2021 Corporate Sustainability Report. The Company has signed a contract with BSI (British Standards Institute Taiwan Branch) in March 2021 and plan to prepare the 2023 Corporate Sustainability Report which can be verified by the third-party verification.
- (5) Climate-Related Information: Note 9
- Note 1: If "Yes" is ticked in the "Implementation status" column, please concretely describe the major policies, strategies, and measures adopted and the status of their implementation. If "No" is ticked in the "Implementation status" column, please explain the deviations and the reasons in the "Deviations from the Sustainable Development Best Practice Principles for TWSE/TPEx Listed Companies and the Reasons" column and explain the Company's plans for adoption of related policies, strategies, and measures in the future. However, for Items 1 and 2, the TWSE/TPEx listed company shall describe its governance and supervisory framework for sustainable development, including but not limited to management policy, strategy and goal formulation, review measures, etc. It additionally shall describe the company's risk management policies or strategies for operations-related environmental, social, and corporate governance issues, and their assessment status.
- Note 2: The principle of materiality refers to those who have a significant impact on the Company's investors and other stakeholders in relation to environmental, social and corporate governance issues.

Note 3: Sustainable Development Committee



Member	Organizational Function	Stakeholders
Environmental Sustainability Team	 Environmental policy and management system, pollution prevention, energy efficiency, product environmental responsibility, environmental issue management, occupational safety and health policy management. Customer service and satisfaction, reducing the impact of raw materials used on the environment, developing green products, product quality and reliability management, and customer relationship management. 	Employees, Customers, Society and Suppliers
CSR Team	Responsible for human resource development, human rights management, establishment of a healthy and friendly workplace environment, ecological protection, promotion of arts and cultural charity activities and care for disadvantaged groups.	Employees and Government
Corporate Governance Team	Corporate governance management, financial information disclosure, regulatory compliance.	Investors and Government
Integrity Management Team	 Assist in integrating integrity and moral values into the Company's business strategy, and coordinate with laws and regulations to formulate relevant fraud prevention measures to ensure integrity management. Formulate plans for preventing dishonest behavior and formulate business-related standard operating procedures and behavior guidelines in each plan. Plan the internal organization, establishment and responsibilities, and set up a mutual supervision and check and balance mechanism for business activities with high risk of dishonest behavior within the business scope. Promotion and coordination of integrity policy advocacy training. Plan the whistleblower system to ensure the effectiveness of the implementation. Assist the Board of Directors and management to check and evaluate whether the preventive measures established by the implementation of integrity management are operating effectively, and regularly evaluate and follow the relevant business processes and make reports. 	Employees, Customers, Suppliers and Government
Risk Management Team	Responsible for the monitoring and tracking of the Company-wide risk events.	Employees, Customers, Suppliers and Government

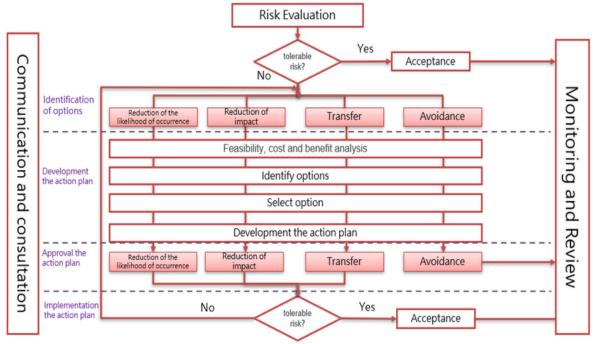
Note 4: Identifying the boundary of the consideration area

Based on the identification of each major concern, Axiomtek evaluates its impact and decides the impact on the internal and external aspects of the organization through conferences and discussions. It is divided into the internal boundary of the organization and the external boundary of the organization. The internal boundary of the organization includes Axiomtek and its subsidiaries, and the external boundary objects of the organization include customers and suppliers.

Issues of Concern	Boundary	U	onal Internal Idaries	Organizational External Boundaries	
	Consideration	Axiomtek	Subsidiary	Supplier	Customer
Economi	Economic performance	•	•		
Economy	Anti-corruption	•	•	•	
Environment	Environmental compliance	•			
	Relations of labor and employer	•			
	Labor relations	•			
	Occupational health and safety	•		•	
	Training and education	•			
	Employee diversity and equal opportunity	•			
Society	Non-discrimination	•			
	Forced and compulsory labor	•		•	
	Customer health and safety	•			•
	Marketing and labeling	•			•
	Customer privacy	•			•
	Socio-economic compliance	•		•	•

• Significant

The risk Evaluation and treatment steps are as follows:



Based on the materiality, the Company conducts risk assessments on environmental, social and corporate governance issues related to company operations, and develops relevant risk management policies or strategies:

ESG	Risk Classification	Risk Evaluation	Risk Management Policy or Strategy
Environmental	Environmental protection and ecological conservation	Environmental pollution prevention and control	 Strictly comply with legal requirements and provide adequate training for responsible personnel. Set implementation plans every year, and regularly track and review the progress of each plan to ensure that the goal is achieved.
mental	Climate change	Disaster prevention and control Climate change Risk of non-compliance with environmental, climate and other international regulatory agreements	 The schedule and requirements of carbon neutrality have now become a topic of concern to domestic companies. Since the relevant domestic and foreign laws, schedules and requirements have not yet been fully finalized, the Company will continue to pay attention to it and complete the project under the premise of meeting the domestic and foreign requirement. Regularly assess the adequacy of the relevant natural disaster insurance amount.
		Occupational safety and health	 The Company got the OHSAS occupational safety and health management system certification in 2016 and subsequently got the certification regularly. Held the fire drills regularly and industrial safety training every year to cultivate employees' emergency response and self-safety management capabilities. All SOPs are required to be followed thoroughly.
Social	Social responsibility	Product safety	 The Company's products comply with government regulations, comply with EU RoHS regulations, and do not contain any hazardous substances. Through a rigorous quality management system, we provide customers with stable product quality. In order to ensure customer service quality and improve customer satisfaction, our employees set up customer service phone number and websites and conduct regular customer satisfaction surveys every year to strengthen our relationship with customers. And the relationship has become the cornerstone of the sustainable development of the enterprise. Strengthen the product design safety concept. Confirmation of regulation compliance during manufacturing procedure. Got product safety certification aggressively. Apply product liability insurance for all of products.
Corporate Governance	Socioeconomic and compliance	Operational risk	 Review the compliance with regulations of operation and strengthen the Company's compliance training. Implement the internal control system, conduct self-assessment of the internal control system on a regular basis every year, and issue an internal control statement. Discussions the industry environment changes and adjustments of the strategy are made through regular business weekly, monthly and strategic meetings. An "Annual Business Plan" meeting is held every year to discuss possible changes in technology, products and industries in the coming next three years, and develop strategies to respond to environmental changes.

ESG	Risk Classification	Risk Evaluation	Risk Management Policy or Strategy
			5. Hold Partners Connect Event with important customers from time to time to understand customer needs and market changes
		Financial risk	 Financial department monitor the changes in financial market, such as interest rates and exchange rates, and have relevant transactions or hedging operations. Forecast cash flow weekly and provide countermeasures timely. Maintain a good relationship with banks to ensure that the credit line is sufficient to meet the short- and medium-term capital demands and reduce the cost of capital. Implement the management of customer's credit line and overdue accounts to avoid expected credit risk.
		Information security risk	 A firewall is build for the external network, anti-virus software is installed on the Company's computer, and the virus pattern is updated regularly, and virus scanning is carried out. Filtering the website content to avoid connecting to problematic websites. The Company implement Microsoft 365, email and important files are placed in the Microsoft cloud, and they are automatically backed up. Even if they are encrypted by hackers, the pre-encrypted files can be restored. The Company implement Microsoft 365, and emails and important files are placed in the Microsoft cloud. Even if they are encrypted by hackers, the pre-encrypted files can be restored. The company implement Microsoft 365, and emails and important files are placed in the Microsoft cloud. Even if the Company implement Microsoft 365, and emails and important files are placed in the Microsoft cloud. Even if the Company's internal equipment is damaged, employees can still send and receive emails and access cloud files. All servers of the Company are backed up regularly, according to the backup principle 321. Report the Company's information security governance to the board on a regular basis every year.
	Enhance the functions of Directors and fulfilling the responsibilities of Directors	Enhance the structure and operation of the Board of Directors	 Have a corporate governance supervisor to help Directors in understanding legal responsibilities and related regulations, plan the training of Directors, and invite CPA to introduce the latest fiscal, tax and legal issue every year. Insuring Directors' liability insurance for Directors to ensure that Directors perform their duties and protect them from lawsuits or claims. Arrange for Independent Directors to communicate with external auditors individually every year. In addition to the regular annual performance evaluation of internal Directors, and external evaluations are carried out at least once every three years.
	Stakeholders' communication	Stakeholders' communication	 Value the communication with stakeholders and reports the situation of communication with stakeholders to the Directors on a regular basis every year. Establish communication channels for stakeholders, actively communicate, and reduce confrontation and misunderstanding. For effective communication with stakeholders, a stakeholder questionnaire is conducted every two years to understand the level of concern of stakeholders on corporate governance, environment, society and other related issues.

Job Health & safety Management Environmental Management System Category System ISO45001 Job Health & Safety Name of ISO14001 Environmental Certification Management System Management System Certification SGS SGS Unit Date of 2004/10/14 2016/12/11 Certification Effective 2022/10/14-2025/10/14 2022/11/19-2023/05/18 Period SGS Certificate TW04/00549 SGS Certificate TW16/01224 Axiomtek Co., Ltd. Axiomtek Co. Ltd. Beitou Plant 8F., No. 55, Nanaing Rd., Xizhi District, New Taipei City n Rd. Belou Dist. Taipei City 112. Taip has been assessed and certified as m ISO 45001:2018 ISO 14001:2015 Design and manufacture of E industrial PC Serials Product, Certificate **...**

Note 5: Certification Data

Note 6: Greenhouse gas inventory, corporate energy conservation and carbon reduction and greenhouse gas reduction strategies.

I. Environmental management policy

Axiomtek environmental policy is "Environmental Protection and Sustainable Resources". The participation of all staff, continuous improvement, improvement of working methods and management skills, so that the Company's products, service quality, environmental management can meet the needs of customers, the annual environmental policy, goals, measures to achieve are listed as follows:

	Environmental Policy
Policy Goal	Boundary less environmental protection; sustainable resources
Target	 Workplace environment measurement pass rate is 100% The pass rate of drinking water quality testing is 100% Energy consumption is reduced by 1.5% per year. Greenhouse gas emission reduction of 1.5% per year Conserving water, the average water consumption per person decreases by 1.0% per year The proportion of non-recyclable business waste decreases by 1.0% from the previous year
Strategy to Meet Targets	Strictly abide by environmental laws and regulations, implement environmental education management, and reduce the impact of the global environment
Measures to Achieve Targets	 Workplace environment compliance every 6 months. Test drinking water quality 4 times a year Monitor and review monthly electricity/water usage Monitor and review annual GHG/waste output

Axiomtek has been using the lead-free manufacturing process since 2006. In order to avoid cross-contamination of production equipment, lead-free Wave Flow is uniformly used. During the manufacturing process, ventilation facilities are installed in the reflow furnace, tin furnace, repair area to protect the employees from smoke and other harmful emissions. Waste generated from the manufacturing process is collected every 2 hours, per Axiomtek's policy. The waste collected is consolidated and then removed by a company appointed waste management vendor.

II. Energy Consumption

- (I) Energy consumption inventory
 - 1. Electrical Power

Electrical power is the main source of energy in Axiomtek's production and business operations. From the perspective of energy intensity, the per capita electricity consumption is calculated based on the electricity consumption and the number of electricity users. The per capita power consumption in 2022 has a downward trend. Because the Company implemented power-saving measures, which automatically cutting off the power and turning off the air conditioner when employees leave work and set the security lock, the overall electricity consumption in 2022 decreased by 559,504.8 million joules, an decrease of 5.63% over the previous year.

Year	2022	2021
Electricity Consumption/ Million joules	9,374,158.8	9,933,663.6
Electricity Users	606	589
Electricity per Person / Year	15,469	16,865

2. Water Resource

Axiomtek's manufacturing process does not require water or industrial wastewater, so water is consumed only in common daily use. Since the Company is located in a public park and is not a privately owned factory, it is difficult to recycle and reuse, and the emissions are fully managed by the park administration for centralized treatment and discharge.

Examining the trend of water consumption over the years, we can see that the per capita water consumption in 2022 has a slightly upward trend. The reason for the slightly increase in the water consumption is that due to the epidemic in 2021, employees were diverted to work at home, resulting in less water consumption, and after returning to the company to work normally in 2022, the concept of frequent hand washing for epidemic prevention was strengthened, resulting in a slight increase in water consumption per capita.

Year	2022	2021
Water Consumption	9,357	8,888
Number of People	606	589
Water per Person / Year	15.44	15.09

3. Greenhouse Gases

In addition to data on power and water usage, Axiomtek's environmental team has since 2015 begun ISO14064 greenhouse emission inspections on direct emissions (scope 1), indirect emissions from energy sources (scope 2), indirect emissions from other sources (scope 3), the scope of which is as follows:

Scope	Category	Equipment (Emission Source)
	Fixed combustion source:	No such facility.
	Refers to combustion of fixed	
	facilities e.g., emergency	
	power generators.	
	Mobile combustion source:	Business vehicles - Petrol and
	refers to combustion from	diesel (CO^2 , CH^4 , N^2O)
	transportation e.g., cars	
Scope 1	Emission source:	$\rm CO^2$ fire extinguisher ($\rm CO^2$)
Direct	refers to intentional or	Drinking fountain,
Greenhouse Gas	unintentional emission e.g.,	air-conditioner, refrigerator,
Emissions	methane from equipment	AC units in business
	connections, leakage from	vehicles, dryer, Chamber
	fissures or during wastewater	(HFCS)
	management; carbon dioxide	Septic tank (CH4)
	from firefighting equipment;	
	HFCs released from	
	air-conditioners, coolers, and	
	household freezers.	
Scope 2	Originate from externally	Externally sourced power
Energy Indirect	sourced power, heat, steam, or	(CO^2)
Greenhouse Gas	other fossil fuel-derived	
Emissions	energy sources.	
	Example: Employee business	Transportation of documents
	travel; transportation of	and parcels - gasoline, diesel
	damaged / unwanted material	(CO^2, CH^4, N^2O) , refrigerant
	or packages by 3rd parties;	(HFCs)
	foreign aid activities,	Clearing and transportation of
Scope 3	outsourced manufacturer, and	waste - gasoline, diesel (CO^2 , CU^4 , N^2O), refrigerent (UECa)
Other Indirect	authorized distributors; when	CH ⁴ , N ² O), refrigerant (HFCs)
Greenhouse Gas	the greenhouse emissions	Employee commute to/from
Emissions	originate outside the facility boundaries or from waste	workplace and business travel - gasoline, diesel (CO ² , CH ⁴ ,
	generated by the facility;	$N^{2}O$, refrigerant (HFCs)
	employee commute to/from	Vending machines -
	the workplace (includes	refrigerant (HFCs)
	emissions from non-energy	ionigorant (in Co)
	raw materials).	
	raw materials).	

The 2022 and 2021 greenhouse emission survey reports indicate that the greenhouse gas emissions generated by electricity provided outside the organization's boundaries account for 89.38% of the total emissions. In accordance with our love the earth concept, Axiomtek's greenhouse gas reduction strategy stipulates a reduction of 1.5% every year to achieve the goal of power conservation /reduction of greenhouse emissions.

		Sco	pe 1	Scope 2	Scope 3	Total	
Year	Fixed Emission	Process Emission	Move Emission	Escape Emission	Energy Indirect Emission	Other Indirect Emission	Emission Equivalent (Metric Tons CO2e/Year)
2021	0.00	3.63	7.07	89.35	1,495.23	320.04	1,915.32
2022	0.00	(Note)	6.70	158.65	1,391.53	(Note)	1,556.88

Note: The 2022 inspection and certification data are still being counted, and a complete inspection report is expected to be issued in the second half of 2023.

According to the monitoring results, the greenhouse gas emissions in 2022 and 2021 was 1,556.88 and 1,915.32 metric tons of CO2e respectively, and the total emissions decreased by 358.44 (metric tons of CO2e/year) compared with the previous year, a dramatically decrease of 18.71%. The significant drop in emissions is mainly due to the fact that Axiomtek has issued a greenhouse gas inventory report for 2021, and the emission data has been updated after receiving a third-party inventory certification, resulting in two-year data discrepancies.

(II) Changing of Climate and Energy Conserving

Axiomtek loves the earth and always concerns about the issue of climate change and are commits to reducing energy consumption. Since the adoption of the Paris Agreement in 2015, the global issue of climate change and energy management has officially entered a new stage. Not exceeding 2 degrees Celsius has become a global urgent management issue. As part of the manufacturing industry, energy conservation and environmental protection to reduce greenhouse gas emissions is also our important responsibility. In order to achieve the goal of reducing energy consumption, the Company has implemented measures for saving water/ energy/ paper and recycling of computers for re-use.

	aving water/ energy/ paper and recycling of computers for re-use.
	1. Use energy-saving lamps.
	2. Use sunshade to reduce sun exposure.
	3. Install air circulating fan to AC air outlets, adjust indoor temperature
	(1st floor of Beitou Plant), reduce compressor starting frequency.
	4. Spread the word about not using electrical power during lunch
	breaks and after hours.
Water and	5. Increase the ice water temperature of the air conditioner main unit,
Electricity	reduce the compressor starting frequency, and avoid waste of
Saving	resources.
Measures	6. Set the SLEEP function for the water dispenser during non-working
	hours to reduce power consumption.
	7. Implement air conditioning main unit ice water pipeline insulation
	measures.
	8. Understand the actual power consumption and count the power
	statistics of each region as the basis for improvement.
	9. Use water-saving taps in the bathrooms.
	1. Implement electronic sign-off system, digitize document signing,
	digitize technical documents, promote double-sided printing
	• • • • •
	with electronic file transfer.
Paper	3. In addition to the employees using their own eco-cups, visiting
Saving and	
other	
Measures	
	5. Encourage employees to go to work by public transport or carpool.
	6. Advocate employees to use environmentally friendly tableware to
	reduce waste generation and related resource consumption.
	7. Donate used PCs or NBs to related agencies for use by vulnerable
	groups
	 digitize technical documents, promote double-sided printing internally and make good use of second-hand paper to save paper. 2. Do not print the fax number on the business card. Replace faxes with electronic file transfer. 3. In addition to the employees using their own eco-cups, visiting customers to also use eco-cups to reduce the use of paper cups. 4. Promote waste sorting, increase the number of recyclable resources, and reduce the amount of general waste 5. Encourage employees to go to work by public transport or carpool. 6. Advocate employees to use environmentally friendly tableware to reduce waste generation and related resource consumption. 7. Donate used PCs or NBs to related agencies for use by vulnerable

(III) Waste treatment and resource recovery

Axiomtek Investigates the types of waste generated in the factory into three categories: general domestic waste, general business waste, and hazardous business waste. The three categories of waste have different management modes as shown in the table below:

Classification	Waste Content	Treatment	Final Treatment
	Wastepaper/glass bottle/plastic/iron aluminum can	Xizhi Factory- Management Committee Beitou Factory- Special person recycling	Reuse
General Domestic Waste	Lunch box/household waste/kitchen waste	Xizhi Factory- Management Committee Beitou Factory- Entrust a qualified removal company to handle	Sanitary landfill Incineration Fertilizer use
General Business Waste	Material tape/static tape/Styrofoam/hose/empty solder paste can/packaging tape/discarded parts/discarded motherboard/Wood pallet	Entrust a qualified removal company to handle	Sanitary landfill Incineration
Hazardous Business Waste	PCB waste board edge	Entrust a qualified removal company to handle	Sanitary landfill Incineration

Axiomtek also pays attention to waste contractors every year. If the contractor breaches the contract or violates government regulations, it will take corresponding disposal or counseling or replacement. There is no major breach of contract or violation of laws by waste contractors in 2022.

1. General domestic waste

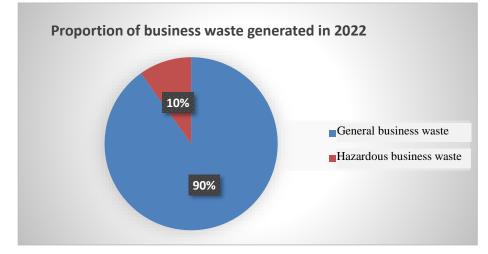
Axiomtek headquarters and Beitou factory have different disposal methods for the domestic waste generated. The Xizhi headquarters entrusts the building management committee to collect and dispose of them, and the Beitou factory is an independent building, so it is entrusted to be recycled by special personnel and entrusted to qualified cleaning and disposal operators. It also stipulates that general domestic waste is unified into general waste and resource waste (wastepaper, glass bottles, plastics, iron and aluminum cans). Except for wastes that can be recycled and reused, general wastes are disposed of by sanitary landfill or incineration. Review the annual removal contract weight of general household waste as follows:

Factory	Contract Weight/Month	Treatment
Xizhi Headquarters	2.0 metric tons	Management committee Entrust a qualified removal company to handle
Beitou Factory	2.2 metric tons	Special person to recycle Entrust a qualified removal company to handle

2. General business waste

Axiomtek not only entrusts legal manufacturers to remove and dispose of industrial waste, but also cares about the final disposal method of the manufacturer. Only after reviewing the final disposal process of the manufacturer's waste can we safely approve the appointment.

Axiomtek's waste output in 2022 is approximately 61.07 metric tons, as shown in the figure below. Since Axiomtek is mainly based on SMT/DIP assembly/testing process, the proportion of hazardous industrial waste is relatively low, and the output is about 6.8 tons, accounting for about 10% of the total waste, and the total output of general business waste is about 57.28 tons, accounting for more than 90.0% of the total. Axiomtek produces most of the hazardous industrial waste in the production process is PCB waste. In the future, we will continue to improve the process yield, reduce the output of PCB waste, and achieve the effect of industrial waste reduction.



Axiomtek also listed "1.0% reduction in the proportion of non-recyclable business waste compared with the previous year" as its annual waste reduction target. Monitor the output of non-recyclable waste during the three years as follows. In 2022, there was an increase of 18.73 metric tons compared with 2021. The reason for the continuous increase of the total output is that the production capacity and output quantity increased significantly in 2022, and the waste recycling market was change which most manufacturers no longer recycle plastics.

Year	2020	2021	2022
Total Output (Metric Tons/Year)	33.66	38.55	57.28
Increase/Decrease (Metric Tons/Year)	Benchmark	+4.89	+18.73

III. Adherence to environmental protection regulations

Axiomtek has not been involved in any major violation of environmental laws and regulations since its establishment. Axiomtek's Xizhi headquarters and Beitou factory have introduced ISO 14001 environmental management system to ensure that environmental management is strictly required while pursuing operations. Compliance with local government environmental regulations is the most basic requirement for Axiomtek's environmental management standards. Therefore, we take zero environmental violations as the basic goal of sustainable development. The management strategy includes regular identification of environmental regulations, employee training, and regular monitoring of various environmental indicators to achieve sustainable development.

Management Strategy	Frequency (Years)	Sustainable Development goals	Goal (Annual)	Results (Annual)
Regular		Maintain zero	Number of	Number of
Identification of	\geq 2 times	environmental	environmental	environmental
Regulations		violations	violations in 2022: 0	violations in 2022: 0

Note 7: Statement of Axiomtek Co. Ltd. Social Responsibility Policy

Axiomtek Co., Ltd. is a professional manufacturer of industrial computer products. Since its establishment, it has deeply understood that employees and suppliers are the most important assets in the Company's sustainable development. Therefore, in the process of R&D, manufacturing, testing and sales of the Company's products, it should fulfill its corporate social responsibility and comply with relevant regulations, international standards and customer requirements.

We hereby commit to our overall social responsibility policy as follows:

- > Comply with customer and legal requirements, and safeguard employee human rights.
- Adopt the highest standards of integrity and ethics as the code of conduct for business operations and employees.
- > Ensure the working environment and work safety and aim for zero disasters.
- > Implement green environmental protection policies to achieve sustainable operation.
- > Design and implement a management system that complies with laws and customer requirements, reduce operational risks and continuously improve.

We hereby commit to our labor and human rights policy as follows:

- > No child labor, forced, bonded or involuntary labor.
- Establish a formal and freely chosen employment relationship with workers.
- ▶ Working and rest periods comply with the Labor Standards Act.
- > Salary and benefits paid to employees comply with all applicable laws.
- Treat each employee fairly and respectfully, and do not treat them in inhumane ways such as corporal punishment, threats, insults, or abuse.
- Provide equal employment opportunities without discrimination since race, color, age, gender, sexual orientation, disability, national origin, pregnancy, religion, political affiliation, membership in a society, marriage or other legal norms.
- Respect employees' freedom of speech and association, as well as the right to collective bargaining, establish a channel for grievances, and protect employees from retaliation and threats.
- > Provide safe and hygienic working conditions and premises.
- > Comply with relevant local labor laws, customer specifications, and international standards.

We hereby commit to our environmental policy as follows: (same as ISO14001)

- Environmental Protection Infinity
- Natural Resources Sustainable

We hereby commit to our occupational safety and health policy is: (same as ISO45001).

"Teaching in accordance with the law, communicating and participating, managing risks, and improving continued effectiveness"

We hereby commit to our integrity management policy as follows:

Based on the business philosophy of integrity, transparency and responsibility, the Company should formulate policies based on integrity, and establish a sound corporate governance and risk control mechanism to create a sustainable business environment. The Company conducts publicity and promotes implementation in accordance with the "Rules of Procedure for Adoption of Codes of Ethical Conduct", "Ethical Corporate Management Best Practice Principles", "Operating Procedures and Conduct Principles for Ethical Corporate Management" and other policies approved by the Board of Directors.

President: Huang, Jui-Nan October 1, 2021 Note 8: Supplier audit and evaluation work

Procurement management process

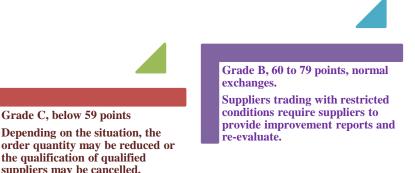
In order to enable raw material suppliers to establish a close working relationship and feedback system with Axiomtek, to improve product quality, and to supply materials required for production in a timely, appropriate and quality manner, to achieve stable quality and reduce costs, all cooperating suppliers must pass the evaluation standards set by Axiomtek's supplier management regulations to ensure that the raw materials can meet the regulatory requirements, and through the supplier's evaluation, regular evaluation mechanism, to manage the supplier's delivery status and quality.



Supplier evaluation/audit

In order to evaluate the quality and added value of suppliers' products and services, Axiomtek conducts supplier evaluations on quality, delivery time and services once a quarter (executed in January, April, July and October), and according to the evaluation results, the level of follow-up contacts with suppliers will be determined. If the supplier's grade is below grade B (inclusive) and above grade C, the relevant unit will draw up an audit list based on the score at the quality meeting. The purchasing department confirms the audit schedule with the suppliers according to the list, and cooperates with QC, engineering, QA and other departments to conduct on-site audits and re-evaluate the suppliers.

Judgment and handling of evaluation levels



Grade A, above 80 points, increase the purchasing ratio. **Priority purchase object for** general normal purchase

Depending on the situation, the

order quantity may be reduced or the qualification of qualified suppliers may be cancelled.

Conduct supplier risk assessments when necessary and propose improvement measures as needed.

Note 9: Climate-Related Information

Item	Implementation Status
1. Describe the Board of	1. To assist the Board of Directors to continue to promote risk assessment and
Directors' and	countermeasures in all aspects of corporate environmental, social and
management's	corporate governance, and to implement the purpose of sustainable
oversight and	management, the Company approved the establishment of "Sustainable
governance of	Development Committee" (Note3) on February 25, 2021 by the Board of
climate-related risks	Directors, and set up environmental sustainability, corporate social
and opportunities.	responsibility (CSR), corporate governance, integrity management and risk
	management and other working teams, responsible for promoting
	sustainable business operations. The "Sustainable Development Committee"
	is chaired by the general manager, and each working group leader is
	appointed by the general manager, and the HR unit serves as the designated
	unit, responsible for the proposal and implementation of sustainable
	development policies, systems or related management guidelines and
	specific promotion plans.
	2. Each working team of the "Sustainable Development Committee" regularly
	reports to the Board of Directors on its operational results (including the
	communication with stakeholders), as well as issues of concern to
	stakeholders, specific promotion plans and implementation status. In the
	next year, the Sustainability Report will be completed and placed on the
	Company's website for stakeholders to view. On October 27, 2022, the
	relevant handling situation was reported to the Board of Directors, and the
	Board of Directors listened to the report of the management team (including the ESC report), they evaluate and supervise the management policy.
	the ESG report), they evaluate and supervise the management policy, strategy and target formulation and review measures reported by the
	management, regularly review the progress of the strategy, and urge the
	management, regularly review the progress of the strategy, and trge the management team to make adjustments.
	management team to make aujustments.
2. Describe how the	Based on the principle of materiality, the Company conducts risk assessments
identified climate	on environmental, social and corporate governance issues related to the
risks and	Company's operations and formulates relevant risk management policies or
opportunities affect	strategies.
the business, strategy,	The main risk assessment items of climate change are disaster prevention,
and finances of the	climate change, and the risk of non-compliance with environmental protection,
business (short,	climate and other international regulations and agreements. The risk
medium, and long	management policies adopted are:
term).	1. The carbon neutrality schedule and requirements of various countries have
	become a topic of concern for domestic enterprises. Since the relevant laws,
	schedules and requirements at home and abroad have not yet been fully
	finalized, the Company will continue to pay attention to them and complete
	relevant operations on the premise of meeting the domestic and foreign
	schedule planning.
	2. Regularly assess whether the relevant natural disaster insurance amount is sufficient.
	Sumclent.
	Greenhouse Gas (carbon) Management to net zero emission planning
	Phase 1: 2022~2023 Greenhouse Gas Management
	2023 Planning Carbon Footprint Certification
	1. Through carbon inventory, carbon reduction is added to the planning,
	process, and product design of new factories to reduce the carbon emissions
	of sold products.
	2. Obtained inventory certification in 2022.
	-

Item	Implementation Status
	 Phase 2: 2024~2025 greenhouse gas reduction/target setting 2025 Set Science Based Targets (SBT) and apply for recognition from the Science based targets initiative (SBTi) 1. Target temperature rise below 1.5 °C 2. SBTi certification: commitment to a carbon reduction target of 5-15 years (estimated investment resources) 3. Internal carbon pricing, allowing "carbon reduction to follow and all employees to participate" 4. Emphasize the role of upstream and downstream reduction Phase 3: 2026~2030 carbon neutrality Complete group verification in 2029 1. After implementing all carbon reduction measures, there is still zero carbon emissions 2. Purchase carbon rights or obtain renewable energy 3. Purchase and construction of new renewable energy equipment
3. Describe the financial impact of extreme weather events and transformative actions.	The Company plans to formulate SBTs and conduct financial impact assessments of extreme climate events and transformation actions from 2024, in order to formulate transformation plans for managing climate-related risks.
4. Describe how climate risk identification, assessment, and management processes are integrated into the overall risk management system.	The Company has formulated "Risk Management Policy and Procedure" and "Risk Management Best Practice Principle" to manage various risks that may affect the achievement of the Company's objectives through a sound risk management framework, and to integrate risk management into operational activities and daily management processes.
5. If scenario analysis is used to assess resilience to climate change risks, the scenarios, parameters, assumptions, analysis factors and major financial impacts used should be described.	The Company plans to formulate SBTs and conduct financial impact assessments of extreme climate events and transformation actions from 2024, in order to formulate transformation plans for managing climate-related risks.
6. If there is a transition plan for managing climate-related risks, describe the content of the plan, and the indicators and targets used to identify and manage physical risks and transition risks.	The Company plans to formulate SBTs and conduct financial impact assessments of extreme climate events and transformation actions from 2024, in order to formulate transformation plans for managing climate-related risks.

Item	Implementation Status
7. If internal carbon pricing is used as a planning tool, the basis for setting the price should be stated.	The Company plans to formulate SBTs and conduct financial impact assessments of extreme climate events and transformation actions from 2024, in order to formulate transformation plans for managing climate-related risks.
8. If climate-related targets have been set, the activities covered, the scope of greenhouse gas emissions, the planning horizon, and the progress achieved each year should be specified. If carbon credits or renewable energy certificates (RECs) are used to achieve relevant targets, the source and quantity of carbon credits or RECs to be offset should be specified.	Axiomtek has been conducting the ISO14064 greenhouse gas inventory operation under the overall planning of the environmental team since 2015. The operational boundary of the inventory includes direct greenhouse gas emission sources (Scope 1), energy indirect greenhouse gas emission sources (Scope 2), and other indirect greenhouse gas emission sources (Scope 3). For the items covered, please refer to Note 6 Greenhouse gas inventory, corporate energy conservation and carbon reduction and greenhouse gas reduction strategies of Promotion of Sustainable Development – Implementation Status and Deviations from the Sustainable Development Best Practice Principles for TWSE/TPEx Listed Companies and the Reasons of the Annual Report.
9. Greenhouse gas inventory and assurance status.	The Company's capital is less than NT\$5 billion. According to the schedule plan of the minimum required disclosure under the Sustainable Development Roadmap for TWSE/TPEx Listed Companies, the Company should be completed the inventory for the parent company only in 2026. The Company completed the inventory for the parent company only in 2011 and obtained the verification opinion statement from BSI Taiwan Branch on February 23, 2023. Please refer to the following explanation of "Greenhouse Gas Inventory and assurance status " for the relevant greenhouse gas inventory, assurance status and the complete confirmation opinion.

Basic information of the company	Minimum required disclosure under the Sustainable
□Capital of NT\$10 billion or more, iron and steel	Development Roadmap for TWSE/TPEx Listed
industry, or cement industry	Companies:
□Capital of NT\$5 billion or more but less than	□Inventory for parent company only
NT\$10 billion	□Inventory for all consolidated entities
■Capital of less than NT\$5 billion	□Assurance for parent company only
	□Assurance for all consolidated entities

Scope 1	Total Emissions (Metric tons CO2e)	Intensity (Metric tons CO2e / NT\$ 1 million)	Assurance Body	Description of Assurance Status
Parent	100.0613	0.0197		Please refer to item 7
Subsidiaries			BSI Taiwan Branch	of the explanation for Greenhouse gas
Total	100.0613	0.0197	Drahen	inventory and assurance status.
Scope 2	Total Emissions (Metric tons CO2e)	Intensity (Metric tons CO2e / NT\$ 1 million)	Assurance Body	Description of Assurance Status
Parent	1,495.2258	0.2942		Please refer to item 7
Subsidiaries			BSI Taiwan Branch	of the explanation for Greenhouse gas
Total	1,495.2258	0.0197	Branch	inventory and assurance status.
Scope 3	Total Emissions (Metric tons CO2e)	Intensity (Metric tons CO2e / NT\$ 1 million)	Assurance Body	Description of Assurance Status
Parent	320.0350	0.0630		Please refer to item 7
Subsidiaries			BSI Taiwan Branch	of the explanation for Greenhouse gas inventory and assurance status.
Total	320.0350	0.0197		

Instructions for Completing the Table:

- 1. Scope 1 and Scope 2 information in this table shall be disclosed according to the schedule prescribed in the order issued under Article 10, paragraph 2 of the Regulations. Scope 3 information may be voluntarily disclosed by the business.
- 2. The company may conduct the greenhouse gas inventory in accordance with the following standards:
 - (1) The Greenhouse Gas Protocol (GHG Protocol).
 - (2) ISO 14064-1 issued by the International Organization for Standardization.
- 3. The assurance body shall meet the provisions regarding assurance of sustainability reports prescribed by the TWSE and the TPEx.
- 4. The information for subsidiaries may be reported individually, or in aggregate (e.g., by country or by region), or on a consolidated basis.
- 5. The intensity of greenhouse gas emissions may be calculated per unit of product/service or revenue, but at least the data calculated in terms of revenue (NT\$ 1 million) should be disclosed (Note 2).
- 6. The proportion of total emissions from operating sites or subsidiaries not included in the inventory calculation shall not be more than 5%. "Total emissions" above means the quantity of emissions calculated according to the mandatory inventory scope referred to in point 1 of these Instructions for Completing the Table.

- 7. The description of assurance status shall summarize the content of the assurance report of the assurance body, and the complete assurance opinion shall be appended to the annual report:
 - (1) Verification Institution: in order to improve the credibility of greenhouse gas inventory information and reports and improve data quality, the Company commissioned a third-party impartial unit, BSI Taiwan Branch to inspect the greenhouse gas inventory data.
 - (2) Period of Report: the reporting period is from January 1, 2021 to December 31, 2021, with inventory once a year.
 - (3) Organizational boundaries: refer to the ISO 14064-1:2018 standard and the requirements of the World Council for Sustainable Development/World Resources Institute (WBCSD/WRI) Greenhouse Gas Inventory Protocol, and use the operational control method within the scope of the Company's geographical boundaries Definition, for the setting of organizational emission boundaries, this time, the direct and indirect emission sources in "Axiomtek headquarters, Beitou factory and Taichung office" are identified.
 - (4) Scope of inventory: the scope of the inventory includes all management processes and facilities at the organizational boundary, employee rest areas, office areas, production lines, warehouses and waste storage areas, etc.
 - (5) The verification operation follows the guidelines: ISO 14064-1: 2018, ISO 14064-3: 2006 and greenhouse gas inventory management procedures.
 - (6) Substantial threshold: The substantive threshold of the company's greenhouse gas inventory is 3%.
 - (7) Verification assurance level: Assurance level of the verification statement, the direct and energy indirect shall adopt the reasonable assurance level, and the other indirect shall adopt the limited assurance level.
 - (8) Format of the report: according to the content requirements of "ISO 14064-1:2018" for the greenhouse gas report.

bsi. Opinion Statement



Greenhouse Gas Emissions

Verification Opinion Statement

This is to verify that: Axiomtek Co., Ltd.

8F. No. 55, Nanxing Rd. Xizhi Dist. New Taipei City 221026 Taiwan 艾訊股份有限公司 臺灣 新北市 沙止區 南與路 55 號 8 樓 221026

Holds Statement No:

GHGEV 782055

Verification opinion statement

As a result of carrying out verification procedures in accordance with ISO 14064-3:2006, it is the opinion of BSI with reasonable assurance that:

- The Greenhouse Gas Emissions with Axiomtek Co., Ltd. for the period from 2021-01-01 to 2021-12-31 was verified, including direct greenhouse gas emissions 100.061 tonnes of CO₂ equivalent and indirect greenhouse gas emissions from imported energy 1,495.226 tonnes of CO₂ equivalent.
- No material misstatements for the period from 2021-01-01 to 2021-12-31 Greenhouse Gas Emissions calculation were revealed.
- Data quality was considered acceptable in meeting the principles as set out in ISO 14064-1:2018.
- The emission factor for electricity of year 2021 is 0.509 kgCO₂ per kWh.

The other selected indirect GHG emissions listed in the attached table on the next page were also reported and thus verified with limited assurance, and data quality was not considered unacceptable in meeting the principles as set out in ISO 14064-1: 2018.

For and on behalf of BSI:

Originally Issue: 2023-02-23

Managing Director BSI Taiwan, Peter Pu

Latest Issue: 2023-02-23

Page: 1 of 3

...making excellence a habit."

The British Standards Institution is Independent to the above named client and has no financial interest in the above named client. This Opinion Statement has been prepared for the above named client only for the purposes of verifying its statements relating to its carbon emissions more particularly described in the scope. It was not prepared for any other purpose. The British Standards institution will not, in providing this Opinion Statement, accept or assume responsibility (legal or otherwise) or accept lability for or in connection with any other purpose for which it may be used or to any person by whom the Opinion Statement may be read. This Opinion Statement is prepared on the basis of review by The British Standards Institution of information presented to it by the above named client. The review does not extend beyond such information and is solely based on it. In performing such review, The British Standards Institution has assumed that all such information is complete and accurate. Any queries that may arise by virtue of this Opinion Statement or matters relating to it should be addressed to the above name client only.

it should be addressed to the above name client only. Taiwan Headquarters: 2nd Floor, No. 37, Ji-Hu Rd., Nei-Hu Dist., Taipei 114, Taiwan, R.O.C. 851 Taiwan is a subsidiary of British Standards Institution.

GHGEV 782055 Statement No:

Location

Verification Information

The greenhouse gas emissions information reported by the organization for the period from 2021-01-01 to 2021-12-31 is as follows:

Category 1: Direct GHG emissions and removals			
	100.061 0.0000		
	7.0743		
	3.6329		
	89.3541		
N/A	-		
	0.0000		
ergy	1,495.226		
location-based approach	1,495.2258		
n, N/A			
on	10.980		
Includes only domestic land transportation of all imported electrical parts			
Includes transportation of all finished goods	4,7791		
NS			
NS			
Includes airplane and high speed rail transportation	4.5963		
Category 4: indirect GHG emissions from products used by organization			
Incudes imported electricity only	259.0941		
NS			
Solid waste only	49.9605		
NS			
d NS			
	ergy location-based approach n, N/A n, N/A n n n, N/A n n n n n n n n n n n n n n n n n n n		

* NS: Non significant; N/A: Non available.

Originally Issue: 2023-02-23

Latest Issue: 2023-02-23

Page: 2 of 3

The British Standards Institution is independent to the above named client and has no financial interest in the above named client. This Opinion Statement has been prepared for the above named client only for the purposes of verifying its statements relating to its carbon emissions more particularly described in the scope. It was not prepared for any other purpose. The British Standards institution will not, in providing this Opinion Statement, accept or assume responsibility (legal or otherwise) or accept liability for or in connection with any other purpose for which it may be used or to any person by whom the Opinion Statement may be read. This Opinion Statement is prepared on the basis of review by The British Standards Institution of information presented to it, by the above named client, The review does not extend beyond such information and is solely based on it. In performing such review, The British Standards Institution has assumed that all such information is complete and accurate. Any queries that may arise by virtue of this Opinion Statement or matters relating to it should be addressed to the above name client only. Tawan Headquarters: 2nd Fluor, No. 37, Ji-Hu Rd., Nei-Hu Dist., Taipei 114, Taiwan, R.O.C. BSI Taiwan is a subsidiary of British Standards Institution.

Statement No: GHGEV 782055

The total emissions were verified in selected branches and representative offices, including but not limited to the following:

Location	Verification Information		
Axiomtek Co., Ltd. 8F. No. 55, Nanxing Rd. Xizhi Dist. New Taipei City 221026 Taiwan 艾訊股份有限公司 臺灣 新北市 汐止區	The Greenhouse Gas Emissions with Axiomtek Co., Ltd. for the period from 2021-01-01 to 2021-12-31 was verified, including direct greenhouse gas emissions 100.061 tonnes of CO ₂ equivalent and indirect greenhouse gas emissions from imported energy 1,495.226 tonnes of CO ₂ equivalent.		
南興路 55 號 8 樓 221026			

The detailed information of organizational boundaries within verification scope are as the following:

名稱	地址
汐止總部	新北市沙止医南興路 51號2樓、3樓、4樓、8樓
	新北市沙止區南興路 53號2樓、3樓、4樓、8樓
	新北市汐止區南興路 55號2樓、3樓、4樓、6樓、8樓
	新北市沙止區南興路 57號2樓、3樓、4樓、6樓、8樓
北投工廠	台北市北投區公館路 432 號 1 樓、2 樓、3 樓、4 樓、5 樓
	台北市北投區公館路 432-1 號 3 樓
台中辦公室	台中市西屯區市政路 500 號 18 樓之 6

Originally Issue: 2023-02-23

Latest Issue: 2023-02-23

Page: 3 of 3

The British Standards Institution is independent to the above named client and has no financial interest in the above named client. This Opinion Statement has been prepared for the above named client only for the purposes of verifying its statements relating to its carbon emissions more particularly described in the scope. It was not prepared for any other purpose. The British Standards institution will not, in providing this Opinion Statement, accept or assume responsibility (legal or otherwise) or accept liability for or in connection with any other purpose for which it may be used or to any person by whom the Opinion Statement may be read. This Opinion Statement is prepared on the basis of review by The British Standards Institution of information presented to it by the above named client. The review does not extend beyond such information and is solely based on it. In performing such review, The British Standards Institution has assumed that all such information is complete and accurate. Any queries that may arise by virtue of this Opinion Statement or matters relating to it should be addressed to the above name client only.

It should be addressed to the above name client only. Talwan Headquarters: 2nd Floor, No. 37, Ji-Hu Rd., Nei-Hu Dist., Talpei 114, Talwan, R.O.C. BSI Talwan is a subsidiary of British Standards Institution.

ŝ.

(6) Ethical Corporate Management – Implementation Status and Deviations from the Ethical Corporate Management Best Practice Principles for TWSE/TPEx Listed Companies and the Reasons

Evaluation Item			Deviations from the Ethical Corporate Management Best Practice		
		No		Summary Description	Principles for TWSE/TPEx Listed Companies and the Reasons
 Establishment of ethical corporate management policies and programs Does the Company have an ethical corporate management policy approved by its Board of Directors, and bylaws and publicly available documents addressing its corporate conduct and ethics policy and measures, and commitment regarding implementation of such policy from the Board of Directors and the top management team? Whether the Company has established an assessment mechanism for the risk of unethical conduct; regularly analyzes and evaluates, within a business context, the business activities with a higher risk of unethical conduct; has formulated a program to prevent unethical conduct with a scope no less than the activities prescribed in Article 7, paragraph 2 of the Ethical Corporate Management Best Practice Principles for TWSE/TPE Listed Companies? Does the Company clearly set out the operating procedures, behavior guidelines, and punishment and appeal system for violations in the unethical conduct prevention program, implement it, and regularly review and revise the plan? 	v		(1) (2)	In order to establish a corporate culture of integrity management and sound development, and to engage in business activities based on the principles of fairness, honesty, trustworthiness, and transparency, the Board of Directors has adopted the "Ethical Corporate Management Best Practice Principles" and "Operating Procedures and Conduct Principles for Ethical Corporate Management" to express the policies and practices of integrity management. Applicable objects include Directors, supervisors, managerial officers, employees, assignees, and persons with substantial control capabilities of the Company and Group organizations, and actively implement the commitment to the integrity management policy. The Company has established the "Operating Procedures and Conduct Principles for Ethical Corporate Management" to clearly define dishonest behaviors and benefits and related preventive measures, and actively prevent untrustworthy behavior, and set up the "Rules of Procedure for informing of Illegal, Unethical or Unseemly Conduct" to launch the system for internal/external reporting of such behaviors and how they are managed. Every year when the internal control self-assessment is conducted, the validity of the design and implementation is re-examined to implement the "Rules of Procedure for Adoption of Codes of Ethical Conduct" and "Ethical Corporate Management Best Practice Principles" established by the Company. The Company has formulated the "Operating Procedures and Conduct" and "Ethical Corporate Management Best Practice Principles" established by the Company. The Company has formulated the "Operating Procedures and Conduct" principles for Ethical Corporate Management" to specify operating procedures, behavioral guidelines, punishment, and appeal systems for violations, etc., to implement the integrity management policy. The Company always pays attention to the development	None

Evaluation Item			Deviations from the Ethical	
			Corporate Management Best Practice Principles for	
		No	Summary Description	TWSE/TPEx Listed Companies and the Reasons
2 Ethical Management Duration			 of relevant standards for integrity management at home and abroad, and encourages Directors, managerial officers, and employees to make suggestions, regularly review and improve the Company's integrity management policies and measures to promote the effectiveness of the Company's Directors, managerial officers, servants, or persons with substantial control of the Company are strictly forbidden to directly, or indirectly, provide or accept any illegitimate interests or make other violations of integrity, or lawlessness or breach of fiduciary duty. (5) The employees of the Company are self-disciplined in the principle of honesty and integrity, honestly treating customers, investors, colleagues, suppliers, and adhering strictly to the rule of not accepting any improper gifts and hospitality. (6) The Company has established the "Axiomtek Co., Ltd. Rules of Procedure for Adoption of Codes of Ethical Conduct" to guide the Company's Directors, managerial officers, and all employees in complying with ethical standards. 	
 2. Ethical Management Practice (1) Does the Company assess the ethics records of those it has business relationships with and include ethical conduct related clauses in the business contracts? (2) Has the Company set up a dedicated unit to promote ethical corporate management under the board of directors, and does it regularly (at least once a year) report to the board of directors on its ethical corporate management policy and program to prevent 	V		The Company has established an "Ethical Corporate Management Best Practice Principles" which requires a contract with its agents, suppliers, customers or other business transactions, and its content should include compliance with the integrity management policy and the transaction of the relatives, such as dishonest behavior. The terms of the contract may be terminated or terminated at any time. The Company requires major suppliers to sign the "Axiomtek Integrity Commitment Letter" to establish a pure and honest long-term trading relationship, and jointly pursue the sustainable growth of the performance of both parties. The Company has established the "Ethical Corporate Management Best Practice Principles" for the management of integrity in business operations. The CEO Office as the dedicated unit to be responsible for the formulation of the integrity management policy and prevention plan, and report to the Board of Directors on a regular basis once a year.	None

Evaluation Item			Deviations from the Ethical Corporate Management Best Practice	
		No	Summary Description	Principles for TWSE/TPEx Listed Companies and the Reasons
unethical conduct and monitor their implementation?				
(3) Has the Company established policies to prevent conflict of interests, provided appropriate communication and complaint channels, and properly implemented such policies?	V		The Company has established "Axiomtek Co., Ltd. Operating Procedures and Conduct Principles for Ethical Corporate Management" to provide guidance on the conduct of employees of the Company in the execution of their business in the event of a situation of conflict of interest. If the Directors or their legal representatives have a stake in the motions set forth by the Board of Directors, they shall disclose the nature of their interest and not be included in the related discussion or vote on the said motion or represent other Directors in exercising their voting rights.	
 (4) Does the Company have effective accounting and internal control systems in place to enforce ethical corporate management? Does the internal audit unit follow the results of unethical conduct risk assessments and devise audit plans to audit compliance with the systems to prevent unethical conduct or hire outside accountants to perform the audits? 	V		The Company has established an "Ethical Corporate Management Best Practice Principles" to establish an effective accounting system and internal control system and should review it at any time to ensure that the design and implementation of the system continues to be effective. The internal auditing unit of the Company regularly checks the compliance of the system of the preceding paragraph and submits an audit report to the Board of Directors.	
(5) Does the Company provide internal and external ethical corporate management training programs on a regular basis?	V		The Company has established an "Ethical Corporate Management Best Practice Principles". The Chairman, general manager or senior management of the Company shall regularly communicate the importance of integrity to the Directors, servants and assignees Integrity, enthusiasm and innovation are the core values of the Company. The Company regularly organizes education, training and promotion for Directors, managerial officers, servants, assignees, and substantive controllers to fully understand the Company's determination, policies, preventive measures and violations of dishonest behavior. In 2022, internal and external education training (including compliance with integrity management, accounting system and internal control and other related courses) related to the integrity management issue was held for 202 people, totaling 325 hours.	

Evaluation Item			Deviations from the Ethical Corporate Management Best Practice	
	Yes	No	Summary Description	Principles for TWSE/TPEx Listed Companies and the Reasons
 3. Implementation of Complaint Procedures (1) Has the Company established specific whistle-blowing and reward procedures, set up conveniently accessible whistle-blowing channels, and appointed appropriate personnel specifically responsible for handling complaints received from whistleblowers? 	V		The Company has established the "Rules of Procedure for informing of Illegal, Unethical or Unseemly Conduct". The feedback / reporting can be sent via the channel on the Company's website. All interested parties can report by phone, email, or report. Information received is categorized accordingly and followed through by dedicated staff.	
(2) Has the Company established standard operation procedures for investigating the complaints received, follow-up measures taken after investigation, and mechanisms ensuring such complaints are handled in a confidential manner?	V		The Company has established the "Rules of Procedure for informing of Illegal, Unethical or Unseemly Conduct". It will provide confidentiality and protection for the whistleblower and the contents of the report. It will clearly communicate the investigation procedure and the investigation results.	None
(3) Has the Company adopted proper measures to protect whistleblowers from retaliation for filing complaints?	v		The Company will provide confidentiality and protection for the whistleblower and the content of the report. The personnel involved in the investigation of the reported case shall not disclose it without authorization, so as to avoid unfair treatment, retaliation or threat.	
 4. Strengthening Information Disclosure (1) Does the Company disclose its ethical corporate management policies and the results of their implementation on its website and the Market Observation Post System(MOPS)? 	v		Post the "Ethical Corporate Management Best Practice Principles" and "Rules of Procedure for informing of Illegal, Unethical or Unseemly Conduct" on the Company website and Market Observation Post System.	None

5. If the Company has adopted its own ethical corporate management best practice principles based on the Ethical Corporate Management Best Practice Principles for TWSE/TPEx Listed Companies, please describe any deviations between the principles and their implementation:

In order to establish a corporate culture of business integrity and sound development of business integrity, the Company has established an "Ethical Corporate Management Best Practice Principles" to be disclosed on the websites of the Company but with no regular advocacy. The Company has long upheld a business philosophy of integrity, fairness, transparency, and self-discipline, establishing good corporate governance and risk control mechanism to ensure sustainable development of the Company.

	Evaluation Item			Implementation Status (Note 1)	Deviations from the Ethical Corporate Management Bes Practice
		Yes	No	Summary Description	Principles for TWSE/TPEx Listed Companie and the Reasons
				er understanding of the status of operation of the	
	porate management policies (e.g., t practice principles):	, the c	compa	any's reviewing and amending of its ethical corpo	orate management
(1)	In order to enable new emplo measures and violations of d	lishon	lest b	lly understand the Company's determination, po behavior, the Company plans to strengthen the	-
(2)	various business activities, s Procedures and Conduct Princ	oing hould iples	busir alsc for E	hess transactions, in addition to engaging with b comply with the Company's "Axiomtek Co thical Corporate Management". They should also ne to report on the Company's colleagues who v	., Ltd. Operating be informed that
(3)	 laws and regulations to form b. Regularly analyze and evalue prevent dishonest behavior guidelines related to work a c. Plan the internal organizat check-and-balance mechanic scope. d. Promotion and coordination e. Plan the reporting system to f. Assist the Board of Director 	y and nulate thate the s bas nd bu ion, o ion, o ism fo of int ensur rs and	ethic relevies relevi relevies relevies relevies	cal values into the Company's business strategy a vant anti-fraud measures to ensure integrity in busics of dishonest behavior in the business area and the in this and formulate standard operating procedures within each plan. ization, and responsibility, and install a mutual siness activities with a higher risk of dishonesty w	siness. formulate plans to tres and behavior I supervision and vithin the business eventive measures
(4)	 evaluate and follow related The implementation of the Cor a. Law Compliance: The legal monthly financial law colucility colleagues should pay attend dishonest behavior and dam the Company's intellectual b. Education Training: In 20 integrity management, according to the core of the	busin npan l affai umn tion t nage prope 022,	ess p y's in irs un of ele to wh to the erty ri interr	rocesses and prepare reports. mplementation of the integrity management policy it promotes the promotion and education of all of ectronic newsletter, various laws, and regulation en performing business, honest business operation interests of interested parties, and confidential ghts, etc. are announced. hal and external education training (including stem and internal control and other related courses	in 2022: colleagues. In the ns, matters those ons, prohibition of ty obligations for compliance with
	c. Whistleblower system and dishonest behavior in 2022.d. The chief executive office of the system of the syste	l whi of the	stlebl unit	For 202 people, totaling 325 hours. Nower protection: There are no reports of illegate responsible for integrity management has reported e 2022 Integrity management code and the expect	ed to the Board of

Note 1: Regardless of whether "Yes" or "No" is ticked regarding the implementation status, an explanation should still be provided in in the explanation column for each item.

- (7) Please disclose the method to access to the Company's Corporate Governance Best Practice Principles and related rules and regulations, if any: The Company has formulated the "Ethical Corporate Management Best Practice Principles" and related regulations, posted on public information sites, and it can be inquired on the Market Observation Post System (URL: <u>https://mops.twse.com.tw/mops/web/t100sb04_1</u>) or the "Corporate Governance Zone" of the Company's website. (URL: <u>https://www.axiomtek.com/Default.aspx?MenuId=AboutUs&ItemId=841&C= Corporate</u> + Governance)
- (8) Other information enabling better understanding of the Company's corporate governance: Please refer to the Market Observation Post System: <u>https://mops.twse.com.tw/mops/web/index</u>

- (9) The Implementation of the Internal Control System
 - A. Statement of Internal Control System:

Axiomtek Co., Ltd. Statement of Internal Control System

February 23, 2023

Based on the result of a self-assessment, Axiomtek Co., Ltd. (Axiomtek) States the following with regard to its internal control system during the year 2022:

- I. The Company is fully aware that the Board of Directors and the management are responsible for the establishment, implementation, and maintenance of the internal control system and it is established accordingly. The purpose of establishing the internal control system is to reasonably ensure the fulfillment of operation effect and efficiency (including profit, performance, and protection of assets safety), financial report reliability, and compliance.
- II. The internal control system is designed with inherent limitations. No matter how perfect the internal control system is, it can only provide a reasonable assurance to the fulfillment of the three objectives referred to above. Moreover, the effectiveness of the internal control system could be affected by the changes of environment and circumstances. The Company's internal control system is designed with a self-monitoring mechanism; therefore, corrective actions will be activated upon identifying any nonconformity.
- III. The Company has assessed the effectiveness of the internal control system design and implementation in accordance with the criteria provided in the "Regulations Governing the Establishment of Internal Control Systems by Public Companies" (hereinafter referred to as "the Regulations"). The criteria defined in "the Regulations" include five elements depending on the management control process: (1) environment control, (2) risk assessment, (3) control process, (4) information and communication, and (5) supervision. Each of the five elements is then divided into a sub-category. Please refer to the "Operations Guide".
- IV. The Company has implemented the criteria of the internal control system referred to above to evaluate the effectiveness of internal control system design and implementation.
- V. The Company based on the assessment result referred to above have concluded that the internal control system (including the supervision and management over the subsidiaries) on December 31, 2022 is reasonably effective in achieving the objectives of operation effect and efficiency, financial report reliability, and compliance with related regulations.
- VI. This statement will be a key content in the Company's annual report and public documents. For public access. Any false and concealment of the published contents referred to above involves the liability illustrated in Article 20, Article 32, Article 171, and Article 174 of the Securities and Exchange Act.
- VII. The Statement of Internal Control System was approved by the Board of Directors on February 23, 2023 with all the 7 attending Directors all affirming the contents of this statement.

Axiomtek Co., Ltd. Chairman of the Board: Yang, Yu-Te President: Huang, Jui-Nan

- B. The internal control audit report issued by the CPA commissioned to conduct an internal control audit, if any: None
- (10) Punishment of the Company or its internal personnel in accordance with law, the Company's punishment of its internal personnel for violating internal control system regulations, main deficiencies, and improvements during the most recent year and up to the date of publication of this annual report: None.
- (11) Major Resolutions of Shareholders' Meeting and Board Meetings in the most recent year and up to the date of printing of the Annual Report:

	Major Resolutions of Shareholders' Meeting	Implementation Situation
202 (1) (2)	2 Shareholders' Meeting held on May 24, 2022: 2021 Business Report and Financial Statements 2021 Profit Distribution	August 20, 2022 has been set as the record date and a cash dividends of NT\$3.04328605 per share was distributed on
(3)	Revision of partial Articles in the "Operating Procedures for Acquisition and Disposal of Assets"	September 16, 2022. It has been operated according to the revised procedures.
(4)	Release of the Prohibition on Directors from Participation in Competitive Business	The Directors concurrently assumes the positions in other companies according to the content of the release of the competition prohibition.

	Major Resolutions of Board of Directors
Boa	rd of Directors held on March 23, 2023
(1)	Approve the proposals provided by the Remuneration Committee.
(2)	Revision of partial Articles in the "Rules of Procedures for Shareholders meeting".
Boa	rd of Directors held on February 23, 2023
(1)	2022 Remuneration Distribution to Employees and Directors.
(2)	2022 Business Report and Financial Statements (including Parent Company Only and
	Consolidated Financial Statements) of the Company.
(3)	2022 Profit Distribution.
(4)	Issuance of new shares by converting capital surplus into capital.
(5)	Effectiveness of 2022 internal control systems and statement of internal control system.
(6)	Set a capital increase base date for employees to exercise employee stock options and issue
	new shares.
(7)	Revision of the "Internal Control System" and "Internal Audit Implementation Rules"
(8)	2023 business plan.
(9)	Revision of partial Articles in the "Corporate Governance Best Practice Principles".
(10)	Revision of partial Articles in the "Sustainable Development Best Practice Principles".
(11)	Revision of partial Articles in the "Rules Governing Financial and Business Matters Between
	this Corporation and its Affiliated Enterprises" and renamed it as "Rules Governing Financial
	and Business Matters Between this Corporation and its Related Parties".
(12)	Revision of partial Articles in the "Articles of Incorporation".
(13)	Revision of partial Articles in the "Rules of Procedures for Shareholders meeting".
(14)	Change of CPA matters

- (14) Change of CPA matters
- (15) General principles for formulating the Company's policy on pre-approved non assured services.

Major Resolutions of Board of Directors

(16) Approve the proposals provided by the Nomination Committee.

- (17) Approve the proposals provided by the Remuneration Committee.
- (18) Release the prohibition on Directors from participation in competitive business.
- (19) Approve the proposal for convening the 2023 Shareholders meeting.

Board of Directors held on October 27, 2022

- (1) 2022Q3 Consolidated Financial Statements.
- (2) Set a capital increase base date for employees to exercise employee stock options and issue new shares.
- (3) 2023 Internal Audit Plan
- (4) Reaffirm the Company and Mega Bank to renew the application for an unsecured comprehensive credit line of NTD\$0.15 billion.
- (5) Recognize the Company and E.Sun Bank to renew the application for an unsecured comprehensive and medium-term credit line of TWD 250 million and a derivative financial product exposure limit of USD 500,000.
- (6) Recognize the Company and Hua Nan Bank to renew the application for TWD 150 million and derivative financial product trading quota of USD 400,000.
- (7) Recognize the Company to apply to HSBC (Taiwan) Commercial Bank for a short-term credit line of USD 10 million and a foreign exchange line of USD 40,000.
- (8) Revision of partial Articles in the "Rules of Procedure for Board of directors meeting".
- (9) Revision of partial Articles in the "Operating Procedures for Handling Material Inside Information".
- (10) Formulation of "Management Best practice Principles".
- (11) Revision of partial Articles in the "Management Policy and Procedure".
- (12) Approve the proposals provided by the Remuneration Committee.

Board of Directors held on July 28, 2022

- (1) 2022Q2 Consolidated Financial Statements.
- (2) Audit supervisor adjustment.
- (3) Cancellation of the endorsement guarantee for the German subsidiary.
- (4) The Company regularly (at least once a year) evaluates the independence and competence of the certified public accountant every year.
- (5) 2022 and 2023 PwC Audit fee Adjustment.
- (6) Set a capital increase base date for employees to exercise employee stock options and issue new shares.
- (7) Revision of partial Articles in the "Corporate Governance best practice principles".
- (8) Revision of Articles in the "Operating Procedures for Handling Material Inside Information".
- (9) Recognize the Company's contract renewal with the Far Eastern Bank for NTD loan.
- (10) Recognize the Company to apply to Yuanta Bank for NTD loan.
- (11) Approve the proposals provided by the Nomination Committee.
- (12) Approve the proposals provided by the Remuneration Committee.

Board of Directors held on April 28, 2022

- (1) 2022Q1 Consolidated Financial Statements.
- (2) Proposed renewal of the contract with the Taishin Bank for the application of NTD loans and derivative financial commodity transactions.

Board of Directors held on March 24, 2022

Approve the proposals provided by the Remuneration Committee.

Major Resolutions of Board of Directors

Board of Directors held on February 25, 2022

- (1) 2021 Remuneration Distribution to Employees and Directors.
- (2) 2021 Business Report and Financial Statements (including Parent Company Only and Consolidated Financial Statements) of the Company.
- (3) 2021 Profit Distribution.
- (4) Effectiveness of 2021 internal control systems and statement of internal control system.
- (5) Set the base date for capital increase of employee stock option exercising and bondholders to apply for conversion of corporate bonds to convert new shares.
- (6) Revision of the "Internal Control System" and "Internal Audit Implementation Rules"
- (7) 2022 business plan.
- (8) Revision of partial Articles in the "Corporate Governance Best Practice Principles".
- (9) Revision of partial Articles in the "Corporate Social Responsibility Best Practice Principles" and renamed it as "Sustainable Development Best Practice Principles".
- (10) Revision of partial Articles in the "Operating Procedures for Acquisition and Disposal of Assets".
- (11) Proposed renewal of the contract with Citi (Taiwan) Commercial Bank for an unsecured comprehensive credit line of USD\$12.8 million and a foreign exchange and derivative financial product transaction line of USD\$200,000.
- (12) The Company intends to provide an endorsement guarantee for the U.S. subsidiary, AXIOM TECHNOLOGY, INC. U.S.A. to apply to Citi (Taiwan) Commercial Bank for a comprehensive credit line of USD\$2 million.
- (13) Xizhi new factory decoration
- (14) Approve the proposals provided by the Nomination Committee.
- (15) Approve the proposals provided by the Remuneration Committee.
- (16) Release the prohibition on Directors from participation in competitive business.
- (17) Approve the proposal for convening the 2022 Shareholders meeting.
 - (12) Major Issues of Record or Written Statements Made by Any Director Dissenting to Important Resolutions Passed by the Board of Directors in the Most Recent year and up to the printing date of the Annual Report: None.
 - (13) Resignation or Dismissal of the Company's Chairman, President, Head of Accounting, Finance Officer, Internal Auditor, Corporate Governance Officer, and R&D Officers in the Most Recent Year and up to the Date of Printing of the Annual Report:

2023/4/20

Job title	Name	Date of Appointment	Date of Dismissal	Reason for Resignation or Dismissal	
Head of Internal Auditor	Wen Lan	2016/02/18	2022/07/28	Job adjustment	

5. Information on the professional fees of the attesting CPAs

Name of Accoun	ting Firm	Name of C	CPAs	Period Cov CPA	Remarks		
Pricewaterhouse Taiwan	1	Feng, Ming- Wu, Han-		2022 2022/			
(2) Informa	(2) Information on the professional fees of the attesting CPAs Unit: N						
Name of Accounting Firm	Name of CPAs	Period Covered by the CPA Audit	Audit Fees	Non-Audit Fees (Note)	Total	Remarks	
PwC Taiwan	Feng, Ming-Chuar Wu, Han-Chi	1 2022/1/1~ 2022/12/31	2,260	420	2,680		

(1) Information on the attesting CPAs

Note: The service of non-audit fees is mainly the cost of tax audit.

- (3) If the Company changes its accounting firm and the audit fees paid for the fiscal year in which such change took place are lower than those for the previous fiscal year, the amounts of the audit fees before and after the change and the reasons shall be disclosed: None.
- (4) If the audit fees paid for the current fiscal year are lower than those for the previous fiscal year by 10 percent or more, the reduction in the amount of audit fees, reduction percentage, and reason therefor shall be disclosed: None.
- 6. Information on Replacement of CPAs:

Due to the internal organization adjustment of the accounting firm, the Company's attesting CPAs will be changed from CPA Feng, Ming-Chuan and Wu, Han-Chi to CPA Lin, Po-Chuan and Wu, Han-Chi from the first quarter of 2023.

7. The Company's Chairman, President, or any Managerial Officer in Charge of Financial or Accounting Matters has in the most recent year held a position at the accounting firm of its certified public accountant or at an affiliated enterprise of such accounting firm, the name and position of the person, and the period during which the position was held, shall be disclosed. The term "affiliated enterprise of a certified public accountant's accounting firm" means one in which the certified public accountants at the accounting firm of the attesting certified public accountant hold more than 50 percent of the shares, or of which such accountants hold more than half of the directorships, or a company or institution listed as an affiliated enterprise in the external publications or printed materials of the accounting firm of the certified public accountant: None. 8. Any Transfer of Equity Interests and/or Pledge of or Change in Equity Interests by a Director, Managerial Officer or Shareholder with a Stake of More than 10% in the Most Recent Year and up to the Date of Printing of the Annual Report.

				Unit: Tho	usand shares	
		20	22	As of March 31, 2023		
Job Title (Note 1)	Name	Shareholding Increase (or Decrease)	Pledged shareholding Increase (or Decrease)	Shareholding Increase (or Decrease)	Pledged Shareholding Increase (or Decrease)	
Chairman & Chief Strategy Officer	Yang, Yu-Te	150	0	0	0	
Director (Major shareholder)	Advantech Co., Ltd.	0	0	0	0	
Corporate Representative	Liu, Wei-Ting	0	0	0	0	
Director	Tsai, Shih-Yang	0	0	0	0	
Director & President	Huang, Jui-Nan	200	0	0	0	
Independent Director	Lin, Yih-Jong	0	0	0	0	
Independent Director	Chang, Jen-Chih	0	0	0	0	
Independent Director	Yu, Chwo-Ming	0	0	0	0	
Vice President	David Chang (Note 2)	NA	NA	NA	NA	
Vice President Head of Accounting & Finance Chief Corporate Governance	Jane Hsu	30	0	60	0	
Vice President	Joanne Lin	100	0	20	0	
Vice President	William Wu	72	0	50	0	
Vice President	Henry Lin	21	0	48	0	
Vice President	Gary Tsao	37	0	0	0	
Vice President	Chiven Fan	63	0	0	0	
Assistant Vice President	Joseph Chou (Note 3)	0	0	NA	NA	
Assistant Vice President	Alex Pan	35	0	35	0	
Assistant Vice President	Shang Hsieh	0	0	30	0	

(1) Changes in Shareholding of Directors, Managerial officers, and Major Shareholders

Note 1: Any shareholder holding more than 10 percent of the Company's total share capital shall be noted as a major shareholder, and such shareholders shall be listed individually.

Note 2: Retired on Sep 30, 2022, and dismissed from insiders.

Note 3: Dismissed from insiders on Feb 28, 2023.

- (2) Transfer of Shareholding with Related Parties: None.
- (3) Pledge of Shareholding with Related Parties: None.

9. Relationship among the Top 10 Shareholders, with Which the Person is a Related Party or Has a Relationship of Spouse or Within the Second Degree.

Name (Note 1)	Sharehold	Shareholding Of Spouse and Minor Children		Total Shareholding by Nominee Arrangements		Specify the Name of the Entity or Person and Their Relationship to Any of the Other Top 10 Shareholders with Which the Person is a Related Party or Has a Relationship of Spouse or Relative Within the			
	Shares	%	Shares	%	Shares	%	Second Degree Name of Entity or Individual	Relationship	
Advantech Co., Ltd.	25,542,984	27.78	0	0.00	0	0.00	None	None	
Liu, Ke-Chen	0	0.00	0	0.00	0	0.00	None	None	
Wei-Te Investment Co., Ltd.	2,186,940	2.38	0	0.00	0	0.00	None	None	
Yan, Ya-Xian	58,279	0.06	1,798,512	1.96	0	0.00	Yang, Yu-Te	Spouse	
Yang, Yu-Te	1,798,512	1.96	58,279	0.06	0	0.00	Yan, Ya-Xian	Spouse	
HSBC Bank(Taiwan) in custody of Morgan Stanley International Limited Investment Account	1,731,000	1.88	0	0.00	0	0.00	None	None	
Tsai, Shih-Yang	1,408,000	1.53	120,000	0.13	0	0.00	None	None	
Henry Lin	989,172	1.08	0	0.00	0	0.00	None	None	
Li, Mei-Hui	891,835	0.97	0	0.00	0	0.00	None	None	
Yushan Commercial Bank was entrusted with the trust property account of the employee stock ownership association of Axiomtek Co., Ltd.	886,719	0.96	0	0.00	0	0.00	None	None	
Trans Globe Life Insurance Inc.	825,000	0.90	0	0.00	0	0.00	None	None	
Peng, Teng-Fei	0	0.00	0	0.00	0	0.00	None	None	
HSBC Bank(Taiwan) in custody of Arcadian Emerging Markets Equity Small Cap Fund Co., Ltd. Investment Account	808,000	0.88	0	0.00	0	0.00	None	None	

Note 1: All of the top 10 shareholders should be listed, and the names of corporate/juristic person shareholders and their representatives should be listed separately.

Note 2: The shareholding ratio (%) is calculated as the total numbers of shares respectively held by the shareholder, their spouse and minor children, or through nominees.

Note 3: Disclose the relationships among the above-listed shareholders, including corporate/juristic person shareholders and natural person shareholders, in accordance with the provisions of the Regulations Governing the Preparation of Financial Reports by Securities Issuers.

10. The Total Number of Shares and Total Equity Stake Held in any Single Enterprise by the Company, its Directors, Managerial Officers, and any Companies Controlled either Directly or Indirectly by the Company.

Investee Enterprise (Note 1)	Investment Compa		Investment Directors, Ma Officers and D Indirectly Co Entities of the C	nagerial irectly or ntrolled	Total Investment		
	Shares	Sharehold ing Ratio	Shares	Sharehol ding Ratio	Shares	Sharehold ing Ratio	
AXIOM TECHNOLOGY, INC. U.S.A.	23,418	100.0%	0	0.0%	23,418	100.0%	
AXIOMTEK DEUTSCHLAND GMBH	EUR 500,000 (Note 3)	100.0%	0	0.0%	EUR 500,000 (Note 3)	100.0%	
AXIOM TECHNOLOGY (BVI) CO., LTD.	5,000	100.0%	0	0.0%	5,000	100.0%	
AXIOMTEK (SHEN ZHEN) CO., LTD. (Note 2)	0	0.0%	HKD 32,800,000 (Note 3)	100.0%	HKD 32,800,000 (Note 3)	100.0%	
AXIOMTEK UK LIMTED	180,000	100.0%	0	0.0%	180,000	100.0%	
AXIOMTEK JAPAN CO., LTD.	600	100.0%	0	0.0%	600	100.0%	
AXIOMTEK ITALIA S. R. L.	EUR 78,000 (Note 3)	100.0%	0	0.0%	EUR 78,000 (Note 3)	100.0%	
UNI-INNOVATE TECHNOLOGY CO., LTD.	1,450,000	26.7%	0	0.0%	1,450,000	26.7%	

Note 1: This refers to investee enterprises in which the Company makes long-term investment calculated according to the equity method.

Note 2: It is the grandson company of AXIOM TECHNOLOGY (BVI) CO., LTD., a subsidiary of the Company, which is 100% invested.

Note 3: Limited company, no shares issued.

IV. Capital Overview

1. Capital & Shares

(1) Source of Capital

April 20, 2023 Unit: Thousand shares / NT\$ Thousand

Year/	Issued		orized l Stock	Paid-in	Capital	Remarks				
Month	Price (NT\$)	Shares	Amount (NT\$)	Shares	Amount (NT\$)	Sources of Cap	oital	Capital Paid in by Assets Other than Cash	Other	
1990.05	10	500	5,000	500	5,000	Capitalization by cash	5,000	None		
1993.10	10	2,500	25,000	2,500	25,000	Capitalization by cash	20,000	None	1993.10.22 Built 3 No. 468933	
1997.07	10	6,600	66,000	6,600	66,000	Capitalization by earnings Capitalization by	13,200	None	1997.07.01 Built-3A No. 191380	
					employee bollus		26,000			
1997.12	10	10,000	100,000	10,000	100,000	Capitalization by cash	34,000	None	1997.12.06 Jin (86) -Son-Tzi No.125056	
						Capitalization by earnings	24,000			
1998.10	10	20,000	200,000	18,150	181,500	Capitalization by employee bonus Capitalization by	1,500	None	1998.10.23 Jin (87) -Son-Tzi No. 132915	
						capital surplus	6,000		10. 152915	
						Capitalization by cash	50,000			
						Capitalization by earnings	28,133			
1999.07	10	48,000	480,000	27,111	271,115	Capitalization by employee bonus	2,500	None	1999.07.09 (88) Tai-Tsai-Cheng (1)	
						Capitalization by capital surplus		No. 63808		
						Capitalization by cash	49,000			
						Capitalization by earnings	35,245		1000 00 01 (00)	
2000.09	10	48,000	480,000	31,773	317,735	Capitalization by employee bonus	3,242	None	1999.09.21 (89) Tai-Tsai-Cheng (1) No. 80073	
						Capitalization by capital surplus	8,133		NO. 80073	
	10				Capitalization by earnings 44,483	Capitalization by	44,483		2001.00.24 (00)	
2001.09		48,000	480,000	37,256		372,509	Capitalization by employee bonus	3,954	None	2001.09.24 (90) Tai-Tsai-Cheng (1)
							No. 159299			
2002.09	10	48,000	480,000	37,850	378,506	Capitalization by employee bonus	5,937	None	2002.09.19 (91) Tai-Tsai-Cheng (1) No. 0910151937	
2003.08	10	55,000	550,000	41,966	410 666	Capitalization by employee bonus	10,880	None	2003.08.19 (92)	
2005.08	10	55,000	550,000	41,900	419,000	earnings	30,280	None	Tai-Tsai-Cheng (1) No. 0920137556	
2004.08	10	72 000	720.000	10 800	498,000	Capitalization by employee bonus	19,580	None	2004.08.31	
2004.08	10	73,000	730,000	49,800	498,000	Capitalization by earnings	58,753	None	Jin-Kwong-Cheng (1) No. 0930138236	
2005.03	10	73,000	730,000	50,695	506,950	Exercising of employee stock option	8,950	None	2005.03.07 Jin-So-Son-Tzi No.09401036770	
2005.03	10	73,000	730,000	51,300	513,000	Exercising of employee stock option	6,050	None	March 25, 2005 Jin-So-Son-Tzi No.09401045930	
2005.09	10	73,000	730,000	55,470	554,700	Issuance of new shares due to acquisition	41,700	None	2005.09.29 Jin-So-Son-Tzi No.09401191220	
2005.12	10	110,000	1,100,000	59,844	598,440	Capitalization by employee bonus	16,000	None	2005.12.01 Jin-So-Son-Tzi	
2000.12	10	110,000	-,100,000	0,011	0,0,00	Capitalization by earnings	27,735	1.0110	No.09401240760	

V. /	т 1		orized l Stock	Paid-in	Capital		Ren	narks	
Year/ Month	Issued Price (NT\$)	Shares	Amount (NT\$)	Shares	Amount (NT\$)	Sources of Ca	pital	Capital Paid in by Assets Other than Cash	Other
2006.01	10	110,000	1,100,000	60,075	600,750	Exercising of employee stock option	2,313	None	2006.01.26 Jin-So-Son-Tzi No.09501011230
2006.04	10	110,000	1,100,000	60,270	602,698	employee stock option	1,950	None	2006.04.14 Jin-So-Son-Tzi No.09501066830
2006.05	10	110,000	1,100,000	61,295	612,948	Issuance of new shares due to acquisition	10,250	None	2006.05.25 Jin-So-Son-Tzi No.09501093740
2006.07	10	110,000	1,100,000	61,482	614,823	Exercising of employee stock option	1,875	None	2006.07.17 Jin-So-Son-Tzi No.09501146430
2006.09	10	110,000	1,100,000	65,073	650,728	Capitalization by employee bonus Capitalization by earnings	17,000 18,906	None	2006.09.04 Jin-So-Son-Tzi No.09501191500
2006.10	10	110,000	1,100,000	66,348	663,478	Exercising of employee stock option	12,750	None	2006.10.18 Jin-So-Son-Tzi No.09501234950
2007.01	10	110,000	1,100,000	66,819	668,191	Exercising of employee stock option	4,713	None	2007.01.16 Jin-So-Son-Tzi No.09601007650
2007.04	10	110,000	1,100,000	66,879	668,791	Exercising of employee stock option	600	None	2007.04.26 Jin-So-Son-Tzi No.09601083520
2007.08	10	110,000	1,100,000	71,501	715,005	Capitalization by employee bonus Capitalization by	19,000 27,214	None	2007.08.29 Jin-So-Son-Tzi No.09601208700
2007.10	10	110,000	1,100,000	72,198	721,980	earnings Exercising of employee stock option	(075	None	2007.10.22 Jin-So-Son-Tzi No.09601259870
2008.04	10	110,000	1,100,000	72,792	727,925	Exercising of employee stock option	5,945	None	2008.04.22 Jin-So-Son-Tzi No. 09701093000
2008.07	10	110,000	1,100,000	72,830	728,300	Exercising of employee stock option	375	None	2008.07.17 Jin-So-Son-Tzi No. 09701177410
2008.09	10	160,000	1,600,000	75,886	758,858	Capitalization by earnings	30,559	None	2008.09.24 Jin-So-Son-Tzi No.09701246410
2008.10	10	160,000	1,600,000	76,361	763,608	earnings	4,750	None	2008.10.23 Jin-So-Son-Tzi No. 09701266930
2009.09	10	160,000	1,600,000	78,557	785,565	Capitalization by earnings Capitalization by employee bonus	15,014 6,943	None	2009.09.02 Jin-So-Son-Tzi No. 09801199630
2009.09	10	160,000	1,600,000	78,832	788,320	Evenciaina of	2,755	None	2009.09.17 Jin-So-Son-Tzi No.09801211840
2011.04	10	160,000	1,600,000	77,343	773,430	Cancellation of treasury stock	(14,890)	None	2011.04.06 Jin-So-Son-Tzi No. 10001066460
2013.10	10	160,000	1,600,000	77,431	774,310	Exercising of employee stock option	880	None	2013.10.31 Jin-So-Son-Tzi No. 10201218350
2014.01	10	160,000	1,600,000	77,654	776,540	Exercising of employee stock option	2,230	None	2014.01.23 Jin-So-Son-Tzi No. 10301009960
2014.04	10	160,000	1,600,000	78,074	780,740	Exercising of employee stock option	4,200	None	2014.04.18 Jin-So-Son-Tzi No. 10301068460
2014.07	10	160,000	1,600,000	78,093	780,930	Exercising of employee stock option	190	None	2014.07.30 Jin-So-Son-Tzi No. 10301145850
2015.01	10	160,000	1,600,000	78,345	783,450	Exercising of employee stock option	2,520	None	2015.01.23 Jin-So-Son-Tzi No. 10401009090
2015.04	10	160,000	1,600,000	78,807	788,070	Exercising of employee stock option	4,620	None	2015.04.29 Jin-So-Son-Tzi No. 10401077580

Veen	Ta and a		orized l Stock	Paid-ir	n Capital		Ren	narks	
Year/ Month	Issued Price (NT\$)	Shares	Amount (NT\$)	Shares	Amount (NT\$)	Sources of Ca	pital	Capital Paid in by Assets Other than Cash	
2015.11	10	160,000	1,600,000	79,031	790,310	Exercising of employee stock option	2,240	None	2015.11.12 Jin-So-Son-Tzi No. 10401238090
2017.11	10	160,000	1,600,000	79,313	793,130	Exercising of employee stock option	2,820	None	2017.11.10 Jin-So-Son-Tzi No. 10601154790
2018.03	10	160,000	1,600,000	79,386	793,860	Exercising of employee stock option	730	None	2018.03.14 Jin-So-Son-Tzi No. 10701026710
2018.06	10	160,000	1,600,000	79,418	794,180	employee stock option	320	None	2018.06.13 Jin-So-Son-Tzi No. 10701065620
2018.11	10	160,000	1,600,000	79,621	796,206	Exercising of employee stock option Conversion of	1,680	None	2018.11.21 Jin-So-Son-Tzi No. 10701143180
2019.03	10	160,000	1,600,000	79,684	796,836	convertible bond Exercising of employee stock option	630	None	2019.03.19 Jin-So-Son-Tzi No. 10801028580
2019.11	10	160,000	1,600,000	80,395	803,954	Exercising of employee stock option Conversion of	1,130 5,987	None	2019.11.28 Jin-So-Son-Tzi No. 10801165850
2020.04	10	160,000	1,600,000	81,900	819,001	convertible bond Exercising of employee stock option	500	None	2020.04.08 Jin-So-Son-Tzi
		100,000	1,000,000			Conversion of convertible bond Exercising of	14,547 1,740		No. 10901043830 2020.08.27
2020.08	10	160,000	1,600,000	82,403	824,033	employee stock option Conversion of convertible bond	3,292	None	Jin-So-Son-Tzi No. 10901155770
2020.11	10	160,000	1,600,000	82,595	825,953	Exercising of employee stock option Conversion of convertible bond	1,610 310	None	2020.11.18 Jin-So-Son-Tzi No. 10901213720
2021.03	10	160,000	1,600,000	83,450	834,499	Exercising of employee stock option Conversion of	2,330 6,217	None	2021.03.16 Jin-So-Son-Tzi No. 11001043700
2021.08	10	160,000	1,600,000	84,414	844,136	convertible bond Exercising of employee stock option	3,110	None	110.08.19 Jin-So-Son-Tzi
2021.00	10	100,000	1,000,000	01,111	011,150	Conversion of convertible bond Exercising of	6,526	Tione	No. 11001130530
2021.11	10	160,000	1,600,000	88,483	884,829	employee stock option Conversion of convertible bond	1,250 39,443	None	110.11.17 Jin-So-Son-Tzi No. 11001207530
2022.03	10	160,000	1,600,000	90,202	902,025	Exercising of employee stock option Conversion of	700 16,496	None	111.03.28 Jin-So-Son-Tzi No. 11101041660
2022.08	10	160,000	1,600,000	90,401	904,015	convertible bond Exercising of employee stock option	1,990	None	111.08.24 Jin-So-Son-Tzi No. 11101154080
2022.11	10	160,000	1,600,000	91,023	910,235	Exercising of employee stock option	6,220	None	111.11.22 Jin-So-Son-Tzi No. 11101225340
2023.03	10	160,000	1,600,000	91,960	919,605	Exercising of employee stock option	9,370	None	112.03.22 Jin-So-Son-Tzi No. 11230048600

Unit: Share

		Authorized Capital			
Type of Stock	Outstanding Shares (Note1)	Unissued Shares	Total	Remarks	
Common Stock	91,960,484	68,039,516	160,000,000	Authorized capital stock, of which 10,000 thousand shares are reserved for exercising employee stock options.	

Note1:The stock is stock of a TPEx listed company and the information is as at April 1, 2023.. Note2: Information relating to the shelf registration System: None.

(2) Shareholder Composition

Shareholder Foreign Composition Other Legal Institutions Financial Government Individuals Total and Foreign Agencies Entities Institutions Individuals Quantity No. of 5 23 63 8,824 100 9,015 Shareholders No. of Shares 99,941 4,170,857 30,874,023 46,055,214 10,760,449 91,960,484 held Shareholding 4.54 33.57 50.08 11.70 100.00 0.11 Ratio

(3) Distribution of Shareholding

(5) Distribution of 5	hareholding		Aril 1, 2023
Range of No. of Shares Held	No. of Shareholders	Shareholding (Shares)	Shareholding (%)
1 - 999	1,971	271,125	0.29
1,000 - 5,000	5,586	10,850,750	11.80
5,001 - 10,000	678	5,403,096	5.88
10,001 - 15,000	212	2,752,720	2.99
15,001 - 20,000	148	2,736,415	2.98
20,001 - 30,000	131	3,318,245	3.61
30,001 - 40,000	65	2,325,483	2.53
40,001 - 50,000	45	2,070,924	2.25
50,001 - 100,000	90	6,543,401	7.11
100,001 - 200,000	48	6,709,673	7.30
200,001 - 400,000	20	5,946,683	6.47
400,001 - 600,000	8	3,942,528	4.29
600,001 - 800,000	3	2,021,279	2.20
800,001 - 1,000,000	5	4,400,726	4.78
Above 1,000,001	5	32,667,436	35.52
Total	9,015	91,960,484	100.00

Note: The Company does not issue preferred shares.

Aril 1, 2023

(4) List of Major Shareholders

List all shareholders with a stake of 5 percent or greater, and if those are fewer than 10 shareholders, also list all shareholders who rank in the top 10 in shareholding percentage, and specify the number of shares and stake held by each shareholder on the list.

		Aril 1, 202
Shares	Shareholding	Shareholding
Names of Major Shareholders	(Shares)	(%)
Advantech Co., Ltd.	25,542,984	27.78
Wei-Te Investment Co., Ltd.	2,186,940	2.38
Yang, Yu-Te	1,798,512	1.96
Tsai, Shih-Yang	1,731,000	1.88
Dong-Yu Investment Co., Ltd.	1,408,000	1.53
JP Morgan Chase Bank Custody of JP Morgan Securities Co., Ltd. Account	989,172	1.08
Citibank in custody for BNP Investment operated SNC Investment Account	891,835	0.97
Henry Lin	886,719	0.96
Li, Mei-Hui	825,000	0.90
Trans Globe Life Insurance Inc.	808,000	0.88

(5) Market prices for the past 2 fiscal years, together with the Company's net worth per share, earnings per share, dividends per share, and related information:

				Unit: NT	\$ / Thousand shares
Item		Fiscal year	2022	2021	Current year to April 20, 2023 (Note 8)
Market Price	Highest		72	58	84.3
per Share	Lowest		49.3	48.7	58.3
(Note 1)	Average		62.14	53.42	69.47
Net Worth	Before Dis	tribution	38.92	34.15	None
per Share (Note 2)	After Distr	ibution	36.41	31.10	None
	Weighted .	Average Shares	90,442	85,546	None
Earnings per Share	Earnings P Adjustmen	Per Share before at (Note 3)	6.66	4.57	None
per share	Earnings P Adjustmen	Per Share after at (Note 3)	(Note 9)	4.57	None
	Cash Divid	lends	2.5	3.05	None
Dividends	Stock	Dividends from Retained Earnings	0	0	None
per Share	Dividends	Dividends from Capital Reserve	1	0	None
	Accumulat Dividends	ted Undistributed (Note 4)	0	0	None
Return on	Price / Ear	nings Ratio (Note 5)	8.76	11.60	None
Investment	Price / Div	idend Ratio (Note 6)	23.34	17.38	None
Analysis	Cash Divid	lend Yield (Note 7)	4.28%	5.75%	None

- * If shares are distributed in connection with a capital increase out of earnings or capital reserve, further disclose information on market prices and cash dividends retroactively adjusted based on the number of shares after distribution.
- Note 1: List the highest and lowest market price of common shares in each fiscal year and calculate the average market price by weighing transacted prices against transacted volumes in each respective fiscal year.
- Note 2: Calculate the net worth per share based on the number of outstanding shares at yearend. Calculate the amount of distribution based on the amount resolved by the board of directors or resolved in the next year's shareholders meeting.
- Note 3: If retrospective adjustments are required because of issuance of stock dividends, the earnings per share should be disclosed in the amounts before and after the retrospective adjustments.
- Note 4: If equity securities are issued with terms that allow undistributed dividends to be accrued and accumulated until the year the Company makes profit, the amount of cumulative undistributed dividends up until the current year should be disclosed separately.
- Note 5: Price/earnings ratio = average closing price per share for the year / earnings per share.
- Note 6: Price / dividend ratio = average closing price per share for the year / cash dividends per share.
- Note 7: Cash dividend yield = cash dividend per share / average closing price per share for the year.
- Note 8: Net worth per share and earnings per share are based on audited (auditor-reviewed) data as at the latest quarter before the publication date of the annual report. For all other P. 60 of 93 fields, calculations are based on the data for the current year as of the date of publication of the annual report.
- Note 9: On February 23, 2023, the resolution of the Board of Directors passed the allocation of capital surplus of NT\$ 91,629,480 to capital increase and issued 9,162,948 new shares with a par value of NT\$ 10 per share. According to the shareholding ratios listed in the shareholder list on the allotment base date, tentatively per thousand shares allotment of 100 shares free of charge is yet to be resolved by 2023 Shareholders' meeting.
 - (6) Company's Dividend Policy and the Implementation thereof:
 - A. The dividend policy defined by the Articles of Incorporation

Article 27-1:

When allocating the net income for each fiscal year, the Company shall first offset its losses in previous years and set aside a legal capital reserve at 10% of the profits left over, where such legal reserve amounts to the total authorized capital, this provision will not apply. The Company would set aside or fund another sum as special reserve in accordance with the regulations of the Law or the rules of the Authorities, plus the rest of the and Accumulated Retained Earnings of preceding fiscal year (including the adjustment of undistributed earnings), and the meeting of Board of Directors would draft the Proposal for Distribution, and to authorize the distributable dividends and bonuses in whole or in part may be paid in cash after a resolution has been adopted by a majority vote at a meeting of the Board of Directors attended by two-thirds of the total number of Directors, and in addition thereto a report of such distribution shall be submitted to the Shareholders' Meeting.

The Company distributing surplus earning in the form of new shares to be issued by the Company in accordance with the preceding paragraphs shall follow the provisions of Article 240 of the Company Act of the Republic of China with a resolution adopted at a meeting of shareholders.

The Dividend Policy of the Company is in concert with the development plan of current and future, the environment of investment, funds requirement, and the competition condition of domestic and foreign, also considers the shareholders' interest, as results, the Company shall set aside earnings available for distribution which is not less than 25% as shareholders' dividends and bonuses, the stock dividends of share allocations will not be higher than 80% of the total dividends and bonuses. Article 27-2:

When the Company incurs no loss, it may authorize the legal reserve(only the portion of legal reserve which exceeds 25 percent of the paid-in capital may be distributed) and the capital reserve following the provisions of the Company Law of the Republic of China in whole or in part may be paid in cash after a resolution has been adopted by a majority vote at a meeting of the Board of Directors attended by two-thirds of the total number of Directors, and in addition thereto a report of such distribution shall be submitted to the Shareholders' Meeting.

- B. Resolution for dividends distribution of the Board of Directors
 - February 23, 2023 the Board meeting resolved to distribute the 2022 earnings in dividends amounting to NT\$ 229,073,710, or NT\$ 2.5 per share. After more than two-thirds of the Directors of the Board of Directors are present, and more than half of the Directors present have passed the resolution, it should be report to the Shareholders meeting in accordance with the law and authorize the Chairman to set additional dividend base date and payment date and other related matters. If the surplus distribution before the dividend base date is due to a change in the Company's share capital, which affects the number of shares in circulation, resulting in a change in the shareholder's dividend rate, the Chairman of the Board of Directors is authorized to adjust the dividend distribution ratio based on the actual shares outstanding on the record date for distribution. Regarding the cash dividend distribution this time, the cash dividend is to be calculated to the integral number with all decimals truncated. And all the truncated decimals from all distorted figures are accumulated to a summation amount which will then be adjusted among shareholders - in the order of decimal of each cash dividend amount from big to small as well as in the order of account number from the top to the bottom - until the total amount of cash dividend actually paid out can match that in the book.

C. Any expected significant changes in dividend policy: None

- (7) Effect upon business performance and earnings per share of any stock dividend distribution proposed or adopted at the most recent Shareholders' Meeting: In 2023 Shareholders' Meeting, the Company propose to issue 9,162,948 new shares from capital surplus at the amount of NT\$91,629,480, with a par value per share of NT\$10. Based on the shareholders and their shareholding ratio listed in the shareholder' register on the ex-rights date, 100 shares were allotted free of charge for every thousand shares tentatively. Since the Company does not disclose the financial forecast for 2023, it is not necessary to disclose relevant estimated information for 2023.
- (8) Profit-Sharing Compensation of Employees and Directors

A. The percentages or ranges with respect to employee and director profit-sharing compensation, as set forth in the Company's Articles of Incorporation: Article 27:

This Company shall set aside 1%-20% as employees' remuneration and the percentage lower than 2% as Directors' remuneration if the Company has profit (means the pre-tax income before deduction of the employees' and Directors' remuneration) in the current year. However, the Company's accumulated deficit shall have been covered, if any (including the adjustment of unappropriated retained earnings).

The Company may have the profit distributable as employees' remuneration in the preceding paragraphs distributed in the form of shares or in cash to the qualification requirements of employees, including the employees of parents or subsidiaries of the Company meeting certain specific requirements, the requirement and manner of distribution are authorized to Board of Directors for resolution. The remuneration of Directors in the preceding paragraphs only can receive the profit in the form of cash.

- B. The basis for estimating the amount of employee, director profit-sharing compensation, for calculating the number of shares to be distributed as employee profit-sharing compensation, and the accounting treatment of the discrepancy, if any, between the actual distributed amount and the estimated figure, for the current period:
 - (A) The current period was based on the pre-tax income before deduction of the employees' and Directors' remuneration with 6.2% and 1% as the employees' and Directors' remuneration ratio, respectively. In 2022, the estimated employee's remuneration was NT\$ 50,000,000 and the Directors' remuneration was NT\$ 8,070,000, all paid in cash.

In addition to the employee remuneration estimates set out in the above charter, the Company's remuneration policy stipulates the payment of three festival bonuses in addition to the year-end bonuses. And based on the goals achieved by the Company or unit during the year, operating and performance incentive will be awarded by quarterly or semi-annually.

The Company's salary policy, performance evaluation twice a year, employee remuneration and promotion adjustment in July every year, the average salary adjustment range of employees in 2022 is as follows:

- ř	<u>, , , , , , , , , , , , , , , , ,</u>	
Category	Average Employee Salary Adjustment (%, recurring salary)	Remarks
Estimated salary adjustment (Note 1)	3%~4%	Reflecting the rising trend of prices and responding to the government's policy of encouraging companies to raise wages for their employees.
Actual salary adjustment (Note 2)	3%~4%	Average employee salary adjustment in 2022.
Salary adjustment of non-manager (Note 2 \cdot 3)	3%~4%	Salary adjustment every year based on the duties, positions, special professional abilities, etc. of colleagues.
Salary adjustment of manager (Note 2 \ 3)	5%~6%	According to the performance of the manager, different salary adjustments are given.

Note 1: The average employee salary adjustment is disclosed by the Company voluntarily. The information is the Company's estimated average salary adjustment in 2023.

- Note 2: The average employee salary adjustment is disclosed by the Company voluntarily. The information is the Company's actual average salary adjustment in 2021.
- Note 3: The scope of application of the manager is stipulated in the letter of the letter No. 0920001301 of the Taiwanese financial certificate on March 27, 2003. The scope of the manager is as follows:
 - (1) President and the equals
 - (2) Vice President and the equals
 - (3) Assistant Vice President and the equals
 - (4) Finance Department Head
 - (5) Chief Accounting Officer

(6) Other authorized personnel for management and signature

The adjustment of the average salary (recurring salary) of non-manager employees refers to the general employees who are not in the former supervisor-level positions and do not serve as Directors.

- (B) Basis for calculating the number of shares remunerated by the employees of the stock: None, the employee's remuneration for the current period will be paid in cash.
- (C) 2022 profit distribution of cash dividend was approved by the Board of Directors on February 23, 2023.

According to the 27-1 of the Article of Incorporation, the Company shall, by a resolution adopted by a majority vote at a meeting of Board of Directors attended by two-thirds of the total number of Directors and such distribution shall be submitted to the Shareholders' Meeting.

If the amount of the distribution of the resolution is different from the estimated number of shares, it shall be treated according to the changes in the accounting estimates and adjusted into the profit and loss of the current year in the resolution year of the Board of Directors.

- C. Information on any approval by the Board of Directors of distribution of profit-sharing compensation:
 - (A) The amount of any employee profit-sharing compensation and director profit-sharing compensation distributed in cash or stocks. If there is any

discrepancy between that amount and the estimated figure for the fiscal year these expenses are recognized, the discrepancy, its cause, and the status of treatment shall be disclosed.

On February 23, 2023 the Board approved the distribution of the 2022 employee remuneration and Directors' remuneration, and the difference with the annual estimated amount of the recognized expenses is as follows:

			Unit: NT\$
Item	Remuneration to	Remuneration to	Deal with
Item	Employees	Directors	Discrepancy
Recognition of the annual	50,000,000	8,070,000	
estimated expenses (A)	50,000,000	8,070,000	
Proposed distribution by the	50,000,000	8,070,000	None
Board of Directors (B)	50,000,000	8,070,000	- • • •
Difference (B) - (A)	0	0	

(B) The amount of any employee profit-sharing compensation distributed in stocks, and the size of that amount as a percentage of the sum of the after-tax net income stated in the parent company only financial reports or individual financial reports for the current period and total employee profit-sharing compensation: Not applicable, the employee profit-sharing compensation distributed for 2022 will be paid in cash.

D. The actual distribution of employee and director profit-sharing compensation for the previous fiscal year (with an indication of the number of shares, monetary amount, and stock price, of the shares distributed), and, if there is any discrepancy between the actual distribution and the recognized employee or director profit-sharing compensation, additionally the discrepancy, cause, and how it is treated:

On February 25, 2022 the Directors' resolution on the distribution of employee and director profit-sharing compensation for 2021, and the difference with the annual estimated amount of the recognized expenses is as follows:

			Unit: NT\$
Item	Profit-Sharing Compensation to Employees	Profit-Sharing Compensation to Directors	Deal with Discrepancy
Recognition of the annual estimated expenses (A)	44,755,000	4,633,000	
Proposed distribution by the Board of Directors (B)	44,755,000	4,633,000	None
Difference (B) - (A)	0	0	

- (9) Status of the Company Repurchasing its Own Shares: None.
- 2. Corporate Bonds None
- 3. Preferred Stock None
- 4. Global Depository Receipts None

- 5. Employee Stock Options
 - (1) The unexpired employee stock options warrants issued by the Company in existence as of the date of printing of the annual report, and shall explain the effect of such warrants upon shareholders' equity.

	April 20, 2023
Type of Employee Stock Options (Note 2)	2020 Employee Stock Options
Effective registration date and total number of units	October 13, 2020/ 4300 units
Issue (handling) date (Note 4)	October 29, 2020
Number of units issued	4,300 units (1,000 shares each unit)
Number of units still available for issuance	0
Ratio of the number of issued subscribable shares to the total number of issued shares	5.22%
Duration	6 years
Exercise method (Note 3)	Issue new shares
Vesting period and percentages	Granted after 2 years 40% Granted after 3 years 60% Granted after 4 years 80% Granted after 5 years 100%
Number of shares subscribed through exercise of the warrants	
Amount of the shares subscribed through exercise of the warrants (NT\$)	NT\$ 16,642,100
Number of unexercised shares	3,382,000 shares
Subscription price per share of the unexercised shares	NT\$ 46.1
Ratio of the number of unexercised shares to the tota number of issued shares (%)	3.68 %
The effect on shareholders' equity	The granted employee stock option after 2 years shall be exercised conditioned subscription period and ratio; also, the number of shares to be subscribed is 3.68% of the outstanding shares. There is no significant impact on shareholders' equity.

- Note 1: Employee stock option warrants include publicly offered and privately placed employee share subscription warrants. Publicly offered employee share subscription warrants are those that have been effectively registered with the FSC; privately placed employee share subscription warrants are those that have been approved by a resolution of the shareholders meeting.
- Note 2: Adjust the number of columns according to the actual number of issues.
- Note 3: Note whether the method is by delivery of issued shares or issuance of new shares.
- Note 4: Fill in all the required information separately for warrants of different issue (handling) dates.
- Note 5: If it is a private placement, the fact that it is a private placement should be prominently indicated.

(2) Names of managerial officers and the top ten employees who have obtained employee stock option certificates up to the date of printing of the annual report

2020 Employee Stock Option

			-						-		Apr	ril 20, 2023	
				Ratio of the		Exer	cised			Une	exercised		
	Job Title (Note 1)	Name	Number of Shares Subscrib- Able from Exercise of Warrants Granted (1,000 Shares)	Number of Shares Subscrib- Able from the Exercise of Warrants Granted to the Total Number of Issued Shares (Note 4)	Number of Shares (1,000 Shares)	Exercise Price (NT\$) (Note 5)	Total Exercise Price (Thousand NT\$)	Ratio of the Number of Exercised Shares to the Total Number of Issued Shares (Note 4)	Number of Shares (1,000 Shares)	Exercise Price (NT\$) (Note 5)	Total Exercise Price (Thousand NT\$)	Ratio of the Number of Unexercised Shares to the Total Number of Issued Shares (Note 4)	
	President	Huang, Jui-Nan											
	Chief Strategy Officer	Yang, Yu-Te											
	Vice President	David Chang (Note 7)											
Ξ	Vice President	Jane Hsu											
Ian	Vice President	Joanne Lin		i0 1.90%	1.90% 526		24,249	4,249 0.57%	1,224	46.1	56,426	1.33%	
Managerial Officers	Vice President	William Wu				526 46.1							
rial	Vice President	Henry Lin	1,750										
Q	Vice President	Gary Tsao											
fice	Vice President Assistant Vice	Chiven Fan											
SIS	President	Alex Pan											
	Assistant Vice	Joseph Chou											
	President	(Note 8)											
	Assistant Vice												
	President	Shang Hsieh											
	Senior Special	Skin Huang											
	Assistant	Ŭ											
	Director	Seamus Su											
	Director	Alan Hsu											
	Director	Sonny Hsu											
Ξ	Senior manager	Leo Liu											
nploy	Subsidiary President	Bill Shen											
Employee (Note	Subsidiary President	Stanley Chang	1,170	1.27%	96	46.1	4,426	0.10%	1,074	46.1	49,511	1.17%	
lote 3)	Subsidiary Vice President	Eric Chiang											
	Subsidiary Vice President	Norm Chian											
	Subsidiary Manager	Ryan Chen											
	Subsidiary	STARRETTDAVI											
	Vice President	D PETER											

Note 1: The names and job titles of the managerial officers and employees should be presented individually (and an annotation should be made in the event an officer or employee has departed the company or died), but the quantities acquired and subscribed may be presented in aggregate sums.

Note 2: Adjust the number of columns according to the actual number of issues.

Note 3: The top ten employees who have acquired share subscription warrants means employees other than managerial officers.

Note 4: The total number of issued shares means the number of shares in the amendment registration information on record with the Ministry of Economic Affairs.

Note 5: For exercised employee share subscription warrants, disclose the exercise price at the time of exercise.

Note 6: For unexercised employee share subscription warrants, disclose the adjusted exercise price as calculated based on the issuance rules.

Note 7: Retired on Sep 30, 2022, and was dismissed from insiders.

Note 8:Dismissed from insiders on Feb 28, 2023.

- 6. Status of Restricted Employee Shares None.
- 7. Status of New Shares Issuance in Connection with Mergers and Acquisitions None.
- 8. Financing Plans and Implementation None.

V. Operation Highlights

- 1. Business Activities
 - (1) Business Scope:
 - A. Main areas of business of operations of the Company:
 - (A) Office machines manufacturing
 - (B) Electronic parts and components manufacturing
 - (C) Retail sale of electronic materials
 - (D) Data processing services
 - (E) Digital information supply services
 - (F) Product designing
 - (G) Computer equipment's installation construction
 - (H) Wired communication equipment and apparatus manufacturing
 - (I) Telecommunication equipment and apparatus manufacturing
 - (J) Computers and computing peripheral equipment manufacturing
 - (K) Precision instruments manufacturing
 - (L) Apparatus installation construction
 - (M) Software design services
 - (N) Retail sale of computing and business management equipment
 - (O) All business items that are not prohibited or restricted by law, except those that are subject to special approval.
 - B. Revenue distribution

Unit: NT\$ Thousand; %)
	٦

Main Products	2022		
Main Floducts	Amount	%	
IOT Products	2,789,564	42.15	
Intelligent Design-in Service Products	1,784,885	26.97	
Gaming Products	998,235	15.08	
Others	1,046,143	15.80	
Total	6,618,827	100.00	

- C. Main products (services) of the Company Key products planned by IOT Products, Intelligent Design-in Service Products (IDS), Gaming Products (GAM) and Others.
- D. Development of new products (services)
 - (A) Provide industrial cybersecurity solutions, develop IT and OT integrated information security application platforms as well as IIoT gateways.
 - (B) Specialize in AGV/AMR application market to develop AMR Builder Package including software, sensor kits, controller, and design services.
 - (C) Industrial computers are widely used in response to the M-shaped industry. For general application: introduce cost-effective products for automatic application in general factories. For advanced application: launch high-performance HPC products and integrate products from other partners, focusing on smart manufacturing, machine vision and AI applications.
 - (D) Compact-sized computer supports high computing power and multiple microprocessors and GPU cards for parallel computing and AI accelerator.
 - (E) Through the MCU and the built-in firmware program, the system is given more diversified extended functions.

- (F) Medical platforms and high-end server computers, through customized services, provide hospitals and equipment manufacturers with tailor-made computer hosts, which will be able to meet the computer computing platforms required by various equipment.
- (G) Develop smart retail self-service system and digital signage player system, and provide customized services.
- (H) Newly develop AI image recognition application products for the gaming industry, and integrate software and hardware.
- (2) Industry Overview
 - A. Industry overview and development

With the development of AI artificial intelligence, AR/VR technology, 5G to 6G, big data and the trend of the Internet of Things, industries such as smart factories, smart transportation, high-performance computing, smart cities, and healthcare are rising. In such application fields, product types tend to be diversified, and more and more software requirements and flexible integration services are added. Industrial computer manufacturers have a complete structure in the upper, middle and lower reaches of the information industry, design-in capability, overseas production bases all over the world, and long-term strategic partnerships with international major manufacturers, to develop the industrial computer industry.

B. Relationship between up-stream, mid-stream, and down-stream

Industrial computer single-board products and related interface cards are produced based on customer needs and are widely used in various applications. Upstream refers to the suppliers and outsourcing manufacturers of the related components, materials, and devices. Midstream refers to the products manufactured by the Company, and downstream refers to the specific sales models to be applied accordingly based on the characteristics of the products.

The upstream for industrial computers is similar to that for general PCs. As such, the range of upstream products is wide and includes components, mechanisms, storage devices for special applications, chipsets, CPUs, PCBs, memory, logic ICs, passive components, fiber optic modules, connectors, power supplies, LCDs and wireless communication modules.

The mid-stream segment includes single-board computers, system products, industrial computer products, touch-screen tablets, and industrial computer peripheral products. Application is targeted for outdoors and semi-outdoor use where severe environmental conditions demand characteristics like stability, reliability, waterproof, dustproof, anti-fouling, anti-vibration, anti-vibration, anti-static, power-saving, high and low temperature resistance, and professional certification. Due to the wide range of industrial applications and the corresponding varied needs, industrial computers are often customized or developed on a project basis. This customization and project-oriented business produces low-volume but highly diversified products. In addition, the uniqueness and high value-add of these products have enabled their prices to remain comparatively resistant to the declining price of the commercial computer, ensuring stability of gross profit.

With potential customers coming from various industries, industrial computers are mostly enhanced accordingly to increase their value-added before being sold to the final application supply chain. Value added enhancements are done via suppliers with engineering backgrounds like system integrators (SIs), distributors, software suppliers or value-add resellers.

Relationship chart of up-stream, mid-stream and down-stream

Upstream
Semiconductor chipset, electronic components, printed circuit board, liquid crystal panel, power supply, mechanism components, connectors

Mid-stream

• Single board computer, system products, touch panel PCs and monitors, self-service kiosks, digital signage players, industrial computer products, industrial computer peripheral products

Down-stream

- System integrators, distributors, software vendors
- End consumer
- C. Product development trend
 - (A) Combining AI, IoT, 5G, and HPC application development technologies: artificial intelligence, the Internet of Things, and 5G era gradually led to the future concept and the expected development of smart cities. The application market is growing towards more intelligence and diversification, and the industrial computer industry is still growing to a considerable extent space.
 - (B) Customers attach great importance to professional services and flexible customization capabilities: due to the multi-application market blooming everywhere, customers attach importance to product technical capabilities and flexible customized services; a small number of diverse production characteristics, high industry entry barriers, and high-function products The integration features require deep cultivation of the market and are quite competitive.
 - (C) The demand of security in the IIoT is heating up, and smart cities drive transportation and smart energy applications. In architecture of the IoT, information security application platforms integrating IT and OT are provided, as well as IIoT gateways.
 - (D) Dedicated platform for smart retail and smart medical care: The product has the advantages of professional design and modularization, and invests in R&D resources and software integration. With the development of retail business towards intelligence and intelligence, the retail industry is moving towards the sales environment application market that introduces immersive experience. In the part of intelligent medical treatment, the control host system of artificial intelligence testing instruments, AI data analysis and computing platform, mobile medical carts, telemedicine, etc. are the focus of future product development.
- D. Industrial competition

At present, there are many industrial computer companies which have the own advantages of flexible production and specializing in niche markets. Industrial computers are customized with a small number of diverse industrial characteristics. Each manufacturer has developed unique core capabilities in the vertical application field. In terms of product strategy, the Company emphasizes the R&D design engineering capabilities and flexible customization service capabilities, adheres to the goal of pursuing professional product certification and high quality, with strict quality control and after-sales technical services; currently it has obtained many well-known manufacturers. The Company has become a formidable player in the industrial computer industry.

Domestic manufacturers with key products similar to ours are listed as follows:

Key Competitor	Major Business Scope
Advantech	Industry measurement and control products, industrial computer products, industrial workstations, embedded computer cards, ultra-thin LCD computers, Ethernet switches, industrial-grade wireless solutions, serial communication cards
IEI	Industrial control interface card, industrial control motherboard, industrial computer products, industrial computer peripheral products
Aaeon	Single board computer and peripheral equipment, computer PC/104 series products, industrial workstation series
Adlink	Measurement products, automation products, communication, and computer products
Lanner	Network communication products, industrial computers, computer switches, embedded computers
iBase	Single board computer motherboard, embedded computer motherboard and system

(3) Research and Development

A. Ratio of R&D expenses to Revenue

Unit: in NT\$ Thousand / %

Item	2022	As of March 31, 2023
R&D expenses	570,785	137,755
Operating revenue	6,618,827	1,577,525
Ratio of R&D expenses to Revenue (%)	8.62	8.73

B. Technology or product developed successfully

Product Type	Item
IOT Products	 The ICO120-E3350 is an extremely compact industrial IoT gateway powered by the Intel[®] Celeron[®] processor N3350. The ruggedized designs feature fanless operation, -40°C to 70°C operating temperature range, and 9V to 36V DC wide power input with overvoltage and reverse protection. The IP67-rated outdoor edge AI system, AIE800-904-FL-DC, supports 9 to 36 VDC input with M12-type connector. It is based on the NVIDIA[®] Jetson Xavier[™] NX platform that features a powerful 6-core NVIDIA Carmel ARM[®] v8.2 (64-bit) processor delivering up to 21 TOPS of AI performance and integrates an advanced 384-core NVIDIA Volta[™] GPU with 48 Tensor Cores. The DIN-rail cybersecurity gateway, iNA200, is designed for operational technology (OT) network security. For demanding rugged environments, this fanless IIoT edge gateway comes with a wide operating temperature range of -40°C to 70°C and supports wide power input of 9 to 36 VDC with dual power input. The IPC972 is an industrial edge AI system with dual GPU support. The highly expandable edge computer supports the Intel[®] Xeon[®] or 10th gen Intel[®] Core[™] i7/i5/i3 processor with the ability to support two NVIDIA[®] GeForce RTX 3090 GPU cards.

Product Type	Item
	 The compact fanless in-vehicle embedded system, tBOX110, complies with ISO 7637-2 and is powered by the Intel Atom[®] x5-E3940 processor. It has a wide operating temperature range of -40°C to +70°C and 3Grms vibration resistance. The 10.4-inch stainless steel fanless touch panel computer, GOT810-316, is designed for the food, beverage, and pharmaceutical industries. To withstand high-pressure and steam cleaning, it is fully waterproof with an IP69K-rated stainless steel enclosure and IP66-rated M12-type I/O connectors.
Intelligent Design-in Service Products	 The SSK515 is an AIO (all-in-one) self-service kiosk featuring a 15.6-inch Full HD LCD display with a 10-point PCAP touch screen and 300 nits of brightness. The SSK515 also features the integrated plug-and-play Intel[®] SDM-L (Smart Display Module-Large), which provides high flexibility for system upgrade and maintenance. The SDM300S module functions as a built-in PC and upgrades the display system. The module also allows the display to be free from external players or signal conversion devices, providing the display computing capability and connection capability. The module can be inserted into a slim display, and it does not affect the installation layout. The mBOX100 is a medical-grade edge AI computing system with dual 4K displays. It complies with the IEC 60601 medical safety standard for use in a variety of hospital applications and healthcare environments. Aligning with excellent performance, the system offers Intel[®] UHD Graphics 620 and 15W TDPs for high-end image processing and provides HDMI and DisplayPort for applications requiring the displays of medical images. The MANO561 mini-ITX motherboard built with LGA1700 socket for the 12th generation Intel[®] CoreTM processors. It delivers high-speed connectivity with flexible I/O, impressive graphics in support of triple displays, and high reliability to bridge the next-gen AIOT applications.
Gaming Products	 The RSC201 is a state-of-the-art fanless edge AI computer vision system with Xilinx[®] AI accelerator that supports the simultaneous execution of multiple algorithms through the built-in multi-node function, delivering superior AI computing performance with low latency over other mainstream models in the market. Its compact size and wide operating temperature are designed to easily fit in various environments and the 5G wireless connection empowers rapid data transmission. The RSC101 supports the Hailo-8[™] edge AI processor, featuring up to 26 tera-operations per second (TOPS), to optimize demanding edge workloads for AI deployments in surveillance and security, intelligent manufacturing, smart agriculture, and transportation. With the support of dual GbE LAN ports for connection with IP cameras, the edge vision system is ready for high-speed video transmission solutions.

(4) Long-term and Short-term Business Development Plans

The Company has long-term global channel partners, and has subsidiaries in the United States, Europe, and Asia to serve key customers. More than 60 partners sell products and provide system integration services, and a variety of industrial IoT edge computing systems and edge AI computing platforms, Internet of Things gateways, touch panel computers, network security platforms, self-service kiosks, digital signage players, and medical system products. We will continue to promote digital transformation and global

localization, cultivate T-shaped talents with an international outlook, grasp the factors of industry changes in real time, gain insight into market sales opportunities, and continue to grow steadily. With own R&D and design advantages and flexible manufacturing capability, continue to deepen technology research and development and provide system integration services to meet the needs of the Domain application market.

- A. Short-term business development plan
 - (A) Business marketing strategy
 - a. Learn domain vertical application technology and meet customers' needs with domain know-how and integration services.
 - b. Toward digital transformation as the core of development, market globally with its own brand, focus on product development, manufacturing and sales, accumulate software and hardware integration technology, and provide customers with more information and diversified product applications.
 - c. Improve the subsidiary's R&D design team and high-level system assembly capabilities, directly serve the local market and deepen the customized services in the vertical application field.
 - d. Increase the value-added services of software and firmware, take design-in as the appeal, accelerate the added value of software and hardware integration, and improve service quality and customer satisfaction.
 - e. Use the Salesforce Service Cloud application and platform to manage and operate sales, marketing, customer service and IT best.
 - (B) Product research and development
 - a. Edge computing platform: towards miniature, modular, and intelligent design, strengthen the integration of embedded operating systems, and develop reliable system products such as wide temperature, vibration & shock resistance, dustproof, waterproof, and fanless operation.
 - b. IT/OT cybersecurity platform: provide IoT security solutions including information security application platforms and industrial IoT gateways.
 - c. Specialize in the AGV/AMR application market, and develop the AMR Builder Package solution to integrate software, sensor kits, peripheral, controller, and design services.
 - d. Digital signage player: provide cost-effective and high-performance models; through multiple screen output interfaces and customized software and firmware programs, achieve multi-screen splicing, system self-management.
 - e. Self-service kiosk: adopt a sleek, modularized design, with extended interoperability to facilitate the addition and upgrade of multiple functions. Feature a wide array of POS terminal functions as well as anti-collision design and support the easy assembly and deployment.
 - f. Medical grade computer: through customization design services, we can meet customers' needs for high-performance and compact-sized computer hosts, thereby accelerating the operation speed and efficiency of testing instruments.
 - g. Gaming industry-specific computer platform: develop dedicated hardware and application platforms for the global gaming and entertainment markets. The current product applications include solutions such as EGM, back-end management system, image processing, and Jackpot server.
- B. Long-term business development plan
 - (A) Business marketing strategy
 - a. With the advantages of own design service, flexible customization, and rapid integration services, we will continue to market globally with our own brand, establish more sales bases and technical bases, expand marketing channels and realize localization services, and manage long-term customer

relationships and projects management.

- b. Formulate strategies and tactics for global key customers, domain-focused system integrators, and channel partners, expand sales scale and assist customers to develop new markets.
- c. Long-term planning for global localization and form follows function-based organization, close to the US, Germany, UK, Italy, and European markets, and in-depth understanding of customer product needs in vertical application fields.
- d. Improve the regional design engineering team and high-level system integration capabilities, and realize localization and customization services in vertical application fields.
- e. Utilize cloud service applications and platforms, use IT technology to effectively manage customer relationships and manage project progress, and integrate digital marketing models to improve customer experience.
- (B) Product research and development
 - a. Edge Computing Platform: scan the pulse of the market and continue to develop towards the application market of automation, smart energy, machine vision, AGV/AMR, artificial intelligence and Internet of Things. Provide software and hardware integration services for specific vertical applications and obtain professional product certification.
 - b. IT/OT cybersecurity platform: target the industrial network security market to develop network appliance and edge computer with remote monitoring technology IPMI (Intelligent Platform Management Interface), high-speed Ethernet modules, and SDN (Software-Defined Networking) network security architecture.
 - c. Smart retail is developing toward intelligence. The retail industry will introduce an immersive sales environment. In the future, touch-sensitive computers with multiple Internet of Things technologies will be integrated, such as interactive self-service kiosk, digital signage, large-scale self-service ordering system, and mobile POS have become the mainstream of the new wave of smart retail.
 - d. Computers for medical equipment: combine with customer IT architecture to create a smart medical environment. The control host system of large-scale testing instruments, mobile medical carts, bedside computers and information computers are all the focus of future product development.
 - e. Gaming industry-specific computer platform: newly developed AI image recognition application products for the gaming industry and self-developed patented products, providing a full range of professional services, and assisting customers to import products in the fastest time.
- (C) Vertical Market Technology
 - a. Smart Internet of Things
 - i. Intelligent applications: Industrial IoT gateways are used in the energy field. Integrate information security protection, support industry standard protocols, such as Modbus, MQTT and other device management software, and provide a complete IIoT Gateway solution. The intelligent transportation platform is applied to vehicles, rails, and autonomous mobile devices, meeting the needs of actual application fields. Edge AI artificial intelligence application field, providing software and hardware integrated development kits and creating value with ecosystem partners.
 - ii. Industrial application computers are used in low-end applications in response to the M-shaped industry: launch cost-effective products for automatic application in general factories.

- iii. The embedded computer system with modular architecture emphasizes wide temperature range and flexible IO modular support capabilities. CPU controller and IO modules can be quickly and flexibly adjusted according to different market applications. Locked in the machine vision, AI, 5G, Industrial Cybersecurity, and AMR/AGV markets.
- iv. The touch-sensitive industrial panel computer launched cost-effective products for general light industry applications, and launched application-oriented products for high-end applications in smart manufacturing, medical care, rail transit, food processing plants, and automotive applications.
- b. Smart medical industry: all-round standard embedded system product line, with multi-function, high flexibility and expandability, through modular I/O and optional interface, tailor-made exclusive operation mode to satisfy customers project needs. Combining AI artificial intelligence with efficient and reliable computer hardware, deep learning technology makes medical technology more intelligent, improving medical care experience and treatment effectiveness.
- c. Smart retail: provide a series of smart display modules, modular touch panel computers, digital signage players as well as retail application solutions such as antibacterial open touch displays. Develop one-stop shopping solutions such as self-service kiosks and smart ordering in fast food stores, and exclusive customized services to meet customers' diversified needs.
- d. Gaming industry-specific computer platform: develop dedicated hardware and application platforms for the global gaming and entertainment markets, and integrate hardware and software expertise, AI image recognition application products, and self-developed patented products to provide a full range of professional services and solutions.

2. Market and Sales Overview

(1) Market analysis

A. Sales districts for main products

Unit: in N15 Thousand /								
Year		20	22	2021				
Sales Districts		Amount	%	Amount	%			
Local		475,216	7.18	311,165	6.14			
	America	2,902,492	43.86	2,236,558	44.12			
Evenort	Europe	1,502,537	22.70	1,105,720	21.81			
Export	Asia	1,655,536	25.01	1,400,938	27.63			
	Others	83,046	1.25	15,225	0.30			
Export Subtotal		6,143,611	92.82	4,758,441	93.86			
Total		6,618,827	100.00	5,069,606	100.00			

Unit: in NTS Thousand / %

B. Market share

Industrial computers have a variety of industrial characteristics. The Company continues to introduce new products and open up new markets, continuously striving to become a world-class leader by applying innovative technology in the fields of smart transportation, smart energy and factory automation. We foresee great potential for growth. Presently, there is no reliable or complete data nation-wide on the industrial computer industry. As such, it is impossible to clearly know the market share of the Company.

C. Future supply & demand and growth of market

From the early traditional industrial control to today's era of "artificial intelligence and IoT applications", the industrial computer industry continues to expand in the market and application projects. With Taiwan's professional expertise in various aspects of the computer industry, we are now acknowledged as the world's largest computer producing country. With rapidly increasing global demand, our industry has the advantage of the capability to support the computer hardware as well as the development and management of the corresponding applications. We expect the industrial computer market to expand grow consistently over the next decade.

- (A) Supply & Demand
 - a. Demand:

With the increasing expansion and demands of industrial IoT and Industry 4.0, we expect an inevitable trend in the development of 5G, AIoT, and edge computing, anticipating the rise of demand in smart factories, the robot industry, intelligent transportation, smart healthcare, renewable energy, smart retail, and smart city-related industries. In the continuous expansion of new applications, product categories are trending towards diversity and the pursuit of exclusive customization services. Overall, the market will continue to expand.

b. Supply:

Develop intelligent system products and align with strategic partners to fulfill the customers' demands. The Company values service and product quality and has established a professional quality engineering and customer service team to enhance customer relations, building a good reputation and goodwill to achieve vertical integration of the product value chain.

(B) Future Market Growth:

The demand for industrial PCs and related products is growing steadily year on year. In the future, with the continuous development of artificial intelligence

and the IoT, industrial computers will gradually penetrate into daily life (e.g., smart transportation, smart cities, smart factories, smart medical and retail, etc.). Hence, we expect the demand for industrial computers and the related products and services continue to heat up in the future.

- D. Competitive niche
 - (A) Comprehensive Product Lines and close to Market Demand In the industry, Axiomtek is one of the companies with a complete line of products and solutions. The Company's products include touch panel computers, machine vision systems, edge AI platforms, network appliances, digital signages, transportation application platforms, industrial Internet of things gateway, and embedded boards & modules.
 - (B) Leading R&D Technology and System Integration Service
 Focus on domain-focused technology development and innovation capabilities.
 Continuously develop vertical application market-specific solutions and enhance added value and product quality in the vertical application market.
 - (C) Global Sales Network

Establish a complete global marketing channel network, deepen customer relationships in various regions, understand customer needs and provide comprehensive services. To-date, we have maintained long-term cooperation and good interaction with many well-known large manufacturers.

(D) Professional Services Team

Our talented and diverse R&D team is well-versed in product specifications and related vertical application needs, and actively assist in servicing the customers. The team can quickly understand customer needs, provide prototypes in time and drive production, deploying the relevant engineering and technical personnel to respond to customers' questions, striving to match customer's special working environment and meet their service needs.

E. Positive and negative factors for future development, and response to such factors

(A) Positive factors

- a. Strong research, and development capabilities, smart modular products The Company has excellent research and development capabilities and has been marketing internationally for over 30 years. Our team of highly competent hardware and software engineers continuously innovate and develop products that meet various industrial needs for different industries and different needs, including smart factories, rail transit, medical, smart
- b. Vertical and horizontal industrial strategic alliance

retail, and gaming markets.

Form alliances with strategic partners to create complete solutions and plan joint marketing activities to increase brand awareness. In-depth development of the vertical application market, currently selected factory automation, smart transportation, smart energy, medical, and smart retail to jointly create a complete solution.

c. Brand awareness and strong global sales network

We work with dozens of distributors and value-added partners in five continents (Europe, America, Asia, Australia, and Africa). Our subsidiaries in Europe, the United States, Japan, and the mainland promote our brand and sell our products in the local market, building excellent relationships with customers and providing on-time support. Our order sources are stable and continue to grow.

d. Excellence in business management Effective product development and operational r

Effective product development and operational management in the industrial computer business require professional embedded technology and domain

know-how, emphasis on integration and service experience, continuous learning, and skills upgrade, which is challenging to implement. Also, market development is a long-haul process. As such, the entrance threshold of this business is relatively high and competitive.

- (B) Negative factors
 - a. The development trend of the vertical application market is becoming more complex, with emphasis on system integration capabilities towards AI applications.

Response measures:

Bring together market demand and customer-centric and obtain future technical requirements and market strategies through customized projects, quickly respond to product design engineering and Domain Know-How, and develop intelligent system products.

b. High export sales increasing exchange risks.

Response measures:

Presently, the Company's financial unit has appointed a person dedicated to collating exchange rate changes at any time, grasp the trend of exchange rate changes, and to provide timely information and advice on the most appropriate time to buy or sell foreign exchange, and the impact of exchange rate changes when quoting to customers, and to do well in supplier management. The above measures will ensure reasonable profits.

c. Market information deficiency

Response measures:

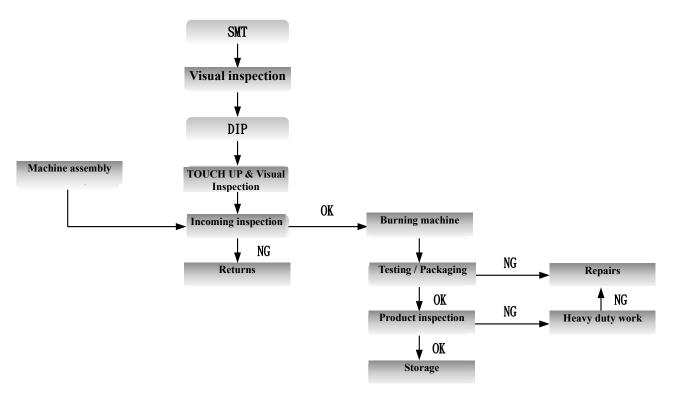
Customers are scattered in various industries, and most of them enter the market through distributors or subsidiaries to manage end customers. In the future, we will continue to establish more technical service bases, grasp technical issues or demand trends across fields and from multiple perspectives, and improve satisfaction and brand trust. Expand sales channels and realize local services, optimize customer management and project management, and make breakthroughs in innovative applications to accelerate industrial automation and digitalization.

- (2) Production Procedures of Main Products
 - A. Key purpose of main products:

Main Products	Primary Use / Functionality							
IOT Products	The Internet of Things and artificial intelligence are taking automation and smart manufacturing to a new level, allowing more devices to cooperate with each other, gain insight into each other, and achieve greater efficiency. The Company's industrial computers, AI edge computing systems, industrial touch panel computers, and IoT-related gateway & cybersecurity platforms are rich in functions to meet the challenging operational requirements in the automation industry, while providing flexible and customized services.							
Intelligent Design-in Service Products	Smart display modules, digital signage players, antibacterial open touch displays, and self-service kiosks realize smart retail application solutions. AI artificial intelligence has not only been widely used in daily life, but also entered the medical industry and promoted digital transformation. It integrates embedded computing technology and tailor-made platform solutions for OEM and ODM business.							

Main Products	Primary Use / Functionality						
Gaming Products	Develop dedicated platforms for the global gaming and entertainment market, integrate hardware and software expertise, AI image recognition application products, and self-developed patented products to provide a full range of professional services and solutions.						

B. Manufacturing Process of Main products



(3) Supply status of main materials

Over the years, the suppliers of the main raw materials of the Company's products have come from large domestic and foreign manufacturers with good quality reputation and maintained long-term stable cooperation relationship, so that the Company is not lacking in the production of raw materials. List of main suppliers:

Name of Material	Domestic and Foreign Supplier
Chip sets, central processing units	Synnex, Arrow
IC	Arrow, Anewer, WT, Avnet
Memory & storage module	Innodisk, Transcend
РСВ	Everlast Win, Circuitech
LCD panel	Kyocera, Promate, Innotron
Power supply	FSP Group (FSP)
Industrial computer casing	Tzang Yang, Rong Feng
Connectors	Supercon, Conn-Link
Capacitor	Nichidenbo, Berechiah

(4) List of any suppliers and clients accounting for 10 percent or more of the Company's total procurement (sales) amount in either of the 2 most recent fiscal years, the amounts bought from (sold to) each, the percentage of total procurement (sales) accounted for by each, and an explanation of the reason for increases or decreases in the above figures.

Unit: NT\$ Thousand

	2022				2021			Up to the preceding quarter of the current fiscal year (Note 2)				
Item	Name	Amount	Percentage of Annual net Purchases (%)	Relationship with the Issuer	Name	Amount	Percentage of Annual net Purchases (%)	Relationship with the Issuer	Name	Amount	Percentage of Net Purchases up to the Preceding Quarter of the Current Fiscal Year (%)	Relationship with the Issuer
1	Supplier A	669,615	15.08	N/A	Supplier A	528,161	14.03	N/A				
	Others	3,771,651	84.92	N/A	Others	3,236,059	85.97	N/A	None			
	Net procurement	4,441,266	100.00		Net procurement	3,764,220	100.00					

A. Information on Major Suppliers for the Most Recent 2 Years

Note 1: List all suppliers accounting for 10 percent or more of the Company's total procurement amount in the 2 most recent fiscal years and the amounts bought from each and the percentage of total procurement accounted for by each. If the company is prohibited by contract from revealing the name of a supplier, or a trading counterparty is an individual person who is not a related party, it may use a code in place of the actual name.

Note 2: Up to the date of the printing the annual report, there was no financial information recently audited and attested or reviewed by the CPAs for the most recent period.

Explanation of the reason for increases or decreases: Mainly due to the Company's procurement strategy and consideration of changes in market prices, there has been an increase or decrease in procurement from its suppliers.

B. Information on Major Customers for the Most Recent 2 Fiscal Years

Unit: NT\$ Thousand Up to the preceding quarter of the current fiscal 2022 (Note 3) 2021 (Note 3) year (Note 2) Percentage of Item Net sales up to Percentage of Percentage of Relationship the Preceding Relationship Relationship Annual Net Name Amount with the Name Amount Annual Net Name Amount with the Issuer with the Issuer Ouarter of the Sales (%) Sales (%) Issuer Current Fiscal Year (%) Others 6,618,827 100.00 N/A Others 5,069,606 100.00 N/A 1 None Net sales 6.618.827 100.00 Net sales 5,069,606 100.00

Note 1: List all customers accounting for 10 percent or more of the Company's total sales amount in the 2 most recent fiscal years and the amounts sold to each and the percentage of total sales accounted for by each. If the company is prohibited by contract from revealing the name of a customer, or a trading counterparty is an individual person who is not a related party, it may use a code in place of the actual name.

Note 2: Up to the date of the printing the annual report, there was no financial information recently audited and attested or reviewed by the CPAs for the most recent period

Note 3: There were no customers who reached more than 10% of the total sales in 2022 and 2021.

				Un	it: PCS; NT	\$ Thousand	
Year	2022			2021			
Output Main Products	Production Capacity	Production Volume	Production Value	Production Capacity	Production Volume	Production Value	
IOT Products	770,353	809,725	2,349,408	788,767	921,900	2,315,021	
Intelligent Design-in Service Products	513,126	488,112	1,413,922	612,267	597,351	1,429,995	
Gaming Products	367,771	349,843	989,905	247,139	241,118	567,969	
Others	80,000	125,283	364,142	80,000	153,992	388,427	
Total	1,731,250	1,772,963	5,117,377	1,728,173	1,914,361	4,701,412	

(5) Production Volume and Value in the Most Recent 2 Fiscal Years

Note: Production capacity refers to the quantity that the Company can produce using existing production facilities in normal operations, after consideration of factors such as necessary suspensions of operations and holidays.

(6) Sales Volume and Value in the Most Recent 2 Fiscal Years

						Unit: H	PCS; NT\$	Thousand	
Year		202	22		2021				
Sales	Sales Local		Export		Local		Export		
Main Products	Volume	Amount	Volume	Amount	Volume	Amount	Volume	Amount	
IOT Products	23,835	241,350	165,859	2,548,214	13,475	159,124	155,174	1,960,408	
Intelligent Design-in Service Products	19,672	115,733	82,190	1,669,152	24,556	73,764	102,318	1,463,240	
Gaming Products	2,613	40,197	286,683	958,038	519	8,889	287,082	553,567	
Others	546,292	77,936	447,153	968,207	548,269	69,388	315,138	781,226	
Total	592,412	475,216	981,885	6,143,611	586,819	311,165	859,712	4,758,441	

3. Employee Statistics

Fiscal Year Item		2022	2021	As of March 31, 2023 of the Current Fiscal Year
	Sales	125	108	123
	G&A	131	118	130
Number of Employees	R&D	290	296	302
Linployees	Manufacturing	277	247	272
	Total	823	769	827
	Average Age	40.47	39.79	40.68
Ave	rage Years of Service	7.26	7.26	7.49
	Ph.D.	0.24	0.26	0.24
Education	Master's Degree	17.25	18.34	17.29
Distribution Percentage	College	61.36	61.25	61.91
(%)	Senior High School	18.59	18.08	18.38
	Below Senior High School	2.56	2.07	2.18

4. Disbursements for Environmental Protection

Any losses suffered by the Company in the most recent fiscal year and up to the annual report printing date due to environmental pollution incidents (including any compensation paid and any violations of environmental protection laws or regulations found in environmental inspection, specifying the disposition dates, disposition reference numbers, the articles of law violated, the content of regulation violated and the content of the dispositions), and disclosing an estimate of possible expenses that could be incurred currently and in the future and measures being or to be taken. If a reasonable estimate cannot be made, an explanation of the facts of why it cannot be made shall be provided.

- Total of losses and disposition due to environmental pollution In the most recent year and up to the annual report printing date, there was no loss or punishment due to environmental pollution.
- (2) Future plans (including improvement measures) and potential expenses. The nature of our Company's business does not give rise to environmental pollution incidents; as such, there is no need for specific preventative measures to be implemented. All waste generated from our business operation is handled by a qualified professional waste management vendor.
- (3) Adherence to the EU Restriction on Hazardous Substances (RoHS) guide

The Company's response to RoHS can be categorized as follows:

A. Supply chain management:

To ensure that raw materials and component parts meet the standards for environmental protection, the environmental protection team has already disseminated the guidelines and provided relevant training and guidance to the suppliers. This green supply chain is regularly audited with measures in place to gradually phase out non-compliant suppliers, driving root cause management to minimize risks.

B. R&D management:

All component parts and raw materials used by the R&D Division must come with environmentally friendly certificates. If R&D needs to change materials or any component parts, the supplier must present the corresponding certification for these materials or parts, which will be assessed by the R&D engineers.

C. Product quality management

At the time of incoming inspection, all materials are subject to XRF testing to confirm that they do not contain restricted or banned substances. When the final product is made, a reverse test analysis must be performed to determine again compliance with EU RoHS regulations.

D. Manufacturing and production:

All production bases of the Company ae equipped to produce environmentally friendly products, including the material management systems, process control and lead-free production equipment, and since 2006, have obtained certification of many world-class manufacturers. Since Q4 2005, production began for RoHS-compliant products. Currently, the products being developed by the Company have fully met the requirements of EU RoHS, and the related products are being sold in the market.

- 5. Labor Relations
 - (1) Employee benefits, continuing education, training, retirement systems, and the status of their implementation, as well as the status of agreements between labor and management, and all measures aimed at preserving the rights and interests of employees.
 - A. Employee benefits: The Company aims to create a safe working environment, fulfill the corporate social

responsibility, and take care of employees. In addition to providing labor and health insurance, pensions, family care leave, medical leave, pre- and post-natal leave, paternity leave, and childcare leave, etc. in accordance with the law, other employee benefits are listed below:

- (A) For the Xizhi headquarters, implement flexi-time working hours and provide free commute to and from work (XinDian Line, ZhongHe Line).
- (B) Employee welfare committee is set up to plan and implement a varied welfare system, including family day activities, tourism subsidies, wedding and funeral welfare subsidies, hospitalization condolences for injuries, maternity subsidies, sports competitions, departmental dim sum funds, special store discounts and both. Artistic humanities, sports and fitness, puzzle fun, parent-child interaction, and other multi-social activities.
- (C) In addition to labor and health insurance, the Company also provides group insurance for all employees, including accidents, cancer prevention and hospitalization. Employees can pay a token sum so that the Group insurance coverage can be extended from the employees to their family members.
- (D) Employee health checkups are carried out on a regular basis every year. In addition, professional vocational nurses and doctors are stationed in the factory regularly, and they will patrol the Xizhi headquarter and Beitou factories to help take care of the health of colleagues.
- (E) Travel insurance and medical insurance for overseas business travel. Compensatory leave will be given in case of national holidays during overseas business trips.
- (F) In addition to the salary fixed at the end of the year, there are three incentive bonus payments.
- (G) Employee incentive compensation is paid twice a year.
- (H) Performance bonuses are issued based on the achievement of operational goals.
- (I) Provide internal and external training courses with the goal of continuously nurturing talents.
- (J) At the Xizhi head office, there is a free gym, yoga classroom, library, staff saloon, breastfeeding room, health room, and a self-service shop and a beautiful working environment.
- (K) At the staffing hall of Beitou Factory, there is a nursing room, a library and audio-visual equipment, providing a friendly workplace for colleagues to study and use.
- (L) There is an art gallery each at the Xizhi headquarters and the Beitou factory which regularly display artists' works and organize arts-related lectures. In addition to art appreciation, it also relieves the body and mind of the employees.
- (M) In recent years, the Company has continued to participate in the Ministry of Labor's "work-life balance" award event, holding several health seminars, stress relief seminars and parent-child health activities every year to help colleagues achieve work-life balance.
- (N) The Company has implemented the "Employee Stock Ownership Trust" since February 2022. Employees who have worked for one year can choose to allocate a certain amount from their salary to purchase company stocks every month, and the Company also allocates 30% of the amount as a bonus. With the spirit of long-term investment, the Company helps colleagues save the second retirement fund.
- B. Skills upgrade & training The Company has "education and training management procedures" to establish the

Company's education and training system and norms and assist all levels of personnel that are involved in all aspects of quality and environmental management activities to have access to appropriate and necessary education and training. This will enhance their knowledge, skills, and quality, and improve work efficiency, increasing the Company's overall quality. Annual education and training programs are planned according to training needs, and the scope incudes on the job training, programs targeted by corporate level, professional expertise, projects, and also self-teaching programs. Education and training programs are funded by the annual education and training budget. It also has established an online learning platform, mobile phones, tablets, PC & NB can be used online, the arrangement of online training courses can be learned at anytime, anywhere. The actual expenditure on staff education in the past year was NT \$1,832,891. Training methods include:

- (A) Internal training: The HR unit organizes or facilitates various internal training courses in accordance with the annual education and training plan.
- (B) External training: In order to strengthen the professional knowledge and improve management skills of the employees, the parties must submit an application for training and training according to the annual education training plan.

Item	Number of Classes	Total Number of Person	Total Hours	Total Expenses (NT\$)
1. Training for specific organizational levels	29	746	199	1,123,914
2. Training by profession	47	344	193	57,350
3. Training by project	3	146	11	95,350
4. Self-Learning	159	1296	341	556,277
Total	238	2,532	744	1,832,891

Employees related to ensuring the transparency of the Company's financial information have, in accordance with the relevant regulations, attended classes organized by external institutions. The resultant certificates are as follows:

Title	Name	Trainin From	ng Date To	Organizer	Name of Course	Hours
Vice President Head of Accounting & Finance	Jane Hsu	2022/10/03	2022/10/04	Accounting Research and Development Foundation	Continuing education for Head of Accounting Officer	12
Chief Corporate Governance			2022/06/27	Accounting Research and Development Foundation	Performance evaluation practices related to "ESG sustainability" and "Risk management" of ESG enterprises	3
Governance			2022/08/25	Taipei Exchange	Insider equity publicity seminar for OTC and emerging OTC companies	3

Title	Name		ng Date	Organizer	Name of Course	Hours	
		From	То	organizer		Houis	
		2022/09/27	2022/09/27	Taiwan Corporate Governance Association	How Audit Committee interpret and use audit quality indicators (AQI)	3	
		2022/10/11	2022/10/11	Taipei Exchange	Listed companies - release of reference guidelines for Independent Directors and Audit Committee to exercising powers and publicity meeting for Directors and supervisors	3	
Deputy of principal accounting officer & Report preparer	YM Huang	2022/09/26	2022/09/27	Accounting Research and Development Foundation	Continuing education for Head of Accounting Officer	12	
		2022/09/20	2022/09/20	The Institute of Internal Auditors- Chinese Taiwan	Discussing the new position of internal auditing from a case - the intersection of ethics and law	6	
Head of Internal Auditor	Alex Mou		2022/10/14	2022/10/14	The Institute of Internal Auditors- Chinese Taiwan	How to use digital technology to explore and improve operational process and fraud detectiondiscussion on auditing practice	6
		2022/10/17	2022/10/17	The Institute of Internal Auditors- Chinese Taiwan	Audit practice discussion on enterprise cost and value creation	6	
Deputy of head of	Wen Lan	2022/10/24	2022/10/24	The Institute of Internal Auditors- Chinese Taiwan	Case analysis of Trade Secret Act and non-competition	6	
Internal Auditor		2022/11/28	2022/11/28	The Institute of Internal Auditors- Chinese Taiwan	Interpretation of financial analysis indicators and management risk prevention	6	

C.

Pension system implementation:

- (A) The Company has a defined benefit pension plan in accordance with the Labor Standards Law, covering all regular employees' service years prior to the enforcement of the Labor Pension Act on July 1, 2005 and service years thereafter of employees who chose to continue to be subject to the pension mechanism under the Law. Under the defined benefit pension plan, two units are accrued for each year of service for the first 15 years and one unit for each additional year thereafter, subject to a maximum of 45 units. Pension benefits are based on the number of units accrued and the average monthly salaries and wages of the last 6 months prior to retirement. The Company contributes monthly an amount equal to 2% of the employees' monthly salaries and wages to the retirement fund deposited with Bank of Taiwan, the trustee, under the name of the independent retirement fund committee.
- (B) On July 1, 2005, the Company established the pension mechanism for the distribution of pension funds in accordance with the "Labor Pension Act" which is applicable to employees of ROC nationality. For the employees electing to adopt the "Labor Pension Act" for retirement, the Company allocates 6% of the respective monthly salary to their individual personal

pension account at Labor Insurance Bureau. Pension will be disbursed on the basis of the deposit in the personal pension account with the accumulated sum payable monthly or in lump sum.

D. The agreement between labor and management and the maintenance measures of various employee rights:

Since its inception, the Company has placed great importance on employee welfare and their mental and physical well-being. The personnel regulations formulated by the Company are in line with the "Labor Standards Law" and related labor regulations, and the human resources management and development are implemented with the business philosophy of "human management". The Company has established an internal network information platform (EIP), which includes the Company's vision and mission, group organization and contact information, department bulletin board, management system and form, learning development and employee's space and other related service platforms. The best medium for information communication.

In addition to the formal announcement method, a monthly e-newsletter is published to help colleagues understand the Company's activities, provide information on the Company's operations and product development, and establish a channel for employee interaction and sharing. With the limited interaction between staff and management, this provides a forum for employees to find a solution to their problems. The Company has not encountered any disputes with the employees in recent years.

- (2) In the recent year and up to the date of printing of the annual report, losses due to labor disputes (including the violation of the Labor Standards Act by the labor inspection results, the date of the punishment, the name of the punishment, the violation of the regulations, the content of the violation, and the content of the punishment), and disclose the estimated amount and countermeasures that may occur at present and in the future:
 - A. The Company's labor-management relationship is harmonious, and the personnel-related management system is based on the Labor Standards Act.
 - B. The Taipei City Labor Bureau sent a notice letter on August 1, 2022, with the document number: Taipei City Labor No. 11160283302, and submit Taipei City Labor No. 11160283301 penalty letter.
 - a. For violation of the provisions of Article 32, Paragraph 2 of the Labor Standards Act (exceeding the statutory limit for extended working hours), a fine of NT \$300,000 has been imposed in accordance with Article 79, paragraph 1, subparagraph 1, and Article 80-1, paragraph 1 of the same law.
 - b. Affected by the epidemic, the government stopped the introduction of foreign migrant workers, coupled with the loss of manpower for factory production line operations, and the imbalance of Taiwan's labor market, resulting in a long-term shortage of labor at the grassroots level, and overtime can only be used to make up for the loss of production capacity. After the epidemic is over, foreign migrant workers can be introduced normally, and the phenomenon of excessive overtime due to shortage of manpower can be improved. In addition, the night shift allowance has been included in the calculation basis of extended working hours wages.
- (3) Work environment and safety measures:

Since 2005, the Company has introduced the ISO14001 Environmental Management System. Its environmental policy is "Environmental Unlimited, Resource Sustainability". With the policy and limited resources, the Company has continuously improved and improved its working methods and management skills through the participation of all employees. To enable the Company's products, service quality, and environmental management to meet the needs of customers; in addition to comply with international environmental regulations and customer needs, when the materials and suppliers recognize and require manufacturers to provide inspection reports or compliance declarations for restricted hazardous substances In the case of REACH/ROHS/non-conflict metal/package directives, manufacturers are required to provide corroboration to become qualified suppliers, and purchase X-Ray to test the materials to ensure compliance with regulatory requirements.

The Company has an employee health and safety management team and personnel. In addition to complying with safety and health regulations, the Company also cooperates with international and Taiwan safety and health management systems to implement hazard risk management in the process of research and development, manufacturing, testing and sales of the Company's products. Conducting hazard assessment and continuous improvement of risk in the work area and work area and instilling correct occupational safety and health information of colleagues through pre-employment safety and health training, occupational safety and health training, safety promotion, fire drills and escape drills in order to reduce occupational safety and health accidents, and to protect employees' responsibilities.

The Company attaches great importance to the safety of employees' work. The Company's safety and health matters are in compliance with government regulations. In order to continuously improve the working environment to prevent occupational injuries, the Company has obtained OHSAS18001/TOSHMS occupational safety and health management system certification in 2010. In 2019, it was transferred to ISO45001 / CNS45001 occupational safety and health management system and supports the safety of colleagues. The right to work in health, gradually standardize safety and health operations, specify various operating procedures and methods, implement equipment inspections, strengthen employee safety and health education and training, and prevent occupational disasters; in addition, in order to ensure that the operating environment continues to meet safety and health. Standards, the Company regularly monitors the drinking water quality, lighting, carbon dioxide concentration and chemical air concentration in the employee's working environment to ensure the quality of the working environment and protect the health of employees to avoid occupational diseases.

The Company has a special first-level management unit for safety and health affairs according to the relevant laws and regulations of the occupational safety and establishes an occupational safety and health committee. The general manager serves as the Chairman, and comprehensively manages the safety and health of the Company and other employees. There are 15 members, of which 8 are representatives related to labor health and safety, labor-related labor representatives, which is more than 50% of the committee.

The Company regards employee health management as an important issue. Since its establishment in 1990, it has arranged health checkups for employees of all ages every year and has arranged inspection programs superior to the regulations every year to enable employees to develop early protection concepts. Since 2006, from the beginning of the year, we will organize sports conferences every year to plan group matches such as basketball, badminton, dodgeball, brigade relay, and fun competitions, encourage employees to exercise and promote teamwork. In 2019, we began to hire professional nurses and special physicians to provide on-site services to assist employees in performing personal health management and care, and to continuously improve the processes and environment that may cause work hazards to achieve corporate social responsibility for caring for employees. However, due to the impact of the epidemic, activities such as employee health checks and sports games that are likely to cause employee gatherings been suspended in 2021. After the epidemic slowed down in early 2022, the Company immediately planned to conduct annual employee health checks, so that colleagues can feel the Company's concern for employee health care.

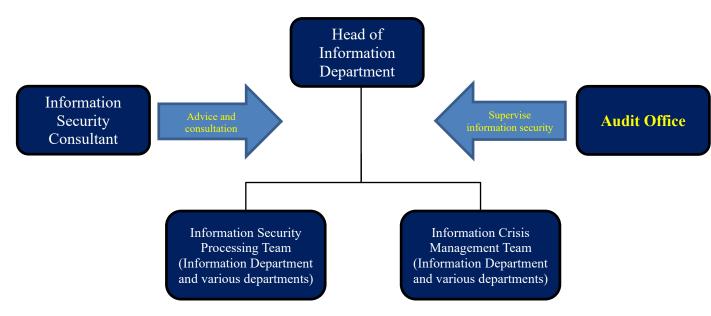
In 2021, the Company completed the SMETA external audit and verification for the first time. In addition to providing a safe and friendly workplace, the Company also attaches great importance to the rights of the Company's employees, respects the employment relationship of employees' free choice, respects the freedom of association and the right to collective bargaining, and adopts formal The employment relationship does not allow harsh and inhumane treatment of workers, no child labor is allowed in the Company, and discrimination is strictly prohibited to ensure compliance with local labor regulations.

(4) Code of Conduct & Moral Behavior

To maintain the trust and harmony of the employee-management relationship, employees should fulfill the following obligations:

- A. The Company's business, customer situation and trade secrets should be kept highly confidential and must not be disclosed.
- B. Develop ethical integrity, pay attention to maintaining the Company's reputation, and not abuse the position by requiring customers or manufacturers to entertain, give gifts or accept commissions, gratuities, and other improper benefits.
- C. Do not use drugs, gamble, or engage in any activities that are illegal or could potentially affect the reputation of the Company.
- D. In accordance with the "Code of Conduct for Listed Companies", the "Axiomtek Code of Conduct & Ethical Behavior "will be established so that employees and stakeholders can better understand and comply with the Company's standards.
- E. In accordance with the "Code of Conduct for Listed Companies", the "Guideline for Integrity in Business Operations" and "Axiomtek Code of Conduct & Ethical Behavior "are established. Business activities are conducted on the basis of fairness, honesty, trustworthiness and transparency. Implement the integrity management policy and actively guard against dishonesty.
- F. In 2022, all employees have completed the 1-hour "Integrity Management" education and training course.
- G. From 2022, the integrity management course has been extended to overseas subsidiaries, and the Chinese subsidiary employees have completed the 1-hour "Integrity Management" education and training course.
- 6. Cyber Security Management
 - (1) The cyber security risk management framework, cyber security policies, concrete management programs, and investments in resources for cyber security management.
 - A. The framework of cyber security risk management:
 - a. The Intelligent Information Division is the responsible unit for cyber security risk management and is equipped with one cyber security supervisor and several professional information technology personnel to be responsible for formulating, planning and implementing the cyber security risk management policies, and regularly report the Company's cyber security governance to the Board of Directors.
 - b. The Company's audit office is the supervisory unit of cyber security risk management which is responsible for supervising the implementation of cyber security policy. If there is any defect found in the audit, it will require the inspected unit to propose relevant improvement plans and specific actions, and regularly track improvement results to reduce cyber security risks.

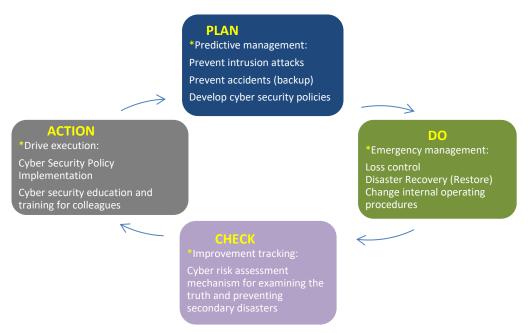
c. Cyber security risk management framework:



B. Cyber security policies

Cyber security which refers to such effort to prevent information and communication system or information from being unauthorized access, use, control, disclosure, damage, alteration, destruction, or other infringement to assure the confidentiality, integrity and availability of information and system. The Company's cyber security management policy is as follows:

a. Cyber security must be strengthened, and P.D.C.A is indispensable: In order to promote the Company's cyber security management system to be implemented, effectively operated, supervised and managed, continuously improved and maintained in accordance with the P.D.C.A (Plan-Do-Check-Act, PDCA) cycle process management Confidentiality, integrity and availability of the Company's critical information systems.



- b. Risk management and diligent control, and continuous operation is the most reliable: This policy aims to reduce the frequency of information security management and operation risks and computer virus hazards to interrupt services, strengthen the awareness of information security among corporate colleagues, reduce information security incidents, and strengthen Organize internal and external risk management, improve customer satisfaction with the Company's quality and achieve the goal of sustainable business operations.
- C. The concrete management programs
 - a. Cyber security incident which refers to an event where the state of the system, service or network, through identification, likely shows violation of the cyber security policy, or failure of the security protective measures, thus adversely affect performance of information and communication system function and constitute a threat against the cyber security policy.

Prevention cyber security incidents (beforehand)

- prevent intrusion
- Antivirus
- Accident Prevention (Backup)
- Anti-leakage

Handling cyber security incidents (beforehand)

- Prevent disasters from spreading
- stop loss
- Shortest time recovery (restore)

Investigate cyber security incidents (beforehand)

- Survey
- check
- review
- Continuous Improvement (P.D.C.A.)
- Risk control to prevent recurrence

Item	Description	Tolerance Risk	Countermeasures	Expected Outcomes	Tolerate Residual Risks
Risk of Cyber Security	 Hacking Data Breach Computer poisoning 	No	 Firewall, anti-virus software, regularly update the virus pattern and scan the virus. Regular Windows Updates. The AD password is changed regularly. M365 and SSL VPN use MFA mobile multi-factor authentication. OpenDNS web filtering. Using the M365 cloud service, even if it is encrypted by hackers, the files 	Reduce the chance and impact	Yes
Risk of Information Service Interruption	The Company's mainframe, network or other information-related equipment cannot be used due to man-made or unexpected disasters	No	 before encryption can be reversed. 1. The emergency UPS in the computer room can supply power to the host for about 4 hours when the power is cut off. 2. Using M365 cloud service, even if the server equipment is damaged, employees can still send and receive emails and access cloud files normally. 3. The server performs backup according to the backup 321 principle. 4. Offsite backup. 5. Cloud backup. 	Reduce the chance and impact	Yes

b. Cyber Security Management

c. The challenges faced by Cyber security, such as ATP advanced continuous attacks, DDoS attacks, ransomware, social engineering attacks, information theft and other Cyber security issues, the following strategies have been adopted:

(a) Improve IT infrastructure

- i. The server host is replaced, the hardware is fully updated to Dell R740 server, and the operating system is fully upgraded to Windows Server.
- ii. Increase the external network bandwidth, update the high-speed bandwidth manager, and solve the situation of insufficient external bandwidth.
- iii. Upgrade the dedicated line to improve the quality of the Company's dedicated line.
- iv. Establish a remote backup line and mechanism: Back up the factory data to a third place and cloud.
- v. RD Lab test equipment environment is isolated.
- vi. Improve endpoint security, replace anti-virus software with more comprehensive protection, and provide integrated patches. Prioritize through vulnerability analysis and repair programs, and provide repairs, automatic detection of behavioral intrusion patterns, and antivirus software cloud protection to detect and automatically detect threats from multiple sources.

(b)Strengthen the backup mechanism

- (c)Strengthen the Information Security Checking System (ISMS)
- (d)To evaluate the introduction of the ISO 27001 information security management system, first to upgrade the IT infrastructure and various mechanisms, and to apply the spirit of ISO 27001 information security: review, check, review, and continuous improvement (P.D.C.A.). Whether it is server upgrades, endpoint protection, network external bandwidth, backup mechanisms, etc., all continue to strengthen. ISO27001 is about to be revised. The Company expects to introduce a new version of ISO27001 in 2023 to continuously improve and enhance information security.

(e)Assess whether to purchase information security insurance.

- d. Resources devoted to Cyber security management:
 - (a)Upgrade M365 cloud collaboration and import ATP advanced threat protection to improve enterprise infrastructure security.
 - (b)Import Microsoft Gold-level Cyber Security SI-Free System to continuously improve enterprise cyber security.
 - (c)Import Microsoft Defender for Identity and Microsoft Defender for Endpoint to comprehensively improve AD account management and user endpoint security.
 - (d)Import Azure cloud backup, back up important systems locally and then copy them to the cloud.
 - (e)Regular social engineering phishing email drills to enhance employees' information security awareness. The first social engineering phishing email drill will be conducted in 2021. 41.09% of those who clicked on the link and 2.19% who entered further information. Nearly 40% of the colleagues clicked the link without finding any abnormality, but they were alert and did not enter

any more information after clicking the link. On October 5, 2022, the second social engineering drill was conducted, and the click-through rate dropped to 6%. After the second rehearsal, colleagues always ask the information unit if there is an abnormality in information security. It is obvious that employees' awareness of information security has increased year by year. In the future, a drill will be carried out regularly every year.

- (f) Regular cyber security education and training to implement employee information security knowledge. The information security education training for social engineering drills is arranged every year. If the colleagues have a click on the link, they will request to attend the information security education training and test courses. The information security education training in 2022 has been completed on November 3, and is planned to be carried out regularly every year.
- (g)Join the CERT Computer Emergency Response Team and the CSIRT Computer Information Security Incident Response Team organization.
- (h)Report to the Board of Directors regularly on the implementation of cyber security According to Article 9 of the "Regulations Governing Establishment of Internal Control Systems by Public Companies", the relevant internal operation regulations of the computerized information system, with the IT Department as the responsible unit, is responsible for formulating cyber security policies, planning and implementation of cyber security policy promotion and implementation and regularly report to the Board of Directors on the Company's information security governance. The implementation of cyber security governance has been reported by the head of IT Department in Board of Directors on October 27, 2022.
- (2) Losses suffered by the Company in the most recent fiscal year and up to the annual report printing date due to significant cyber security incidents, the possible impacts therefrom, and measures being or to be taken: None.

7. Important Contracts

Review of the Group's supply contracts that are current or due to expire in the current, technical collaboration contracts, engineering contracts, long-term loan contracts and other factors that affect the interests of investors as follows:

Nature of	Parties		and End Dates	Major Content	Restrictive
Contract		From	То	5	Clauses
License	American Megatrends International, LLC	2020/06/12	2023/06/11	Software license	None
Services	Taiwan Secom Co., Ltd.	2020/10/30	2023/10/30	Security services	None
Trading	Phoenix contact Development and Manufacturing, INC.	2020/03/05	2024/03/04	Product procurement	None
Trading	Largan Precision Co., Ltd.	2021/07/06	2024/07/05	Product procurement	None
Cooperate	Turing Drive Inc.	2021/12/30	2023/06/20	Autopilot related software and edge AI computing platforms	None
Cooperate	Industrial Technology Research Institute.	2022/07/01	2025/06/30	FPGA-Based Robotic Computing powered by Xilinx AI	None
Undertake	AI-WWID Corp.	2022/07/08	2023/07/31	Demolition and scaffolding	None
Undertake	AI-WWID Corp.	2022/10/28	2023/07/31	Civil engineering	None
Undertake	AI-WWID Corp.	2022/11/07	2023/07/31	Mechanical and electrical engineering	None
Trading	Show Chi Corp.	2022/08/22	2023/07/31	Elevator procurement	None
Trading	Ascentex Industry Corp.	2022/11/21	2023/07/31	Equipment procurement	None

VI. Financial Information

1. Five Years Financial Summary

(1) Condensed Consolidated Balance Sheets and Consolidated Statement of Comprehensive Income Condensed Consolidated Balance Sheet

			Fina	ncial Information	for Most Recent :	5 Fiscal Years (No		NT\$ Thousand Financial
Item	Fise	cal year	2022	2021	2020	2019	2018	Information as o (date) of the Current Fiscal Year (Note 2)
Current Assets			3,784,834	3,275,093	2,501,447	2,551,918	2,611,168	
Property, Plant a	and Equipmer	nt	1,775,555	1,670,465	1,144,409	1,178,845	1,202,215	
Investment Prop	erty		37,983	38,479	85,193	86,241	139,820	
Intangible Asset	S		117,218	114,769	113,714	125,710	102,965	
	Before Adjus	stment	295,781	236,885	198,754	174,338	83,280	
Other Assets	After Adjusti (Note 4)	ment	349,531	265,014	198,754	174,338	83,280	
	Before Adjus	stment	6,011,371	5,335,691	4,043,517	4,117,052	4,139,448	
Total Assets	After Adjusti (Note 4)	ment	6,065,121	5,363,820	4,043,517	4,117,052	4,139,448	
Current	Before Distri	ibution	2,074,219	1,863,533	1,100,141	949,930	1,596,053	
Liabilities	After Distrib	ution	2,303,293	2,138,651	1,317,095	1,277,498	1,894,837	
Non-Current	Before Adjus	stment	383,300	393,885	309,598	569,723	180,406	
Liabilities		ment	437,050	422,014	309,598	569,723	180,406	
		Before Adjustment	2,457,519	2,257,418	1,409,739	1,519,653	1,776,459	
	Before Distribution	After Adjustment Note 4)	2,511,269	2,285,547	1,409,739	1,519,653	1,776,459	
Total Liabilities		Before Adjustment	2,686,593	2,532,536	1,626,693	1,847,221	2,075,243	
		After Adjustment Note 4)	2,740,343	2,560,665	1,626,693	1,847,221	2,075,243	
Equity Attributathe Parent Com	able to the Ov		3,553,852	3,078,273	2,633,778	2,597,399	2,362,989	
Share Capital	· · ·		923,314	959,923	849,850	864,911	797,245	
Capital Surplus			633,715	533,041	330,595	245,919	214,960	
Retained	Before Distri	ibution	2,001,103	1,661,936	1,492,308	1,513,202	1,355,014	
Earnings			1,772,029	1,386,818	1,275,354	1,185,634	1,056,230	
Other Equity	•		(4,280)	(76,627)	(38,975)	(26,633)	(4,230)	
Non-Controlling	g Interests		-	-	-	-	-	
	Before Distri	ibution	3,553,852	3,078,273	2,633,778	2,597,399	2,362,989	
Total Equity	After Distrib	ution	3,324,778	2,803,155	2,416,824	2,269,831	2,064,205	1

Note 1: The above financial information of each year has been audited and attested by the CPAs.

Note 2: Up to the date of the printing the annual report, there was no financial information recently audited and attested or reviewed by the CPAs for the most recent period.

Note 3: For the "after distribution" figures above, please fill in the amounts based on the amount resolved by the board of directors or resolved in the next year's shareholders meeting.

Note 4: Initial application of the amendments to the International Accounting Standards No. 12 "Deferred Tax Related to Assets and Liabilities Arising from a Single Transaction" on January 1, 2023, the Group retroactively adjusted deferred tax assets (accounted for other assets) and deferred tax liabilities (accounted for non-current liabilities) on December 31, 2022 and 2021, respectively.

-	Unit: except for earnings per share NT\$; NT\$ Thousan Financial							
Fiscal year	Financia	Financial Information for Most Recent 5 Fiscal Years (Note 1)						
Item	2022	2021	2020	2019	2018	(date) of the Current Fiscal Year (Note 2)		
Operating Revenue	6,618,827	5,069,606	4,602,779	4,738,911	5,010,644			
Gross Profit	2,230,812	1,700,995	1,550,755	1,693,484	1,666,150			
Operating Income	728,720	417,006	403,951	498,835	557,020			
Non-operating Income and Expenses	64,062	78,090	8,551	97,582	48,521			
Income Before IncomeTax	792,782	495,096	412,502	596,417	605,541			
Net Income from Continuing Operations	602,637	390,915	306,598	460,455	406,924			
Net Income for the Period	602,637	390,915	306,598	460,455	406,924			
Other Comprehensive Income(Loss) for the Period	83,994	(41,985)	(12,266)	(25,886)	5,739			
Total Comprehensive Income for the Period	686,631	348,930	294,332	434,569	412,663			
Net Income Attributable to Owner of Parent	602,637	390,915	306,598	460,455	406,924			
Net Income Attributable to Non-Controlling Interests	-	-	-	-	-			
Comprehensive Income Attributable to Owner of Parent	686,631	348,930	294,332	434,569	412,663			
Comprehensive Income Attributable to Non-controlling Interests	-	-	-	-	-			
EPS (NT\$)	6.66	4.57	3.73	5.76	5.12			

Condensed Consolidated Statement of Comprehensive Income Unit: except for earnings per share NT\$; NT\$ Thousand

Note 1: The above financial information of each year has been audited and attested by the CPAs.

Note 2: Up to the date of the printing the annual report, there was no financial information recently audited and attested or reviewed by the CPAs for the most recent period.

(2) Condensed Parent Company Only Balance Sheets and Statement of Comprehensive Income

Unit: NT\$ Thousand

						1\$ Inousand
Fiscal year		Financial	Information fo	or Most Recent	5 Fiscal Years	s (Note 1)
Item	em set		2021	2020	2019	2018
Current Assets	5	2,584,722	2,109,838	1,559,957	1,708,629	1,918,479
Property, Plan Equipment	t and	1,639,967	1,548,362	1,016,340	1,052,023	1,069,695
Investment Pro	operty	37,983	38,479	85,193	86,241	139,820
Intangible Ass	ets	33,560	27,891	21,236	17,912	22,343
Other Assets		1,288,768	1,137,777	1,034,408	946,373	760,896
Total Assets		5,585,000	4,862,347	3,717,134	3,811,178	3,911,233
Current	Before Distribution	1,808,394	1,543,316	879,028	715,526	1,420,049
Liabilities	After Distribution	2,037,468	1,818,434	1,095,982	1,043,094	1,718,833
Non-Current I	Liabilities	222,754	240,758	204,328	498,253	128,195
Total	Before Distribution	2,031,148	1,784,074	1,083,356	1,213,779	1,548,244
Liabilities	After Distribution	2,260,222	2,059,192	1,300,310	1,541,347	1,847,028
Share Capital		923,314	959,923	849,850	864,911	797,245
Capital Surplu	S	633,715	533,041	330,595	245,919	214,960
Retained	Before Distribution	2,001,103	1,661,936	1,492,308	1,513,202	1,355,014
Earnings	After Distribution	1,772,029	1,386,818	1,275,354	1,185,634	1,056,230
Other Equity		(4,280)	(76,627)	(38,975)	(26,633)	(4,230)
Total Equity	Before Distribution	3,553,852	3,078,273	2,633,778	2,597,399	2,362,989
	After Distribution	3,324,778	2,803,155	2,416,824	2,269,831	2,064,205

Note 1: The above financial information of each year has been audited and attested by the CPAs.

Note 2: For the "after distribution" figures above, please fill in the amounts based on the amount resolved by the board of directors or resolved in the next year's shareholders meeting.

Condensed Parent Company Only Statement of Comprehensive Income
Unit: except for earnings per share NT\$; NT\$ Thousand

×		Unit: ex	xcept for earning	gs per share NTS	5; NT\$ Thousand	
Fiscal year	Financial Information for Most Recent 5 Fiscal Years (Note)					
Item	2022	2021	2020	2019	2018	
Operating Revenue	5,082,224	3,663,800	3,084,802	3,407,144	3,629,164	
Gross Profit	1,495,611	977,335	926,007	1,076,915	1,077,666	
Operating Income	571,747	248,857	286,118	388,118	429,517	
Non-Operating Income and Expenses	177,168	222,619	97,957	173,994	135,008	
Income before Income Tax	748,915	471,476	384,075	562,112	564,525	
Net Income from Continuing Operations	602,637	390,915	306,598	460,455	406,924	
Net Income for the Period	602,637	390,915	306,598	460,455	406,924	
Other Comprehensive Income(Loss) for the Period	83,994	(41,985)	(12,266)	(25,886)	5,739	
Total Comprehensive Income for the Period	686,631	348,930	294,332	434,569	412,663	
EPS (NT\$)	6.66	4.57	3.73	5.76	5.12	

Note: The above financial information of each year has been audited and attested by the CPAs.

(3) The names of CPA conducting financial audits in the most recent five years and their audit opinions.

Year	Accounting Firm	CPA Name	Opinion
2022	PricewaterCoopers, Taiwan	Feng, Ming-Chuan, Wu, Han-Chi	Unqualified opinions
2021	PricewaterCoopers, Taiwan	Feng, Ming-Chuan, Wu, Han-Chi	Unqualified opinions
2020	PricewaterCoopers, Taiwan	Feng, Ming-Chuan, Wu, Han-Chi	Unqualified opinions
2019	PricewaterCoopers, Taiwan	Feng, Ming-Chuan, Hsu, Shien-Chong	Unqualified opinions
2018	PricewaterCoopers, Taiwan	Feng, Ming-Chuan, Hsu, Shien-Chong	Unqualified opinions

2. Five Years Financial Analysis

(1) Consolidated financial analysis

	Fiscal Year	/SIS Financial S	Summary fo	r the Most F	Recent 5 Yea	ars (Note 1)	As of (date) of the Current Fiscal Year (Note 2)
Item (Note 3		2022	2021	2020	2019	2018	
	Debt to Assets Ratio	40.88	42.31	34.86	36.91	42.92	
Structure (%)	Ratio of Long-term Capital to Property, Plant and Equipment	221.74	207.86	257.2	268.66	211.56	
	Current Ratio	182.47	175.75	227.38	268.64	163.6	
Solvency (%)	Quick Ratio	88.03	93.39	149.5	166.37	105.24	
	Times Interest Earned	7,699.52	6,848.85	4,450.83	5,395.37	6,097.24	
	Accounts Receivables Turnover (Times)	8.66	6.82	6.57	7.23	9.18	
	Average Collection Days	42	54	56	50	40	
	Inventory Turnover (Times)	2.55	2.89	3.46	3.3	4.1	
Operating Performance	Accounts Payables Turnover (Times)	5.74	5.81	8.39	5.88	5.96	
	Average Days in Sales	143	126	105	110	89	
	Property, Plant and Equipment Turnover (Times)	3.84	3.6	3.96	3.98	3.95	
	Total Asset Turnover (Times)	1.17	1.08	1.13	1.15	1.27	
	Return on Total Assets (%)	10.77	8.46	7.7	11.37	10.49	
	Return on Equity (%)	18.17	13.69	11.72	18.57	17.19	
Protitability	Ratio of Income before Tax to Paid-in Capital (%) (Note 7)	87.10	51.58	48.54	68.96	75.95	
	Net Profit Margin (%)	9.1	7.71	6.66	9.72	8.12	
	Earnings Per Share (NT\$)	6.66	4.57	3.73	5.76	5.12	
	Cash Flow Ratio (%)	11.6	21.63	49.22	11.28	40.62	
Cash Flow	Cash Flow Adequacy Ratio (%)	51.86	45.3	62.31	59.52	64.52	
	Cash Reinvestment Ratio (%)	(0.78)	4.80	6.45	(5.48)	7.41	
Leverage	Operating Leverage	2.76	3.71	3.52	3	2.7	
	Financial Leverage	1.01	1.02	1.02	1.02	1.02	

Analysis the causes of changes in the financial ratios in the most recent 2 fiscal years. (Analysis is not required if the increase or decrease is less than 20%.)

The increase in accounts receivables turnover (times) and the decrease in average collection days was due to the increase of revenue in the current period.

1. The increase in return on total assets (%), return on equity (%) and income before tax to paid-in capital (%) was due to the increase of net income in the current period.

2. The increase in earnings per share (NT\$) was due to the increase of net income in the current period.

3. The decrease in cash flow ratio (%) and cash flow reinvestment ratio (%) was due to the decrease in net cash flow from operating activities in the current period.

4. The decrease in financial leverage was due to the increase of operating income in the current period.

	Fiscal Year	•	cial Summary	for the Last Fiv	ve (5) Years (N	(ote 1)
Item (Note 3)		2022	2021	2020	2019	2018
Financial	Debt to Assets Ratio	36.37	36.69	29.14	31.85	39.58
Structure (%)	Ratio of Long-term Capital to Property, Plant and Equipment	230.29	214.36	279.25	294.26	232.89
	Current Ratio	142.93	136.71	177.46	238.79	135.10
Solvency (%)	Quick Ratio	79.87	74.75	127.07	175.42	98.06
	Times Interest Earned	13,385.70	11,946.13	6,210.01	7,545.19	7,901.62
	Accounts Receivables Turnover (Times)	8.79	8.44	6.92	6.24	7.71
	Average Collection Days	41	43	52	58	47
	Inventory Turnover (Times)	3.47	3.91	4.93	4.88	5.82
Operating Performance	Accounts Payables Turnover (Times)	5.48	5.82	8.20	5.45	5.44
	Average Days in Sales	105	93	74	74	62
	Property, Plant and Equipment Turnover (Times)	3.19	2.86	2.98	3.21	3.19
	Total Asset Turnover (Times)	0.97	0.85	0.82	0.88	0.97
	Return on Total Assets (%)	11.62	9.19	8.28	12.08	11.09
	Return on Equity (%)	18.17	13.69	11.72	18.57	17.19
Profitability	Ratio of Income before Tax to Paid-in Capital (%) (Note 7)	82.28	49.12	45.19	64.99	70.81
	Net Profit Margin (%)	11.86	10.67	9.94	13.51	11.21
	Earnings Per Share (NT\$)	6.66	4.57	3.73	5.76	5.12
	Cash Flow Ratio (%)	16.64	10.69	58.57	21.90	41.08
Cash Flow	Cash Flow Adequacy Ratio (%)	51.41	42.08	57.61	55.96	63.76
	Cash Flow Reinvestment Ratio (%)	0.62	(1.42)	5.93	(4.21)	5.29
Leverage	Operating Leverage	2.50	3.85	3.24	2.67	2.45
Levelage	Financial Leverage	1.01	1.02	1.02	1.02	1.02

(2) Parent company only financial analysis

Analysis the causes of changes in the financial ratios in the most recent 2 fiscal years. (Analysis is not required if the increase or decrease is less than 20%.)

1. The increase in return on total assets (%), return on equity (%) and income before tax to paid-in capital (%) was due to the increase of net income in the current period.

2. The increase in earnings per share (NT\$) was due to the increase of net income in the current period.

3. The increase in cash flow ratio (%), cash flow adequacy ratio (%) and cash flow reinvestment ratio (%) was due to the increase in net cash flow from operating activities in the current period.

4. The decrease in financial leverage was due to the increase of operating income in the current period.

Note 1: The above financial information of each year has been audited and attested by the CPAs.

Note 2: Up to the printing date of the annual report, there was no financial information recently audited and attested or reviewed by the CPAs.

Note 3: The formulas for the calculation of the financial ratios:

- 1. Financial structure
 - (1) Debt to assets ratio = total liabilities / total assets.
 - (2) Ratio of long-term capital to property, plant and equipment = (total equity + non-current liabilities) / net property, plant and equipment.
- 2. Solvency
 - (1) Current ratio = current assets / current liabilities.
 - (2) Quick ratio = (current assets inventory prepaid expenses) / current liabilities.
 - (3) Times interest earned = earnings before tax and interest expenses / current interest expenses.
- 3.Operating performance
 - Accounts receivable (including accounts receivable and notes receivable arising from business activities) turnover = net sales / average accounts receivable balance (including accounts receivable and notes receivable arising from business activities).
 - (2) Average collection days = 365 / accounts receivable turnover.
 - (3) Inventory turnover = cost of goods sold / average inventory.
 - (4) Accounts payable (including accounts payable and notes payable arising from business activities) turnover = cost of goods sold / average accounts payable balance (including accounts payable and notes payable arising from business activities).
 - (5) Average days in sales = 365 / inventory turnover.
 - (6) Property, plant and equipment turnover = net sales / average net property, plant and equipment.
 - (7) Total asset turnover = net sales / average total assets.
- 4. Profitability
 - (1) Return on total assets = (net income + interest expenses *(1 effective tax rate)) / average total assets.
 - (2) Return on equity = net income after tax / average total equity.
 - (3) Net profit margin = net income after tax / net sales.
 - (4) Earnings per share = (income attributable to owners of parent preferred stock dividends) / weighted average number of shares outstanding. (Note 4)
- 5. Cash flow
 - (1) Cash flow ratio = net cash flows from operating activities / current liabilities.
 - (2) Net cash flow adequacy ratio = 5-year sum of net cash flow from operating activities / 5-year sum of (capital expenditures + increases in inventory + cash dividends).

(3) Cash reinvestment ratio = (cash from operating activities - cash dividends) / (gross property, plant and equipment + long-term investments + other non-current assets + working capital). (Note 5)

- 6. Leverage:
- (1) Operating leverage = (net operating revenue variable operating costs and expenses) / operating income (Note 6).
- (2) Financial leverage = operating income / (operating income interest expenses).
- Note 4: Special attention should be paid to the following when calculating earnings per share by the above equation:
 - 1. The weighted average quantity of outstanding common shares shall be taken as the standard, not the quantity of outstanding shares at the end of the year.
 - 2. If there is any cash capital increase or treasury stock transaction, take the circulation periods into account when calculating the weighted average quantity of outstanding shares.
 - 3. If there is any capitalization of retained earnings or capital surplus, the annual and semi-annual earnings per share of past years shall be retrospectively adjusted pro rata to the size of the capital increase, without considering the issuance period of the capital increase.
 - 4. If the preferred shares are non-convertible cumulative preferred shares, the dividend for the fiscal year (whether it has been distributed or not) shall be deducted from the net income after tax or added to the net loss after tax. If the preferred shares are non-cumulative, the dividend shall be deducted from the net income after tax if there is net income after tax and no adjustment is required in case there is loss.
- Note 5: Special attention shall be paid to the following when making the calculations for cash flow analysis:
 - 1. Net cash flow from operating activities refers to the net cash inflow from operating activities in the cash flow statement.
 - 2. Capital expenditures refers to the annual cash outflow used in capital investment.
 - 3. Increase in inventory is counted only when the balance at the end of the period is greater than the balance at the beginning of the period. If the inventory has decreased at the end of the year, it is counted as zero.
 - 4. Cash dividends include the cash dividends of common stock and preferred stock.
 - 5. Gross property, plant and equipment refers to the total property, plant and equipment without deduction of accumulated depreciation.
- Note 6: The issuer shall categorize the operating costs and operating expenses into fixed ones and variable ones in accordance with their properties. If the categorization is subject to estimation or subjective judgment, attention shall be paid to ensure that it is done rationally and consistently.
- Note 7: If the Company's shares have no par value or the par value per share is not NT\$10, the paid-in capital involved in the calculation of the above ratio shall be replaced by the equity attributable to owners of the parent company on the balance sheet.

3. Audit Committee's Report for the Most Recent Year

Consent Report of Audit Committee

To 2023 Annual Meeting of Shareholders of Axiomtek Co., Ltd.

Date: February 23rd, 2023

Consented by the Audit Committee, the 2022 Business Report, Financial Statements and profit distribution proposals have also been resolved by the Board of Directors of the Company where the financial statements have been completely audited and subsequently the Unqualified Opinion Independent Auditors' Report has been issued by the CPA Feng, Ming-Chuan and Wu, Han-Chi of PricewaterhouseCoopers Taiwan which has been entrusted by the Board of Directors.

In compliance with the provisions of relevant laws and regulations, the abovementioned 2022 Business Report, Financial Statements and profit distribution proposals are being reported and presented herewith for review in accordance with the provisions of Article 14-4 of the Securities and Exchange Act and Article 219 of the Company Act.

Sincerely yours,

Chang, Jen-Chih Convener of Audit Committee Axiomtek Co., Ltd.

- 4. Consolidated Financial Statements for the Years Ended December 31, 2022 and 2021, and Independent Auditors' Report Please refer to ATTACHMENT 1 for the Consolidated Financial Statements for the Years Ended December 31, 2022 and 2021, and Independent Auditors' Report.
- 5. Parent Company Only Financial Statements for the Years Ended December 31, 2022 and 2021, and Independent Auditors' Report Please refer to ATTACHMENT 2 for the Parent Company Only Financial Statements for the Years Ended December 31, 2022 and 2021, and Independent Auditors' Report.
- 6. The Company or Its Affiliates Have Experienced Financial Difficulties in the Most Recent Year or during the Current Fiscal Year and up to the Printing Date of the Annual Report and Specify Its Impact of the Company's Financial Situation: None.

VII. Review of Financial Position, Financial Performance and Risk Management

- 1. Analysis of Financial Position
 - (1) Comparative analysis of the financial status in the past two (2) years

Year			Differ	NT\$ Thousand
Item	2022	2021	Amount	%
Current Assets	3,784,834	3,275,093	509,741	15.56
Investments Accounted for Under Equity Method	17,023	20,982	(3,959)	(18.87)
Property, Plant and Equipment	1,775,555	1,670,465	105,090	6.29
Investment Property	37,983	38,479	(496)	(1.29)
Intangible Assets	117,218	114,769	2,449	2.13
Other Assets	278,758	215,903	62,855	29.11
Total Assets	6,011,371	5,335,691	675,680	12.66
Current Liabilities	2,074,219	1,863,533	210,686	11.31
Non-Current Liabilities	383,300	393,885	(10,585)	(2.69)
Total Liabilities	2,457,519	2,257,418	200,101	8.86
Share Capital	923,314	959,923	(36,609)	(3.81)
Capital Surplus	633,715	533,041	100,674	18.89
Retained Earnings	2,001,103	1,661,936	339,167	20.41
Other Equities	(4,280)	(76,627)	72,347	(94.41)
Total Equity	3,553,852	3,078,273	475,579	15.45

Analysis of changes in financial ratios over 20%:

1. Other assets: Mainly due to the increase in right-of-use assets in the current period.

2. Retained earnings: Mainly due to the increase in net income in the current period.

3. Other equities: Mainly due to the exchange rate changes resulting in an increase in exchange loss for foreign company.

(2) Effect of changes on the Company's financial condition: The Company's financial condition has not changed significantly.

(3) Future response actions: None.

2. Analysis of Financial Performance

(1) Comparative analysis of the financial status in the past tw	wo (2) years
---	--------------

			Unit:	NT\$ Thousand
Year Item	2022	2021	Increase (Decrease)	Difference (%)
Operating Revenue	6,618,827	5,069,606	1,549,221	30.56
Operating Cost	4,388,015	3,368,611	1,019,404	30.26
Gross Profit	2,230,812	1,700,995	529,817	31.15
Operating Expenses	1,501,878	1,284,026	217,852	16.97
Operating Income	728,720	417,006	311,714	74.75
Non-Operating Income and Expenses	64,062	78,090	(14,028)	(17.96)
Income before Tax	792,782	495,096	297,686	60.13
Income Tax	190,145	104,181	85,964	82.51
Net Income	602,637	390,915	211,722	54.16

Analysis of changes in financial ratios over 20%:

- 1. Operating Revenue: Mainly due to the recovery of the economy this year and the increase in market demand driven by the unblocking of the epidemic situation in various countries.
- 2. Operating cost, gross profit and operating income: Mainly due to the increase of revenue in the current period
- 3. Income before tax, income tax and net income: Mainly due to the increase of operating Income in the current period
- (2) Effect of the Company's financial operations to be taken in response to the changes on sales volume forecast and its basis: The Company's business scope has not changed significantly. The Company will consider global economic development, industrial environment and product development trends, and act prudently based on past operating performance and financial condition.
- (3) Future response actions: None.

3. Analysis of Cash Flow

(1) Analysis of changes in cash flows 2022:

Unit: NT\$ Thousand

						Thousand
Cash and Cash	Net Cash	Cash Flows	Effects Due	Cash and Cash	Leverage	e of Cash
Equivalents at	Flows from	from Investing	to Changes in	Equivalents	Def	ficit
Beginning of	Operating	and Financing	Exchange	Surplus (Deficit)		
Year	Activities	Activities	Rate	0+2+3+4	Investment	Financing
1	2	3	4		Plans	Plans
\$943,871	\$240,679	\$(233, 145)	\$80,216	\$1,031,621	-	-

Analysis of change in cash flow:

- 1. Cash inflow from operating activities of \$240,679,000: Mainly due to cash inflows from sales of goods and services.
- 2. Cash outflow from investing activities of \$169,779,000: Mainly due to the cash outflow from the acquisition of property, plant, and equipment prices.
- 3. Cash outflow from financing activities of \$63,366,000: Mainly due to cash inflow from cash dividends.
- (2) Improvement plan for insufficient liquidity: No cash shortage.
- (3) Analysis of the liquidity for the future year: None.
- 4. Major Capital Expenditure Items: None
- 5. Investment Policy in Last Year, Main Causes for Profits or Losses, Improvement Plans and Investment Plans for the Coming Year

Axiomtek adopts investment of equity method with all focusing on long-term strategic purpose; in 2022, the profits of the Company investment of equity method reach NT\$ 119.1 million with an decrease of NT\$ 25.5 million compared to the previous year, which major result from the substantial decrease in investment income of subsidiary Axiom Technology, Inc. U.S.A. and Axiom Technology (BVI) Co., Ltd. In the future, the Company's will keep the same principle of long-term development strategy and continue assessing investment plans carefully, no new investment plan for the coming year.

- 6. Analysis of Risks Management:
 - (1) Effects of changes in interest rates, foreign exchange rates and inflation on corporate finance, and future response measures:

The financial strength of the Group's companies is sound with sufficient funds and capital planning is based on the principles of conservative and stability. With the focus on safety and liquidity, the risk of increased capital costs is limited.

Unit: NT\$ Thousand

	2022			
Item	Interest	Interest	Net Exchange	
	Income	Expenses	Gains (Losses)	
Interest Income / (Interest Expenses) / Net Exchange Gains (Losses)	5,952	(10,432)	33,261	
Ratio of Operating Revenue (%)	0.09%	(0.16%)	0.50%	

Since the ratios are not high, the interest rate, exchange rate and inflation have little impact on the Group's revenue and profit. The funds required for the Group's operations

are mainly self-owned funds, supplemented by borrowings. The bank borrowings amounted to \$635 million at the end of 2022, accounting for 10.57% of the total assets of \$6,011 million, and the loan amount is mainly for short-term operating purposes. Therefore, the impact of changes in interest rates on the Group's profitability is limited. However, the Group is still implementing the following preemptive measures:

- A. Collect information on interest rate changes on a daily basis to take appropriate action in a timely manner.
- B. If the interest rate drops, get a loan with a lower interest rate will be adjusted in to repay the loan with higher interest rate. If the interest rate rises, which may erode the overall profit of the Group, evaluate the method of cash increase or issuing convertible corporate bonds; thus, reducing the dependency on bank borrowings and to spread the risk of changes in interest rate.

The market for the Group's products is mainly overseas markets, such as Europe, America, and Asia while most of the major components of the products are purchased from Taiwanese manufacturers. Only some raw materials such as ICs, power supplies and panels for special purposes are sourced from overseas. The ratio of overseas purchases is not high. Export transactions are mainly denominated in US dollars and Euros. After deducting the small amounts required for materials purchase, the net foreign currency position of the US dollar or the euro indicates a certain degree of impact on the Group's profit when the exchange rates fluctuate. The Group has taken the following measures to manage the exchange risk that may arise from holding foreign currency positions:

- A. The finance team monitors the development of the international political and economic situations and maintain a good relationship with the financial institutions to obtain collect real-time exchange rate information and be fully informed of the trend of exchange rate fluctuations.
- B. Adopt the natural hedging method by offsetting foreign currency items due to receivables and payables, estimating the future trend of the exchange rate to maintain appropriate foreign exchange positions in order to meet the demand for future foreign currency payments, and closing the net foreign currency position on a timely basis to reduce the impact of exchange rate changes on the Company.
- C. Based on the principle of hedging rather than investment trading, sign forward exchange contracts with financial institutions to avoid exchange rate fluctuation risks.

As the global economic growth in recent years is still in a sluggish phase, inflation will not significantly impact the Group.

(2) Policy on high-risk, high-leverage investments, loaning of funds, endorsements and guarantees as well as transactions of financial derivatives, major causes for profits or losses and future countermeasures:

The Company has never engaged in the high-risk, high-leverage investments, loaning of funds, endorsements and guarantees as well as transactions of financial derivatives. Going forward, if trading in derivative commodities is based on the principle of hedging rather than investment trading, the risk of exchange rate fluctuations should be avoided in accordance with the rules.

- (3) Future R&D plans and expected R&D expenditure:
 - A. In response to future product development needs, the Group's 2023 R&D plan is as follows:
 - (A) IOT Business Group (IOT product line):
 - a. Focus on vertical application markets such as factory automation safety monitoring, rail transit, green energy industry and smart grid.
 - b. Embedded systems are developing toward intelligent, miniaturized, and modularized application products. Strengthen the integrated application of

embedded operating systems, and develop high-standard system products such as wide temperature range, shock resistance, dustproof, waterproof, and fanless.

- c. Provide IoT security upgrade solutions, develop IT and OT integrated information security application platforms and industrial IoT gateways.
- d. Specialize in the AGV/AMR application market, and develop AMR Builder Package to integrate software, peripheral and hardware design services.
- e. Promote the system to the application market solution, combine DigiHub to provide software and hardware integration services, and focus on application markets such as smart transportation, smart manufacturing, green energy and autonomous mobility.
- f. In response to the needs of various specific fields, a number of special safety certifications have been obtained, so that the application of products in special fields can obtain greater assurance and trust from customers.
- (B) Intelligent Design-in Service Business Group (IDS product line):

Intelligent Design-in Service provides customer-specific services, focusing on two applications of intelligent retail and intelligent medical market.

The progress of the retail business in smart technology has created a sales environment where immersive experiences are introduced. Therefore, touch-based computers that integrate multiple IoT technologies, such as interactive self-service machines and digital signage, large-scale self- ordering kiosk and Mobile POS will be the key drivers of a new wave of smart retail.

In response to the above-mentioned vertical industry application requirements, customers can freely purchase from standard products. The Intelligent Retail Solution Division will provide a series of digital signage player and SDM (Smart Display Module) to meet multimedia digital signage and interactive self-service kiosk requirement. Retail Solution Division will provide a series of digital screens and SDM (Smart Display Module) to meet multimedia digital signage and interactive signage and interactive self-service kiosk requirement. Retail Solution Division will provide a series of digital screens and SDM (Smart Display Module) to meet multimedia digital signage and interactive self-service machines.

In addition, in the intelligent medical part, the control host system of large-scale testing instruments, mobile medical carts, bedside computer information computers are the focus of future product development. Providing customized system for hospitals and equipment manufacturers through customized services will meet the computer computing platforms required by various equipment.

(C) Gaming Business Group (GAM product line): In developing the hardware and application platforms for the global gaming and entertainment market, the current product development includes EGM, back-end management system, image processing and Jackpot server, and integrates hardware and software technical expertise to provide customers with complete and reliable solutions. At the same time, according to customer needs, develop a variety of customized products for gaming applications.

In addition to AMD, Intelx86 platform for product development, the Company also developed ARM Based platform products with breakthrough results.

- (D) Strategic Procurement Division (SPD product line):
 - a. Continuous development and provision of embedded and industrial boards for the latest technology platforms to meet the needs of customers in a wide range of applications.
 - b. Enhance strategic alliance partnership and integrate proper outside resources to achieve largest mutual benefit in a state where supply chain forecasts continue to be difficult.
- B. Progress in R&D:

The R&D team is fully responsible for the technology research and product design

for all product development projects and works according to a development schedule. The development status of each product is managed by the Group's PMC management platform.

C. Estimated investment in research and development costs: The Group's estimated research and development expense for 2023 is approximately NT\$648 million. The expenditure plan is as follows:

Unit: 1	NT\$ '	Thousand

I		Oint.	IN I \$ I nousand
Itom	Drojact Contant & Disa	Success Eastern	R&D Expenses
Item	Project Content & Plan	Success Factors	for 2023
	Smart application computers Industrial Internet of Things Gateway: It is applied to the energy field, integrates information security protection, supports industrial standard protocols, such as Modbus, MQTT and other device management software, and provides a complete solution of IIoT Gateway. Intelligent transportation platform: It is applied to vehicles, rails and autonomous mobile devices, meeting the requirements of the actual application field. Edge AI : Artificial intelligence application field, providing software and hardware integrated development kits and creating value with ecosystem partners.	 Smart application computers 1. The industry information and technical requirements required by IIoT to strengthen the technology and market interaction with the application customers. 2. Development resource for software required by DigiHub. 	
IOT Products	Industrial application computers M-type industrial model for low end use: launch cost-effective products for general purpose. For high-end applications: launch high-performance HPC products and integrate products from ecosystem partners, focusing on smart manufacturing, machine vision and AI applications.	 Industrial application computers 1. In response to the trends of Industry 4.0 and AIOT, products must be able to provide complete solutions for the terminal application required for smart manufacturing. 2. Provide AI high computing performance platform. 	300,010
	Embedded industrial computer The embedded computer system with modular architecture emphasizes the wide temperature and flexible IO modular support capability. The CPU controller and IO module can be adjusted quickly and flexibly according to different market applications. Focus on machine vision, AI, 5G, Industrial Cybersecurity, and AMR/AGV.	Embedded industrial computer1. Miniaturization and modularization.2. Relevant technologies and market applications in the application field.	
	Touch-screen industrial tablet Used at the low end: Launch cost-effective products for general light industry and consumer electronics applications. For high-end applications: launch application products for smart manufacturing, medical, transportation, food & beverage factory, and vehicle applications.	 Touch-screen industrial tablet Application-related technologies and market applications. Modular design. Cost advantage. 	

Item	Project Content & Plan	Success Factors	R&D Expenses for 2023
Intelligent Design-in Service Products	Digital Signage Player: Provide entry-level models and high-performance models, by using different number of screen output interfaces and customized software & firmware programs to enable multi-screen splicing and self-management. Self-service kiosks: Develop unmanned store and to integrate multifunctional products such as touch screens, barcode reader and payment devices to improve the self-service Kiosk and increase market share. Computer for medical equipment: Through customized services to meet customers' needs for high-performance and small-sized computer, thereby accelerating the speed and efficiency of testing instruments. In addition, all high-level systems can be equipped with an AI chip card to increase the computing power of medical application software and speed up and shorten the development time.	 Fanless system design can increases system stability and reliability. The MCU and the built-in firmware program can give the system more diverse extension functions. Empower small computers with powerful computing performance, and support to loading multiple microprocessors and additional graphics cards for parallel computing and speed up software programs. 	193,457
Gaming Products	 Added a self-developed transparent button product for Gaming, which has been applied for a patent. EGM and GMS products will continue to develop next-generation products. Newly developed AI image recognition application products for the Gaming industry. 	 Leading technology and the know-how of the game market. A full range of services to help customers launch products in the fastest time schedule 	139,372
Strategic Procurement Products	 Embedded and industrial boards & system modules. Development of IoT cloud services, remote control modules and related supporting facilities. Enhanced image recognition processing through AI in factory automation and intelligence. Modularized design to enhance the product market's customized service rate and application fields, especially in 5G communications, medical, transportation and other application environments. 	In this everything goes to integration era, SPD is aimed to adopt Design Thinking to combine all possible resources, no matter inside or outside, and helping company to enlarge the success.	14,833

D. Future factors to R&D success

It is extremely important to actively understand market demand and key technologies for project success. The Company continues to carry out software and hardware research and design, combining technology, aesthetics and user experience to optimize products and integration services. Steadily increase the ratio of software R&D manpower every year, and actively cooperate with industry ecosystem alliances to develop key technologies for data analysis to facilitate product value-added and differentiation, and further develop specific vertical industries to enhance competitiveness. Institutionalize the professional development training plan for R&D personnel to improve personnel design capabilities. Betting on the product development collaborative operation management system, using PLM and PMC management platforms to record, control, and share resources to improve the quality and efficiency of research and development. Technological innovation is a necessary factor to increase product competitiveness and successfully achieve sales goals. Through the annual business plan, the Company formulates new technology development plans, aligns the market domain and customer expectations, and achieves the goal of increasing product highlights.

- (4) Changes in important policies and legal environment at home and abroad, and the effect on the financial status and operation of the Company, and Countermeasures: Upon evaluation, the recent changes in important policies and regulations internally or externally have no material impact on the Group's financial operation. Going forward, we will monitor related information continuously, evaluate the impact of any changes in policies and regulations on the Group and implement the appropriate response measures.
- (5) The effect of technological and industrial changes (including cyber security risks) on financial status and operation of the Company, and countermeasures: The new wave of industrial growth momentum is in related applications such as artificial intelligence, Internet of Things, 5G/6G, AR/VR, and high-computing platforms, mastering key technology niches, application market niches, and business strategy niches for vertical application industries. The Group will use the global distribution network and in-depth projects to gather customer demand and market trend information to quickly provide products that meet customer specifications. In terms of financial operations, we will strengthen cash flow management, production and sales management, and inventory management based on the characteristics of the industry, and create a win-win situation with suppliers and partners in a sustainable business model.
- (6) Impact of corporate image change on corporate crisis management and response measures Since its inception, the Group has actively enhanced the internal management of the Group and continuously improved the capability in product quality management. In order to improve corporate governance and strengthen the relevant functions of the Board of Directors, the Company has appointed three Independent Directors in accordance with Article 14-2 of the Securities Exchange Act. In August 2011, the Board of Directors set up the Remuneration Committee to assist the Board of Directors in implementing the remuneration management function. The Audit Committee was established in June 2015, the Nomination Committee was established in October 2016, and the Sustainable Development Committee was established in February 2021. The Company participated in the "Corporate Social Welfare and Corporate Volunteer Promotion Assistance Program" which help companies develop their corporate social responsibilities, integrate public welfare actions with the core values of enterprises and business operations, and promote the good culture of corporate volunteer service. Through corporate volunteerism, create a good citizen environment and work together to contribute towards a caring society and changing the world. In the most recent year and as of the date of publication of the annual report, there has been no significant change in the corporate image of the Company, and there has been no potentially damaging report in the market on our corporate image.
- (7) Expected benefits and possible risks of merger and acquisition, and countermeasures: In the most recent year and as of the publication date of the annual report, the Group has

no plans for mergers and acquisitions.

- (8) Expected benefits and possible risks of facilities expansion, and countermeasures: None.
- (9) Risk from centralized purchasing or selling, and countermeasures:
 - A. Risk from centralized purchasing and countermeasures:

The main raw materials for the Group's products can be divided into semiconductor ICs, printed circuit boards, LCD panels, power supplies and IPC products (including single-board computers and industrial computer chassis). There is a large variety of raw materials, the main one being the electronic components and parts, which are supplied by many domestic vendors. The materials can be easily substituted and there has never been an out-of-stock situation. Hence, there is no risk in this area.

- B. Risk from centralized selling, and countermeasures: The Group does not have a customer with whom sales of more than 15% of total sales has been transacted. Therefore, there is no risk arising from the concentration of sales.
- (10) Impact and risk associated with large share transfers or changes in shareholdings of Directors or shareholders who hold more than 10% of the Company's shares, and countermeasures: None.
- (11) Impact and risk associated with changes in management rights, and countermeasures: None.
- (12) Litigious and non-litigious matters. List major litigious, non-litigious or administrative disputes that involve the Company and/or any Director, the general manager, any person with actual responsibility for the firm and any major shareholder holding a stake of greater than 10 percent of the Company, and/or any company or companies controlled by the Company, and that have been concluded by means of a final and non-appealable judgment or are still under litigation. Moreover, where such a dispute could materially affect shareholders' equity or the prices of the Company's securities, the annual report shall disclose the facts of the dispute, amount of money at stake in the dispute, the date of litigation commencement, the main parties to the dispute, and the status of the dispute as of the publication date of the annual report:

As of the date of publication of the annual report, the Group has no other major litigation, non-litigation or administrative disputes that have been determined or are still in the system, and the results of which may have a significant impact on shareholders' equity or securities prices.

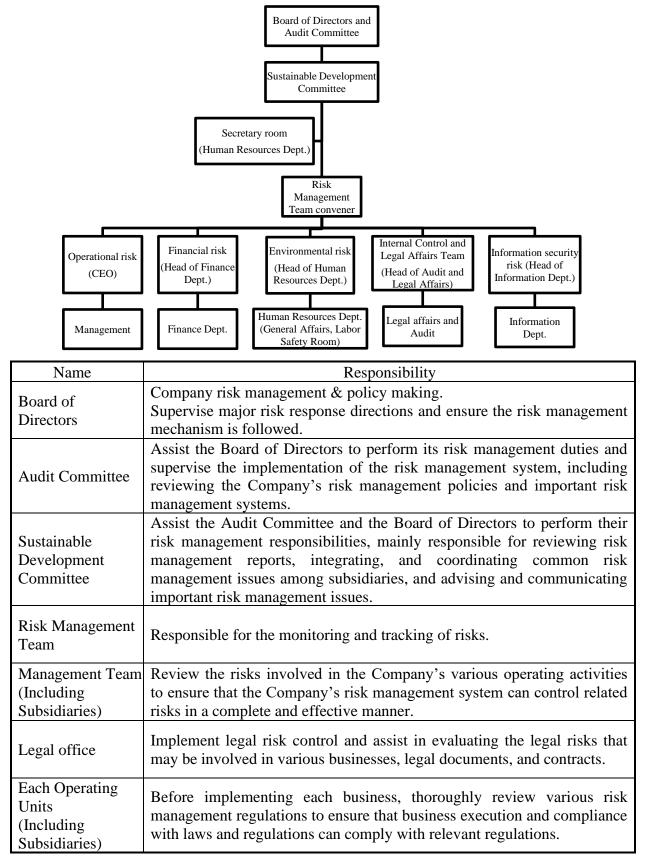
(13) Other important risks, and countermeasures being or to be taken:

The Board of Directors passed the "Risk Management Policy" on October 29, 2020, as the highest guiding principle of the Company's risk management. Establish a sound risk management system on October 27, 2022, formulate the Company's "Risk Management Best Practice Principles" and amend partial articles of "Risk Management Policy" and change its name to "Risk Management Policy and Procedures". The risk management team regularly conducts the identification of risk factors every year to identify relevant risks that may affect the sustainable development of the Company and formulate risk management policies for each risk. It also covers management objectives, organizational structure, ownership of rights and responsibilities, and risk management procedures and other mechanisms and implements them to effectively identify, measure, and control various risks of the Company, and control major risks within an acceptable range.

The Company has established a risk management organization. The overall risk

management policy is mainly to establish early warning networks by risk category and reporting systems. Adopt a structured approach in risk management and monitoring to be able to respond accordingly and effectively when the need arises. This will minimize risks.

A. Risk management organization structure and powers and responsibilities



B. Important risk projects & management structure						
Major issues	Risk	Risk Assessment	Risk Management	Decision &		
1114/01 155405	Classification		Responsible Unit	Monitoring		
Environment	Climate change	Carbon emission. Product carbon footprint. Environmental impact and management.	Labor security office Human resources unit			
	Natural	Raw material	Labor security office			
	resources	purchase.	Purchasing unit			
	Pollution and waste	Toxic releases and waste.	Labor security office Product unit			
	Human capital	Human capital development. Occupational safety and health.	Labor security office Human resources unit			
Society	Product liability	Product safety and quality.	Product unit OC unit Supply Chain & Operations Management Unit	Audit Office Risk Management Team		
	Corporate behavior	Operational risk.	Legal Affairs Office Each operating unit Supply Chain & Operations Management Unit CEO office	Sustainable Development Committee Audit Committee Board of Directors		
		Environmental risk.	k. Each operating unit			
		Financial risk.	Financial unit			
Governance		Information security risk.	IT unit			
	Corporate governance	Strengthening the functions and fulfilling the responsibilities of Directors.	Head of Corporate Governance Board of Directors			
	Determinee	Legal Compliance.	Each operating unit			
		Stakeholder communication.	Each operating unit			

B. Important risk projects & management structure

C. Operating situation:

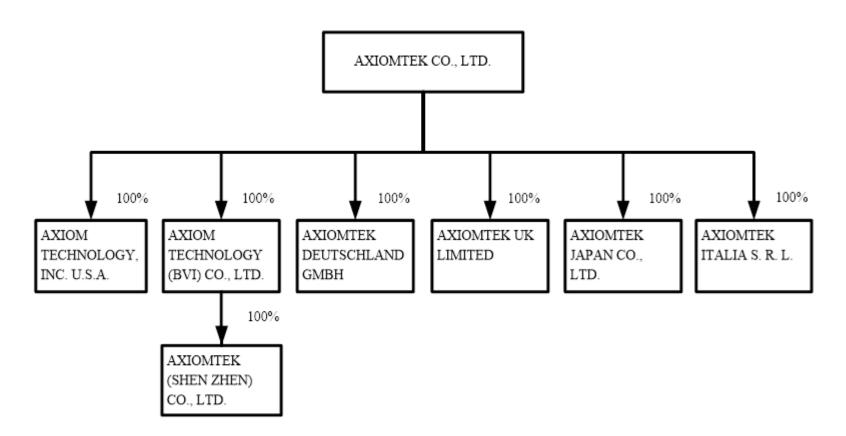
The operation of the 2022 risk management policy had been reported to the Company's Board of Directors on October 27, 2022, including the Company's lawful formulation of various internal regulations, conducting various risk management and assessments, and regularly reviewing whether the system can achieve operational goals to ensure the integrity, effectiveness, and rationality of risk management. Establish an effective risk management mechanism, evaluate, and supervise its risk-bearing capacity, the status of risks it has already taken, determine risk response strategies and risk management procedures compliance. The Company also formally established the "Corporate Sustainability Development Committee" on February 25, 2021 by a resolution of the Board of Directors. It is hoped that through the operation of the "Sustainability Development Committee", the concept of sustainable management will be popularized in a top-down manner, so that all employees can participate and implement the results of implementation.

7. Other Important Matters:

None.

VIII. Special Disclosures

- 1. Affiliates Enterprises
 - (1) Comprehensive business report of affiliates
 - A. Overview of affiliates
 - (A) Affiliates' organizational chart



(B) Basic information of affiliates

Unit: NT\$ Thousand

Name of Enterprise	Date of Incorporation	Address	Paid-in Capital	Principal Business or Products
AXIOM TECHNOLOGY, INC., U.S.A. (AXUS)	1992.04	U.S.A.	10,856	Industrial computer and Embedded Board trading and post-sales service
AXIOMTEK DEUTSCHLAND GMBH (AXGM)	1999.04	Germany	19,941	Industrial computer and Embedded Board trading and post-sales service
AXIOM TECHNOLOGY (BVI) CO., LTD. (AXBVI)	1997.07	British Virgin Islands	156,650	Holding company
AXIOMTEK (SHEN ZHEN) CO., LTD. (AXSZ)	2004.09	China, Shen-Zhen	130,487	Industrial computer and Embedded Board manufacturing, trading, and post-sales service
AXIOMTEK UK LIMITED (AXUK)	2016.02	United Kingdom	8,615	Industrial computer and Embedded Board post-sales service
AXIOMTEK JAPAN CO., LTD. (AXJP)	2017.07	Japan	8,235	Industrial computer and Embedded Board post-sales service
AXIOMTEK ITALIA S. R. L. (AXIT)	1995.11	Italy	2,760	Industrial computer and Embedded Board trading and post-sales service

Note 1:All of the affiliates should be disclosed, regardless of scale and size.

Note 2:where each affiliate has a factory with sales proceeds exceeding 10% of the operating income of the parent company, please provide the name of the factory, the date of establishment, the address, and the main production products.

Note 3:If the related company is a foreign company, the name and address of the Company must be expressed in English. The date of establishment must also be expressed in the western format. The amount of paid-in capital must be expressed in foreign currency (but the exchange rate on the statement date should be added).

- (C) Presumed to be controlled and dependent in accordance with Article 369-3 of the Company Act: None.
- (D) Business lines included in the overall relationship
 - a. Design, manufacture and sale of industrial computers and peripheral products, embedded single board motherboards.
 - b. Design, manufacture and sale of industrial tablet and display, automated measurement, and control interface cards.
 - c. The affiliates' trading and import/export operations for industrial computers and electronic parts and components.
 - d. Holding company
 - e. Affiliates with inter-related business operations:

The products developed and manufactured by the Company are sold in the international market or after-sales service provided through subsidiaries such as AXUS, AXGM, AXUK, AXJP, AXIT and AXSZ.

(E) Profiles of Directors, Supervisors and Presidents of Affiliates

Unit: foreign currency; share, %

Name of Enterprise	Title (Note 1)	Name or Representative	Shareholdings	
			Shares	Ratio of Shareholding (%)
AXIOM TECHNOLOGY, INC., U.S.A.	Director	Axiomtek Co., Ltd. Representative: Yang, Yu-Te / Jane Hsu	23,418	100.00
AXIOMTEK DEUTSCHLAND GMBH	Chairman of the Board	Axiomtek Co., Ltd. Representative: Yang, Yu-Te	EUR500,000 (Note 2)	100.00
AXIOM TECHNOLOGY(BVI)CO., LTD.	Chairman of the Board	Axiomtek Co., Ltd. Representative: Yang, Yu-Te	5,000	100.00
AXIOMTEK (SHEN ZHEN) CO., LTD.	Director	Axiomtek Co., Ltd. Representative: Jack Liu	HKD32,800,000 (Note 2)	100.00
AXIOMTEK UK LIMTED	Director	Axiomtek Co., Ltd. Representative: Yang, Yu-Te	180,000	100.00
AXIOMTEK JAPAN CO., LTD.	Director	Axiomtek Co., Ltd. Representative: Yang, Yu-Te	600	100.00
AXIOMTEK ITALIA S. R. L.	Director	Axiomtek Co., Ltd. Representative: Wen Wang	EUR78,000 (Note 2)	100.00

Note 1: If the affiliated company is a foreign company, list the one of equivalent position.

Note 2: Limited company, no shares issued.

B. Overview of operation of affiliates

Unit: NT\$ Thousand (unless otherwise indicated)

Name of Enterprise	Capital	Total Assets	Total Liabilities	Net Worth	Operating Revenue	Operating Income (loss)	Net Income (Loss)	Earnings (Loss) Per Share NT\$
AXIOM TECHNOLOGY, INC. U.S.A.	10,856	1,587,485	723,562	863,923	3,540,023	153,072	112,271	4,794.22
AXIOMTEKDEUTSCHL AND GMBH	19,941	321,832	69,767	252,065	564,031	5,350	11,545	(Note)
AXIOM TECHNOLOGY (BVI) CO., LTD.	156,650	101,527	-	101,527	-	(50)	(6,269)	(1,253.88)
AXIOMTEK (SHEN ZHEN) CO., LTD.	130,487	158,950	57,836	101,114	194,156	(7,396)	(6,267)	(Note)
AXIOMTEK UK LIMTED	8,615	9,528	1,067	8,461	9,661	5,397	4,962	27.57
AXIOMTEK JAPAN CO., LTD.	8,235	8,133	176	7,957	984	554	337	562.77
AXIOMTEK ITALIA S. R. L.	2,760	56,595	31,808	24,787	85,219	2,040	1,549	(Note)

Note: Limited company, no shares issued.

- (2) Comprehensive financial statements of affiliates
 - The companies to be included by the Company in the consolidated financial statement of affiliated enterprises in 2022 (Jan.01~Dec.31) pursuant to the "Criteria Governing Preparation of Affiliation Reports, Consolidated Business Reports and Consolidated Financial Statements of Affiliated Enterprises" are the same as those to be included into the consolidated financial statement of the parent company and subsidiaries pursuant to the IAS No. 10. Further, the related information to be disclosed in the consolidated financial statement of affiliated enterprises has been disclosed in the said consolidated financial statement of parent company and subsidiaries. Accordingly, it is not necessary for the Company to prepare the consolidated financial statement of affiliated enterprises separately.
- (3) Affiliation report: None.
- 2. Private Placement Securities in the Most Recent Year and up to the Date of Printing of the Annual Report. None.
- 3. The Shares of the Company Held or Disposed of by Subsidiaries in the Most Recent Year and up to the Printing Date of the Annual Report. None.
- 4. Other Supplementary Information. None.
- 5. Significant Issues affecting Shareholders' Equity or the Price of Shares Pursuant to Item 2, Paragraph 3 of Article 36 of the Securities and Exchange Act in the Most Recent Year and up to the Printing Date of the Annual Report. None.

(ATTACHMENT 1)

2022 Independent Auditors' Report (Consolidated Financial Statements)

To the Board of Directors and Shareholders of AXIOMTEK CO., LTD.

Opinion

We have audited the accompanying consolidated balance sheets of AXIOMTEK CO., LTD. and its subsidiaries (hereinafter referred to as "the Group") as at December 31, 2022 and 2021, and the related consolidated statements of comprehensive income, of changes in equity and of cash flows for the years then ended December 31, 2022 and 2021, and notes to the consolidated financial statements, including a summary of significant accounting policies.

In our opinion, the accompanying consolidated financial statements present fairly, in all material respects, the consolidated financial position of the Group as at December 31, 2022 and 2021, and its consolidated financial performance and its consolidated cash flows for the years then ended In order to comply with the Regulations Governing the Preparations of Financial Reports by Securities Issuers and the International Financial Reporting Standards, International Accounting Standards, IFRIC Interpretations, and SIC Interpretations endorsed and issued into effect by the Financial Supervisory Commission of the Republic of China.

Basis for Opinion

We conducted our audits in order to comply with the "Regulations Governing Auditing and Attestation of Financial Statements by Certified Public Accountants" and generally accepted auditing standards in the Republic of China ("ROC GAAS"). Our responsibilities under those standards are further described in the Independent Auditor's Responsibilities for the Audit of the Consolidated Financial Statements section of our report. We are independent of the Group In order to comply with the Code of Professional Ethics for Certified Public Accountants in the Republic of China (hereinafter referred to as the "Code"), and we have fulfilled our other ethical responsibilities in order to comply with the Code. We believe that the audit evidence we have obtained is sufficient and appropriate to provide a basis for our opinion.

Key Audit Matters

Key audit matters are those matters that, in our professional judgment, were of most significance in our audit of the Consolidated Financial Statements of the current period. These matters were addressed in the context of our audit of the Consolidated Financial Statements as a whole and, in forming our opinion thereon, we do not provide a separate opinion on these matters.

Key audit matters on the Consolidated Financial Statements for the year ended December 31, 2022 are stated as follows:

Cut-off of Operating Revenue

Description

Please refer to Note 4(32) for accounting policy on revenue recognition and Note 6(22) for details of operating revenue.

The Group's operating revenue mainly comes from the manufacture and sale of finished products, and is mainly for export. The operating revenue for export is based on the transaction conditions with customers as the basis for revenue recognition. Different customers have different transaction conditions and revenue recognition procedures. Involving manual judgment by management, for sales transactions before and after the balance sheet date, it is necessary to confirm whether the significant risks and rewards related to the ownership of the goods have been transferred to the customer. Therefore, there is a risk of improper timing of revenue recognition. We considered the cut off of operating revenue as a key audit matter.

How our audit addressed the matter

We have performed primary audit procedures for the above matter as follows:

- 1. Understood and assessed the effectiveness of internal controls over cutoff of the Group's operating revenue and tested the effectiveness of internal controls over shipping and billing.
- 2. Checked the completeness and performed cutoff tests on a random basis on the export sales details in a certain period around balance sheet date, which includes checking the terms and conditions of transaction, verifying against supporting documents, and checking whether inventory changes records and sales cost had been recognized in the proper period.

Allowance for Inventory Valuation Losses

Description

Please refer to Note 4(13) for accounting policies on inventory valuation, Note 5(2) for uncertainty of accounting estimates and assumptions in relation to inventory valuation losses and Note 6(3) for details of inventories. As at December 31, 2022, the Group's inventories and allowance for inventory valuation losses amounted to NT\$2,007,826 thousand and NT\$80,818 thousand, respectively.

The Group is primarily engaged in the research and development, manufacturing and sales of industrial computers products. Due to rapid technological innovation and fluctuations in market prices, the Group recognizes inventories at the lower of cost and net realizable value, and the net realizable value is estimated based on historical experience. An allowance for inventory valuation losses is provided for those inventories aged over a certain period of time and individually identified as obsolete or damaged.

As the amounts of inventories are material, the types of inventories vary, and the estimation of net realizable value for individually obsolete or damaged inventories is subject to management's judgment, we consider allowance for inventory valuation losses a key audit matter.

How our audit addressed the matter

We have performed primary audit procedures for the above matter as follows:

- 1. Ensured consistent application of Group's accounting policies in relation to allowance for inventory valuation losses and assessed the reasonableness of these policies.
- 2. Evaluated the reasonableness of inventories individually identified as obsolete or damaged with supporting documents, validated the appropriateness of system logic of inventory aging report utilized by management to ensure proper classification of inventories aged over a certain period of time and reperformed the calculation.
- 3. Discussed with management the net realizable value of inventories aged over a certain period of time and individually identified as obsolete or damaged, validated respective supporting documents, and agreed to information obtained from physical inventory.

Other Matter – Audits of Other Independent Accountants

We did not audit the financial statements of certain consolidated subsidiaries, which statements reflect total assets of NT\$321,826 thousand and NT\$303,234 thousand, constituting 5.35% and 5.68% of consolidated total assets as of December 31, 2022 and 2021, respectively, and operating revenue of NT\$563,959 and NT\$417,138 thousand, constituting 8.52% and 8.23% of consolidated total operating revenue for the years ended December 31, 2022 and 2021, respectively. Those financial statements were audited by other independent accountants whose reports thereon have been furnished to us, and our opinion expressed herein, insofar as it relates to the accounts included in the financial statements relative to these subsidiaries, is based solely on the audit reports of the other independent accountants.

Other Matter – Parent Company Only Financial Reports

We have audited and expressed an unqualified opinion on the Parent Company Only Financial Statements of AXIOMTEK CO., LTD. as of and for the years ended December 31, 2022 and 2021.

Responsibilities of Management and Those Charged with Governance for the Consolidated Financial Statements

Management is responsible for the preparation and fair presentation of the consolidated financial statements In order to comply with the "Regulations Governing the Preparations of Financial Reports by Securities Issuers" and the International Financial Reporting Standards, International Accounting Standards, IFRIC Interpretations, and SIC Interpretations as endorsed by the Financial Supervisory Commission, and for such internal control as management determines is necessary to enable the preparation of consolidated financial statements that are free from material misstatement, whether due to fraud or error.

In preparing the consolidated financial statements, management is responsible for assessing the Group's ability to continue as a going concern, disclosing, as applicable, matters related to going concern and using the going concern basis of accounting unless management either intends to liquidate the Group or to cease operations, or has no realistic alternative but to do so.

Those charged with governance (including the Audit Committee) are responsible for overseeing the Group's financial reporting process.

Auditor's Responsibilities for the Audit of the Consolidated Financial Statements

Our objectives are to obtain reasonable assurance about whether the consolidated financial statements as a whole are free from material misstatement, whether due to fraud or error, and to issue an auditor's report that includes our opinion. Reasonable assurance is a high level of assurance but is not a guarantee that an audit conducted in order to comply with ROC GAAS will always detect a material misstatement when it exists. Misstatements can arise from fraud or error and are considered material if, individually or in the aggregate, they could reasonably be expected to influence the economic decisions of users taken on the basis of these Consolidated Financial Statements.

As part of an audit in order to comply with ROC GAAS, we exercise professional judgment and maintain professional skepticism throughout the audit. We are also:

- 1. Identify and assess the risks of material misstatement of the consolidated financial statements, whether due to fraud or error, design and perform audit procedures responsive to those risks, and obtain audit evidence that is sufficient and appropriate to provide a basis for our opinion. The risk of not detecting a material misstatement resulting from fraud is higher than for one resulting from error, as fraud may involve collusion, forgery, intentional omissions, misrepresentations, or the override of internal control.
- 2. Obtain an understanding of internal control relevant to the audit in order to design audit procedures that are appropriate in the circumstances, but not for the purpose of expressing an opinion on the effectiveness of the Group's internal control.

- 3. Evaluate the appropriateness of accounting policies used and the reasonableness of accounting estimates and related disclosures made by management.
- 4. Conclude on the appropriateness of management's use of the going concern basis of accounting and, based on the audit evidence obtained, whether a material uncertainty exists related to events or conditions that may cast significant doubt on the Group's ability to continue as a going concern. If we conclude that a material uncertainty exists, we are required to draw attention in our auditor's report to the related disclosures in the consolidated financial statements or, if such disclosures are inadequate, to modify our opinion. Our conclusions are based on the audit evidence obtained up to the date of our auditor's report. However, future events or conditions may cause the Group to cease to continue as a going concern.
- 5. Evaluate the overall presentation, structure and content of the Consolidated Financial Statements including the disclosures, and whether the consolidated financial statements represent the underlying transactions and events in a manner that achieves fair presentation.
- 6. Obtain sufficient appropriate audit evidence regarding the financial information of the entities or business activities within the Group to express an opinion on the consolidated financial statements. We are responsible for the direction, supervision and performance of the Group audit. We remain solely responsible for our audit opinion.

We communicate with those charged with governance regarding, among other matters, the planned scope and timing of the audit and significant audit findings, including any significant deficiencies in internal control that we identify during our audit.

We also provide those charged with governance with a statement that we have complied with relevant ethical requirements regarding independence, and to communicate with them all relationships and other matters that may reasonably be thought to bear on our independence, and where applicable, related safeguards.

From the matters communicated with those charged with governance, we determine those matters that were of most significance in the audit of the Consolidated Financial Statements of the current period and are therefore the key audit matters. We describe these matters in our auditor's report unless law or regulation precludes public disclosure about the matter or when, in extremely rare circumstances, we determine that a matter should not be communicated in our report because the adverse consequences of doing so would reasonably be expected to outweigh the public interest benefits of such communication.

Feng, Ming-Chuan

Wu, Han-Chi

for and on behalf of PricewaterhouseCoopers, Taiwan February 23, 2023

AXIOMTEK CO., LTD. AND SUBSIDIARIES <u>CONSOLIDATED BALANCE SHEETS</u> <u>DECEMBER 31, 2022 AND 2021</u> (Expressed in thousands of New Taiwan dollars)

				December 31, 2022		 December 31, 2021	
	Assets	Notes	. <u> </u>	Amount	%	 Amount	%
(Current assets						
1100	Cash and cash equivalents	6(1)	\$	1,031,621	17	\$ 943,871	18
1136	Financial assets at amortized cost - current	6(1)		3,000	-		
1150	Notes receivable	6(2) and 12(2)		17,620	-	19,898	-
1170	Accounts receivable	6(2) and 12(2)		745,252	12	745,599	14
1200	Other receivables			25,554	1	29,785	1
1220	Current income tax assets			1,922	-	401	-
130X	Inventories	6(3)		1,927,008	32	1,511,484	28
1410	Prepayments			31,815	1	23,221	-
1470	Other current assets			1,042		 834	
11XX	Total current assets			3,784,834	63	 3,275,093	61
]	Non-current assets						
1550	Investments accounted for under equity method	6(4)		17,023	-	20,982	1
1600	Property, plant and equipment	6(5) and 8		1,775,555	30	1,670,465	31
1755	Right-of-use assets	6(6)		190,296	3	127,737	2
1760	Investment property	6(8)		37,983	1	38,479	1
1780	Intangible assets	6(9)(10)		117,218	2	114,769	2
1840	Deferred income tax assets	6(29)		72,904	1	78,938	2
1990	Other non-current assets			15,558		 9,228	
15XX	Total non-current assets			2,226,537	37	 2,060,598	39
1XXX	Total Assets		\$	6,011,371	100	\$ 5,335,691	100

(Continued)

AXIOMTEK CO., LTD. AND SUBSIDIARIES <u>CONSOLIDATED BALANCE SHEETS</u> <u>DECEMBER 31, 2022 AND 2021</u> (Expressed in thousands of New Taiwan dollars)

				December 31, 2022			December 31, 2021	
	Liabilities and Equity	Notes		Amount	%		Amount	%
	Current liabilities							
2100	Short-term borrowings	6(11)	\$	635,300	11	\$	374,000	7
2130	Contract liabilities - current	6(22)		76,941	1		92,336	2
2150	Notes payables			1,350	-		675	-
2170	Accounts payable	6(12)		685,682	12		828,310	15
2180	Accounts payable – related parties	7		7,384	-		6,813	-
2200	Other payables	6(13)		429,955	7		419,448	8
2230	Current income tax liabilities			171,000	3		94,855	2
2250	Provisions for liabilities - current			1,539	-		1,152	-
2280	Current lease liabilities			47,916	1		37,570	1
2320	Current portion of long-term borrowings	6(14)(15)		-	-		1,411	-
2399	Other current liabilities			17,152			6,963	-
21XX	Total current liabilities			2,074,219	35		1,863,533	35
	Non-current liabilities							
2540	Long-term borrowings	6(15) and 8		-	-		53,606	1
2560	Non-current income tax liabilities			8,913	-		30,677	-
2570	Deferred income tax liabilities	6(29)		184,528	3		160,410	3
2580	Non-current lease liabilities			147,583	2		92,880	2
2600	Other non-current liabilities	6(16)		42,276	1		56,312	1
25XX	Total non-current liabilities			383,300	6		393,885	7
2XXX	Total liabilities			2,457,519	41		2,257,418	42
	Equity attributable to shareholders of the parent							
	Share capital							
3110	Ordinary shares	6(18)		910,235	15		884,829	17
3140	Advance receipts for share capital			13,079	-		75,094	1
	Capital surplus	6(19)						
3200	Capital surplus			633,715	11		533,041	10
	Retained earnings	6(20)						
3310	Legal reserve			615,504	10		576,846	11
3320	Special reserve			76,627	1		38,974	1
3350	Unappropriated retained earnings			1,308,972	22		1,046,116	20
	Other equity	6(21)						
3400	Other equity		(4,280)	-	(76,627) (2)
31XX	Total equity attributable to shareholders of		` <u> </u>			`		
	the parent			3,553,852	59		3,078,273	58
3XXX	Total equity			3,553,852	59		3,078,273	58
-	Significant contingent liabilities and unrecognized	9		//				
	contract commitments	-						
	Significant after the balance sheet date	11						
3X2X	Total Liabilities and Equity		\$	6,011,371	100	\$	5,335,691	100
	Diabatico una Equity		Ψ	0,011,071	100	Ŷ	0,000,001	100

AXIOMTEK CO., LTD. AND SUBSIDIARIES <u>CONSOLIDATED STATEMENTS OF COMPREHENSIVE INCOME</u> <u>FOR THE YEARS ENDED DECEMBER 31, 2022 AND 2021</u> <u>(Expressed in thousands of New Taiwan dollars, except earnings per share)</u>

				Year	r ended]	Decen	nber 31	
				2022			2021	
	Items	Notes		Amount	%		Amount	%
4000	Operating revenue	6(22)	\$	6,618,827	100	\$	5,069,606	100
5000	Operating costs	6(3)(27)						
	operating costs	(28) and 7	(4,388,015) (<u> </u>	(3,368,611) (67)
5900	Gross profit			2,230,812	34		1,700,995	33
5910	Unrealized gain from sale	6(4)	(234)	-	(20)	-
5920	Realized gain from sale			20	_		57	
5950	Net operating margin			2,230,598	34		1,701,032	33
	Operating expenses	6(27)(28)						
6100	Selling expenses		(568,942) (9)	(638,299) (12)
6200	General and administrative expenses		(363,357) (5)	(161,830) (3)
6300	Research and development expenses		(570,785) (9)	(488,175) (10)
6450	Impairment loss (impairment gain and reversal	12(2)						
	of impairment loss) determined in accordance							
	with IFRS 9			1,206	-		4,278	-
6000	Total operating expenses		(1,501,878) (23)	(1,284,026) (25)
6900	Operating profit			728,720	11		417,006	8
	Non-operating income and expenses							
7100	Interest income	6(23)		5,952	-		1,670	-
7010	Other income	6(24)		41,740	1		22,422	1
7020	Other gains and losses	6(25)		30,547	-		66,334	1
7050	Finance costs	6(26)	(10,432)	-	(7,336)	-
7 0 < 0	Share of profit of associates and joint ventures	6(4)		- ,				
7060	accounted for under equity method		(3,745)	-	(5,000)	-
	Total non-operating income and expenses			64,062	1		78,090	2
7000	Profit before income tax			792,782	12		495,096	10
7900	Income tax expenses	6(29)	(190,145) (3)	(104,181) (2
7950	Net Income		\$	602,637	9	\$	390,915	8
8200	Other comprehensive income						<u> </u>	
8311	Remeasurements of defined benefit plan	6(16)	\$	14,203	_	(\$	5,130)	-
	Income tax relating to components of other	6(29)	*	,		(+	-,)	
8349	comprehensive income	0(=>)	(2,556)	_		797	-
	Components of other comprehensive income		(_,)				
	that will be reclassified to profit or loss							
	Financial statements translation differences of							
8361	foreign operations			90,434	1	(47,065) (1)
	Income tax relating to the components of other	6(29)		, -		(,
8399	comprehensive income		(18,087)	-		9,413	-
	Other comprehensive income (loss) for the		` <u> </u>	/				
8300	year		(\$	83,994	1	(\$	41,985) (1)
8500	Total Comprehensive Income		\$	686,631	10	\$	348,930	7
0000	Profit attributable to:			000,001	10	Ψ		,
8610	Shareholders of the parent		\$	602,637	9	\$	390,915	8
0010	-		φ	002,037	7	ψ	590,915	0
	Total comprehensive income (loss)							
0710	attributable to:		¢	(0((2)	10	¢	249.020	7
8710	Shareholders of the parent		\$	686,631	10	\$	348,930	7
	.		¢			¢		4
9750	Basic earnings per share	6(30)	<u>\$</u>		6.66	\$		4.57
9850	Diluted earnings per share	6(30)	\$		6.52	\$		4.30

AXIOMTEK CO., LTD. AND SUBSIDIARIES CONSOLIDATED STATEMENTS OF CHANGES IN EQUITY FOR THE YEARS ENDED DECEMBER 31, 2022 AND 2021 ____(Expressed in thousands of New Taiwan dollars)

							Equity attribu	table to	shareholders	s of the	parent						
			Share	capital						Retain	ed Earnings						
Year 2021	Notes	Ordin	nary shares		nce receipts nare capital	Сар	ital surplus	Leg	al reserve	Spec	ial reserve	Una retai	appropriated ned earnings	sta tra diffe	nancial tements nslation erences of n operations		Total
Balance at January 1, 2021		\$	825,953	\$	23,897	\$	330,595	\$	546,178	\$	26,633	\$	919,497	(\$	38,975)	\$	2,633,778
Profit for the year		Φ		Φ	- 25,677	Ψ		ψ		φ	- 20,033	ψ	390,915	<u>(</u> <u></u>		ψ	390,915
Other comprehensive income (loss) for the	6(21)												570,915				590,915
year	•(=-)		-		-		-		-		-	(4,333)	(37,652)	(41,985)
Total comprehensive income			-		-		-		-		-		386,582	(37,652)		348,930
Appropriations of 2020 earnings	6(20)																
Legal reserve			-		-		-		30,668		-	(30,668)		-		-
Special reserve			-		-		-		-		12,341	(12,341)		-		-
Cash dividends			-		-		-		-		-	(216,954)		-	(216,954)
Share-based payments	6(18)		6,690	(2,463)		15,655		-		-		-		-		19,882
Compensation cost of share-based payments	6(17)		-		-		16,023		-		-		-		-		16,023
Conversion of convertible bonds	6(19)	<u>ф</u>	52,186	<u>ф</u>	53,660	<u>_</u>	170,768	<u>ф</u>	-	Φ	-	0	-	(0	-	<u>_</u>	276,614
Balance at December 31, 2021		\$	884,829	\$	75,094	\$	533,041	\$	576,846	\$	38,974	\$	1,046,116	(\$	76,627)	\$	3,078,273
<u>Year 2022</u>		¢	004000	¢	75.004	¢	500 0 41	¢		¢	20.074	¢	1.046.116	(\$		¢	2 050 252
Balance at January 1, 2022		\$	884,829	\$	75,094	\$	533,041	\$	576,846	\$	38,974	\$	1,046,116	(<u>\$</u>	76,627)	\$	3,078,273
Profit for the year	((21)		-		-		-		-		-		602,637		-		602,637
Other comprehensive income (loss) for the year	6(21)		_		_		_		_		_		11,647		72,347		83,994
Total comprehensive income													614,284		72,347		686,631
Appropriations of 2021 earnings	6(20)												014,204		12,541		000,051
Legal reserve	0(20)		-		-		-		38,658		-	(38,658)		-		-
Special reserve			-		-		-		-		37,653	ì	37,653)		-		-
Cash dividends			-		-		-		-		-	Ì	275,117)		-	(275,117)
Share-based payments	6(18)		8,910		13,079		30,191		-		-		-		-		52,180
Compensation cost of share-based payments	6(17)		-		-		11,829		-		-		-		-		11,829
Conversion of convertible bonds	6(18)		16,496	(75,094)		58,598		-		-		-		-		-
Change in Capital Surplus-others	6(19)		-		-		56		-		-		-		-		56
Balance at December 31, 2022		\$	910,235	\$	13,079	\$	633,715	\$	615,504	\$	76,627	\$	1,308,972	(\$	4,280)	\$	3,553,852

AXIOMTEK CO., LTD. AND SUBSIDIARIES <u>CONSOLIDATED STATEMENTS OF CASH FLOWS</u> <u>FOR THE YEARS ENDED DECEMBER 31, 2022 AND 2021</u> <u>(Expressed in thousands of New Taiwan dollars)</u>

			Years ended	Decemb	mber 31		
	Notes		2022		2021		
CASH FLOWS FROM OPERATING ACTIVITIES							
Profit before tax		\$	792,782	\$	495,096		
Adjustments					,		
Adjustments to reconcile profit (loss)							
Expected credit impairment losses/ Reversal of	12(2)						
allowance for doubtful accounts		(1,206)	(4,278		
Depreciation	6(5)(6)(27)		98,567		93,218		
Depreciation from investment Property	6(8)(25)		496		541		
Amortization	6(9)(27)		20,799		17,494		
Interest income	6(23)	(5,952)	(1,670		
Share of profit of associates and joint ventures accounted	6(4)						
for under equity method			3,745		5,000		
Loss (gain) on disposal of equipment	6(25)		25	(120		
Gain on disposal of investments	6(25)	(11)	(295		
Gains on disposals of investment property	6(25)		-	(78,854		
Gain on lease modification	6(25)		-	(1		
Interest expense	6(26)		10,432		7,336		
Compensation cost of share-based payments	6(27)(28)		11,829		16,023		
Unrealized profit from sales	6(4)		214	(37		
Impairment loss on other assets	6(25)		2,000		-		
Changes in assets/liabilities relating to operating activities							
Changes in assets relating to operating activities							
Financial assets at fair value through profit or loss			11		295		
Notes receivable			2,278	(1,074		
Accounts receivable (including related parties)			1,332	(38,411		
Other receivables			6,012	(18,573		
Inventories		(416,358)	(692,429		
Prepayments		(8,594)		14,683		
Other current assets		Ì	208)		1,781		
Changes in liabilities relating to operating activities			,		-		
Contract liabilities		(15,395)		55,087		
Notes payables		×	675	(322		
Accounts payable (including related parties)		(142,057)	×	511,786		
Other payables		(1,149		89,990		
Other current liabilities			10,189	(12,512		
Other non-current assets			167	(3,993		
Cash inflow generated from operations			372,921	(455,761		
Receipt of interest			4,170		1,819		
Payment of interest		(10,262)	(4,231		
Payment of income tax			126,150)	(50,218		
Net cash flows provided by operating activities		(240,679	(403,131		

(Continued)

AXIOMTEK CO., LTD. AND SUBSIDIARIES CONSOLIDATED STATEMENTS OF CASH FLOWS FOR THE YEARS ENDED DECEMBER 31, 2022 AND 2021 (Expressed in thousands of New Taiwan dollars)

			Years ended	Decem	ber 31
	Notes		2022		2021
CASH FLOWS FROM INVESTING ACTIVITIES					
Financial assets at amortized cost – current		(3,000)		-
Acquisition of property, plant and equipment	6(31)	(\$	141,556)	(\$	581,355)
Proceeds from disposal of equipment			55		360
Proceeds from disposal of Investment property			-		125,027
Acquisition of intangible assets	6(9)	(21,406)	(18,214)
Decrease (Increase) in other non-current assets		(3,872)		563
Net cash flows provided by (used in) investing activities		(169,779)	(473,619)
CASH FLOWS FROM FINANCING ACTIVITIES					
Proceeds from short -term borrowings			4,505,600		1,013,592
Redemption of short -term borrowings		(4,244,300)	(639,592)
Proceeds from long-term borrowings			-		55,771
Redemption of long-term borrowings		(59,408)	(41,021)
Payment of cash dividends	6(20)	(275,117)	(216,954)
Proceeds from exercise of employee stock options			52,180		19,882
Payment of lease liabilities		(42,377)	(39,351)
Proceeds from bonds payable			-	(2,300)
Proceeds from disposal of employee stock ownership trust	6(33)		56		-
Net cash flows provided by (used in) financing activities		(63,366)		150,027
Effects due to changes in exchange rate			80,216	(43,457)
Increase (Decrease) in cash and cash equivalents			87,750		36,082
Cash and cash equivalents at beginning of year			943,871		907,789
Cash and cash equivalents at end of year		\$	1,031,621	\$	943,871

AXIOMTEK CO., LTD. AND SUBSIDIARIES NOTES TO THE CONSOLIDATED FINANCIAL STATEMENTS DECEMBER 31, 2022 AND 2021 (Expressed in thousands of New Taiwan dollars)

1. ORGANIZATION AND OPERATIONS

Axiomtek Co., Ltd. (hereinafter referred to as "the Company" or "Axiomtek") was incorporated in the Republic of China (R.O.C) in May 1990 and the Company's common shares were officially listed on the Taipei Exchange on April 28, 2005. The Company and its subsidiaries (collectively referred herein as "the Group") are mainly engaged in designing, manufacturing and sales of PC-based industrial computer products and peripherals. The Group provides product lines of Industrial PCs (IPCs), Single Board Computers (SBCs), System on Modules (SoMs), Fanless and Rugged Embedded Systems (eBOX and rBOX), Intelligent Transportation Systems (tBOX and UST), Industrial IoT Gateway, Industrial EtherCAT Master solution, Touch Panel Computers (TPCs), Medical Panel Computers (MPCs), Digital Signage Solutions (DSSs), and Network Appliances (NAs) products.

2. <u>THE DATE OF AUTHORISATION FOR ISSUANCE OF THE CONSOLIDATED FINANCIAL</u> STATEMENTS AND PROCEDURES FOR AUTHORISATION

The consolidated financial statements were authorized for issuance by the Board of Directors on February 25, 2023.

- 3. APPLICATION OF NEW STANDARDS, AMENDMENTS AND INTERPRETATIONS
 - (1) Effect of the adoption of new issuances of or amendments to International Financial Reporting Standards ("IFRS") as endorsed by the Financial Supervisory Commission ("FSC").

New standards, interpretations and amendments endorsed by the FSC effective from 2022 are as follows:

	Effective date by
	International Accounting
New Standards, Interpretations and Amendments	Standards Board
Amendments to IFRS 3, 'Reference to the conceptual framework'	January 1, 2022
Amendments to IAS 16, 'Property, plant and equipment: proceeds	January 1, 2022
before intended use'	
Amendments to IAS 37, 'Onerous contracts – cost of fulfilling a	January 1, 2022
contract'	
Annual improvements to IFRS Standards 2018–2020	January 1, 2022
The above standards and interpretations have no significant impact	et on the Group's financial
condition and financial performance based on the Group's assessme	ent.

(2) Effect of new issuances of or amendments to IFRSs as endorsed by the FSC but not yet adopted by the Group

New standards, interpretations and amendments endorsed by the FSC effective from are 2023 as follows:

	Effective date by
	International Accounting
New Standards, Interpretations and Amendments	Standards Board
Amendments to IAS 1, 'Disclosure of accounting policies'	January 1, 2023
Amendments to IAS 8, 'Definition of accounting estimates'	January 1, 2023
Amendments to IAS 12, 'Deferred tax related to assets and	January 1, 2023
liabilities arising from a single transaction'	

The above standards and interpretations have no significant impact to the Group's financial condition and financial performance based on the Group's assessment.

(3) IFRSs issued by IASB but not yet endorsed by the FSC

New standards, interpretations and amendments issued by IASB but not yet included in the IFRSs as endorsed by the FSC are as follows:

	Effective date by
	International Accounting
New Standards, Interpretations and Amendments	Standards Board
Amendments to IFRS 10 and IAS 28, 'Sale or contribution of	To be determined by
assets between an investor and its associate or joint venture'	International Accounting
	Standards Board
Amendments to IFRS 16, 'Lease liability in a sale and	January 1, 2024
leaseback'	
IFRS 17, 'Insurance contracts'	January 1, 2023
Amendments to IFRS 17, 'Insurance contracts'	January 1, 2023
Amendment to IFRS 17, 'Initial application of IFRS 17 and	January 1, 2023
IFRS 9 – comparative information'	
Amendments to IAS 1, 'Classification of liabilities as current	January 1, 2024
or noncurrent'	
Amendments to IAS 1, "Non-current liabilities with	January 1, 2024
covenants"	
The above standards and interpretations have no significant in	npact to the Group's financial

The above standards and interpretations have no significant impact to the Group's financial condition and financial performance based on the Group's assessment.

4. <u>SUMMARY OF SIGNIFICANT ACCOUNTING POLICIES</u>

The principal accounting policies applied in the preparation of these consolidated financial statements are set out below. These policies have been consistently applied to all the periods presented, unless otherwise stated.

(1) <u>Statement of compliance</u>

The consolidated financial statements of the Group have been prepared in accordance with the "Regulations Governing the Preparation of Financial Reports by Securities Issuers", International Financial Reporting Standards, International Accounting Standards, IFRIC Interpretations, and SIC Interpretations as endorsed by the FSC (collectively referred herein as the "IFRSs").

- (2) <u>Basis of preparation</u>
 - A. Except for the following items, the consolidated financial statements have been prepared under the historical cost convention:
 - (A) Financial assets and financial liabilities (including derivative instruments) at fair value through profit or loss.
 - (B) Defined benefit liabilities recognized based on the net amount of pension fund

assets less present value of defined benefit obligation.

- B. The preparation of financial statements in conformity with IFRSs requires the use of certain critical accounting estimates. It also requires management to exercise its judgement in the process of applying the Group's accounting policies. The areas involving a higher degree of judgement or complexity, or areas where assumptions and estimates are significant to the consolidated financial statements are disclosed in Note 5.
- (3) <u>Basis of consolidation</u>
 - A. Basis for preparation of consolidated financial statements:
 - (A) All subsidiaries are included in the Group's consolidated financial statements. Subsidiaries are all entities (including structured entities) controlled by the Group. The Group controls an entity when the Group is exposed, or has rights, to variable returns from its involvement with the entity and has the ability to affect those returns through its power over the entity. Consolidation of subsidiaries begins from the date the Group obtains control of the subsidiaries and ceases when the Group loses control of the subsidiaries.
 - (B) Inter-company transactions, balances and unrealized gains or losses on transactions between companies within the Group are eliminated. Accounting policies of subsidiaries have been adjusted where necessary to ensure consistency with the policies adopted by the Group.
 - (C) Profit or loss and each component of other comprehensive income are attributed to the owners of the parent and to the non-controlling interests. Total comprehensive income is attributed to the owners of the parent and to the non-controlling interests even if this results in the noncontrolling interests having a deficit balance.
 - (D) Changes in a parent's ownership interest in a subsidiary that do not result in the parent losing control of the subsidiary (transactions with non-controlling interests) are accounted for as equity transactions, i.e., transactions with owners in their capacity as owners. Any difference between the amount by which the non-controlling interests are adjusted and the fair value of the consideration paid or received is recognized directly in equity.
 - (E) When the Group loses control of a subsidiary, the Group remeasures any investment retained in the former subsidiary at its fair value. That fair value is regarded as the fair value on initial recognition of a financial asset or the cost on initial recognition of the associate or joint venture. Any difference between fair value and carrying amount is recognized in profit or loss. All amounts previously recognized in other comprehensive income in relation to the subsidiary are reclassified to profit or loss on the same basis as would be required if the related assets or liabilities were disposed of. That is, when the Group loses control of a subsidiary, all gains or losses previously recognized in other comprehensive income in relation to the subsidiary should be reclassified from equity to profit or loss, if such gains or losses would be reclassified to profit or loss when the related assets or liabilities are disposed of.

			Percentage of	Ownership (%)
Name of			December	December
investor	Name of Subsidiary	Nature of business	31, 2022	31, 2021
The Company	AXIOM TECHNOLOGY,INC. U.S.A.(AXUS)	Industrial computer and Embedded Board manufacturing, trading, post-sales service	100%	100%
"	AXIOMTEK TEKDEUTSCHLAND GMBH(AXGM)	Industrial computer and Embedded Board manufacturing, trading, post-sales service	100%	100%
	AXIOMTEK ITALIA S.R.L.(AXIT)	Industrial computer and Embedded Board manufacturing, trading, post-sales service	100%	100%
"	AXIOM TECHNOLOGY(BVI) CO., LTD. (AXBVI)	Holding company	100%	100%
"	AXIOMTEK UK LIMITED(AXUK)	Industrial computer and Embedded Board manufacturing, trading, post-sales service	100%	100%
"	AXIOMTEK JAPANCO., LTD.(AXJP)	Industrial computer and Embedded Board manufacturing, trading, post-sales service	100%	100%
AXBVI	Axiomtek (Shenzhen) Co. Ltd.	Industrial computer and Embedded Board manufacturing, trading, post-sales service	100%	100%

B. The subsidiaries included in the consolidated financial statements:

C. Subsidiaries not included in the consolidated financial statements: None.

D. Adjustments for subsidiaries with different balance sheet dates: None.

E. Significant restrictions: None.

F. Subsidiaries that have non-controlling interests that are material to the Group: None.

(4) Foreign currency translation

Items included in the financial statements of each of the Group's entities are measured using the currency of the primary economic environment in which the entity operates (the "functional currency"). The consolidated financial statements are presented in New Taiwan dollars (NTD), which is the Company's functional and the Group's presentation currency.

- A. Foreign currency transactions and balances
 - (A) Foreign currency transactions are translated into the functional currency using the exchange rates prevailing at the dates of the transactions or valuation where items are remeasured. Foreign exchange gains and losses resulting from the settlement of such transactions are recognized in profit or loss in the period in which they arise.
 - (B) Monetary assets and liabilities denominated in foreign currencies at the period end are retranslated at the exchange rates prevailing at the balance sheet date. Exchange differences arising upon re-translation at the balance sheet date are recognized in profit or loss.
 - (C) Non-monetary assets and liabilities denominated in foreign currencies held at fair value through profit or loss are re-translated at the exchange rates prevailing at the balance sheet date; their translation differences are recognized in profit or loss. Non-monetary assets and liabilities denominated in foreign currencies held at fair value through other comprehensive income are re-translated at the exchange rates prevailing at the balance sheet date; their translation differences are recognized in other comprehensive income. However, nonmonetary assets and liabilities denominated in foreign currencies that are not measured at fair value are translated using the historical exchange rates at the dates of the initial transactions.
 - (D) Foreign exchange gains and loss based on the nature of those transactions are presented in the statement of comprehensive income within other gains and losses.
- B. Translation of foreign operations
 - (A) The operating results and financial position of all the Group entities, associates and joint arrangements that have a functional currency different from the presentation currency are translated into the presentation currency as follows:
 - i. Assets and liabilities for each balance sheet presented are translated at the closing exchange rate at the date of that balance sheet;
 - ii. Income and expenses for each statement of comprehensive income are translated at average exchange rates of that period; and
 - iii. All resulting exchange differences are recognized in Exchange differences on translation of foreign operations.
 - (B) When the foreign operation partially disposed of or sold is a subsidiary, cumulative exchange differences that were recorded in other comprehensive income are proportionately transferred to the non-controlling interests in this foreign operation. In addition, if the Group still retains partial interests in the former foreign subsidiary after losing control of the former foreign subsidiary, such transactions should be accounted for as disposal of all interest in these foreign operations.
 - (C) Goodwill and fair value adjustments arising on the acquisition of a foreign entity are treated as assets and liabilities of the foreign entity and translated at the closing exchange rates at the balance sheet date.
- (5) <u>Classification of current and non-current items</u>
 - A. Assets that meet one of the following criteria are classified as current assets; otherwise, they are classified as non-current assets:
 - (A) Assets arising from operating activities that are expected to be realized, or are intended to be sold or consumed within the normal operating cycle;
 - (B) Assets held mainly for trading purposes;
 - (C) Assets that are expected to be realized within twelve months from the balance sheet date;

(D) Cash and cash equivalents, excluding restricted cash and cash equivalents and those that are to be exchanged or used to pay off liabilities more than twelve months after the balance sheet date.

All assets that do not meet the above criteria are classified as non -current assets.

- B. Liabilities that meet one of the following criteria are classified as current liabilities; otherwise, they are classified as non-current liabilities:
 - (A) Liabilities that are expected to be paid off within the normal operating cycle;
 - (B) Liabilities arising mainly from trading activities;
 - (C) Liabilities that are to be paid off within twelve months from the balance sheet date;
 - (D) Liabilities for which the repayment date cannot be extended unconditionally to more than twelve months after the balance sheet date. Terms of a liability that could, at the option of the counterparty, result in its settlement by the issue of equity instruments do not affect its classification.

All liabilities that do not meet the above criteria are classified as non-current liabilities.

(6) <u>Cash equivalent</u>

Cash equivalents refer to short-term, highly liquid investments that are readily convertible to known amounts of cash and are subject to an insignificant risk of changes in value. Time deposits that meet the above definition and are held for the purpose of meeting short-term cash commitments in operations are classified as cash equivalents.

- (7) <u>Financial assets at fair value through profit or loss</u>
 - A. Financial assets at fair value through profit or loss are financial assets that are not measured at amortized cost or fair value through other comprehensive income.
 - B. On a regular way purchase or sale basis, financial assets at fair value through profit or loss are recognized and derecognized using trade date accounting.
 - C. At initial recognition, the Group measures the financial assets at fair value and recognizes the transaction costs in profit or loss. The Group subsequently measures the financial assets at fair value, and recognizes the gain or loss in profit or loss.
 - D. The Group recognizes the dividend income when the right to receive payment is established, future economic benefits associated with the dividend will flow to the Group and the amount of the dividend can be measured reliably.
- (8) Financial assets measured at amortized costs

The Group's time deposits which do not fall under cash equivalents are those with a short maturity period and are measured at initial investment amount as the effect of discounting is immaterial.

- (9) <u>Accounts and notes receivable</u>
 - A. Accounts and notes receivable entitle the Group a legal right to receive consideration in exchange for transferred goods or rendered services.
 - B. The short-term accounts and notes receivable without bearing interest are subsequently measured at initial invoice amount as the effect of discounting is immaterial.
- (10) Impairment of financial assets

For debt instruments measured at fair value through other comprehensive income and accounts receivable that have a significant financing component, at each end of the financial reporting period, the Group recognizes the impairment provision for 12 months expected credit losses if there has not been a significant increase in credit risk since initial recognition or recognizes the impairment provision for the lifetime expected credit losses (ECLs) if such

credit risk has increased since initial recognition after taking into consideration all reasonable and verifiable information that includes forecasts. On the other hand, for accounts receivable or contract assets that do not contain a significant financing component, the Group recognizes the impairment provision for lifetime ECLs.

(11) Derecognition of financial assets

The Group derecognizes a financial asset when the contractual rights to receive the cash flows from the financial asset expire.

(12) Operating leases (lessor)

Lease income from an operating lease (net of any incentives given to the lessee) is recognized in profit or loss on a straight-line basis over the lease term.

(13) <u>Inventories</u>

Inventories are stated at the lower of cost and net realizable value. Cost is determined using the weighted-average method. The cost of finished goods and work in progress comprises raw materials, direct labor, other direct costs and related production overheads (allocated based on normal operating capacity). It excludes borrowing costs. The item by item approach is used in applying the lower of cost and net realizable value. Net realizable value is the estimated selling price in the ordinary course of business, less the estimated cost of completion and applicable variable selling expenses.

- (14) Investments accounted for using equity method associates
 - A. Associates are all entities over which the Group has significant influence but not control. In general, it is presumed that the investor has significant influence, if an investor holds, directly or indirectly 20 percent or more of the voting power of the investee. Investments in associates are accounted for using the equity method and are initially recognized at cost.
 - B. The Group's share of its associates' post-acquisition profits or losses is recognized in profit or loss, and its share of post-acquisition movements in other comprehensive income is recognized in other comprehensive income. When the Group's share of losses in an associate equal or exceeds its interest in the associate, including any other unsecured receivables, the Group does not recognize further losses, unless it has incurred legal or constructive obligations or made payments on behalf of the associate.
 - C. When changes in an associate's equity are not recognized in profit or loss or other comprehensive income of the associate and such changes do not affect the Group's ownership percentage of the associate, the Group recognizes change in ownership interests in the associate in 'capital surplus' in proportion to its ownership.
 - D. Unrealized gains on transactions between the Group and its associates are eliminated to the extent of the Group's interest in the associates. Unrealized losses are also eliminated unless the transaction provides evidence of an impairment of the asset transferred. Accounting policies of associates have been adjusted where necessary to ensure consistency with the policies adopted by the Group.
 - E. When the Group disposes its investment in an associate and loses significant influence over this associate, the amounts previously recognized in other comprehensive income in relation to the associate, are reclassified to profit or loss, on the same basis as would be required if the relevant assets or liabilities were disposed of. If it retains significant influence over this associate, the amounts previously recognized in other comprehensive income in relation to the associate are reclassified to profit or loss proportionately in accordance with the aforementioned approach.

(15) Property, plant and equipment

- A. Property, plant and equipment are initially recorded at cost. Borrowing costs incurred during the construction period are capitalized.
- B. Subsequent costs are included in the asset's carrying amount or recognized as a separate asset, as appropriate, only when it is probable that future economic benefits associated with the item will flow to the Group and the cost of the item can be measured reliably. The carrying amount of the replaced part is derecognized. All other repairs and maintenance are charged to profit or loss during the financial period in which they are incurred.
- C. Land is not depreciated. Other property, plant and equipment apply cost model and are depreciated using the straight-line method to allocate their cost over their estimated useful lives. Each part of an item of property, plant, and equipment with a cost that is significant in relation to the total cost of the item must be depreciated separately.
- D. The assets' residual values, useful lives and depreciation methods are reviewed, and adjusted if appropriate, at each financial year-end. If expectations for the assets' residual values and useful lives differ from previous estimates or the patterns of consumption of the assets' future economic benefits embodied in the assets have changed significantly, any change is accounted for as a change in estimate under IAS 8, 'Accounting Policies, Changes in Accounting Estimates and Errors', from the date of the change.

The estimated useful lives of property, plant and equipment are as follows:

Buildings	3 -	50 years
Machinery	3 -	20 years
Tools	2 -	5 years
Testing equipment	2 -	8 years
Office Equipment	2 -	10 Years
Leasehold improvements	2 -	10 Years
Other equipment	3 -	10 Years

- (16) Leasing arrangements (lessee) right-of-use assets/ lease liabilities
 - A. Leases are recognised as a right-of-use asset and a corresponding lease liability at the date at which the leased asset is available for use by the Group. For short-term leases or leases of low value assets, lease payments are recognised as an expense on a straight-line basis over the lease term.
 - B. Lease liabilities include the net present value of the remaining lease payments at the commencement date, discounted using the incremental borrowing interest rate. Lease payments are comprised of the following:
 - (A) Fixed payments, less any lease incentives receivable; and
 - (B) Variable lease payments that depend on an index or a rate.

The Group subsequently measures the lease liability at amortised cost using the interest method and recognises interest expense over the lease term. The lease liability is remeasured and the amount of remeasurement is recognised as an adjustment to the right-of-use asset when there are changes in the lease term or lease payments and such changes do not arise from contract modifications.

C. At the commencement date, the right-of-use asset is stated at cost comprising the following:

(A) The amount of the initial measurement of lease liability;

- (B) Any lease payments made at or before the commencement date; and
- (C) Any initial direct costs incurred by the lessee.

The right-of-use asset is measured subsequently using the cost model and is depreciated from the commencement date to the earlier of the end of the asset's useful life or the end of the lease term. When the lease liability is remeasured, the amount of remeasurement is recognized as an adjustment to the right-of-use asset.

(17) Investment property

An investment property is stated initially at its cost and measured subsequently using the cost model. Except for land, investment property is depreciated on a straight-line basis over its estimated useful life of 2 to 23 years.

(18) <u>Intangible assets</u>

A. Trademark

Trademark is stated at cost and amortized on a straight-line basis over its estimated useful life of 2 to 10 years.

B. Computer software

Computer software is stated at cost and amortized on a straight-line basis over its estimated useful life of 2 to 10 years.

C. Goodwill

Goodwill arises in a business combination accounted for by applying the acquisition method.

D. Others

Other intangible assets, mainly customer list, are amortized on a straight-line basis over their estimated useful lives of 6~15 years.

(19) Impairment of non-financial assets

- A. The Group assesses at each balance sheet date the recoverable amounts of those assets where there is an indication that they are impaired. An impairment loss is recognized for the amount by which the asset's carrying amount exceeds its recoverable amount. The recoverable amount is the higher of an asset's fair value less costs to sell or value in use. Except for goodwill, when the circumstances or reasons for recognizing impairment loss for an asset in prior years no longer exist or diminish, the impairment loss is reversed. The increased carrying amount due to reversal should not be more than what the depreciated or amortized historical cost would have been if the impairment had not been recognized.
- B. The recoverable amounts of goodwill shall be evaluated periodically. An impairment loss is recognized for the amount by which the asset's carrying amount exceeds its recoverable amount. Impairment loss of goodwill previously recognized in profit or loss shall not be reversed in the following years.
- C. For the purpose of impairment testing, goodwill acquired in a business combination is allocated to each of the cash-generating units, or groups of cash-generating units, that is/are expected to benefit from the synergies of the business combination. Each unit or group of units to which the goodwill is allocated represents the lowest level within the entity at which the goodwill is monitored for internal management purposes. Goodwill is monitored at the operating segment level.
- (20) Borrowings

Borrowings comprise long-term and short-term bank borrowings. Borrowings are recognized

initially at fair value, net of transaction costs incurred. Borrowings are subsequently stated at amortized cost; any difference between the proceeds net of transaction costs and the redemption value is recognized in profit or loss over the period of the borrowings using the effective interest method.

(21) Notes payable and accounts payable

- A. Accounts payable are liabilities for purchases of raw materials, goods or services and notes payable are those resulting from operating and non-operating activities.
- B. The short-term notes and accounts payable without bearing interest are subsequently measured at initial invoice amount as the effect of discounting is immaterial.

(22) Convertible bonds payable

Convertible corporate bonds issued by the Company contain conversion options (that is, the bondholders have the right to convert the bonds into the Company's common shares by exchanging a fixed amount of cash for a fixed number of common shares), call options and put options. The Company classifies the bonds payable and derivative features embedded in convertible corporate bonds on initial recognition as a financial asset, a financial liability or an equity instrument ('capital surplus - stock options') in accordance with the substance of the contractual arrangement and the definitions of a financial asset, a financial liability and an equity instrument. Convertible corporate bonds are accounted for as follows:

- A. Call options and put options embedded in convertible corporate bonds are recognized initially at net fair value as 'financial assets or financial liabilities at fair value through profit or loss'. They are subsequently remeasured and stated at fair value on each balance sheet date; the gain or loss is recognized as 'gain or loss on valuation of financial assets or financial liabilities at fair value through profit or loss'.
- B. Bonds payable of convertible corporate bonds is initially recognized at fair value and subsequently stated at amortized cost. Any difference between the proceeds and the redemption value is accounted for as the premium or discount on bonds payable/ preference share liabilities and presented as an addition to or deduction from bonds payable, which is amortized in profit or loss as an adjustment to the 'finance costs' over the period of bond circulation using the effective interest method.
- C. Conversion options embedded in convertible corporate bonds issued by the Company, which meet the definition of an equity instrument, are initially recognized in 'capital surplus stock options' at the residual amount of total issue price less amounts of 'financial assets or financial liabilities at fair value through profit or loss' and 'bonds payable net' as stated above. Conversion options are not subsequently remeasured.
- D. Any transaction costs directly attributable to the issuance of convertible corporate bonds are allocated to the liability and equity components in proportion to the allocation of proceeds.
- E. When bondholders exercise conversion options, the liability component of the bonds (including 'bonds payable' and 'financial assets or financial liabilities at fair value through profit or loss') shall be remeasured on the conversion date. The book value of common shares issued due to the conversion shall be based on the adjusted book value of the above-mentioned liability component plus the book value of capital surplus stock options.
- (23) Non-hedging and embedded derivatives
 - A. Non-hedging derivatives are initially recognized at fair value on the date a derivative contract is entered into and recorded as financial assets or financial liabilities at fair value through profit or losses. They are subsequently remeasured at fair value and the

gains or losses are recognized in profit or loss.

- B. A mixed contract of financial assets embedded in derivatives, at the time of the original recognition, determines that the overall hybrid tool is classified as financial assets measured at fair value through gains and losses, financial assets measured at fair value through other consolidated gains and losses, and financial assets measured at amortized cost.
- C. The non-financial asset hybrid contract embedded in the derivative instrument determines whether the embedded derivative is closely related to the economic characteristics and risk of the main contract in the original recognition according to the terms of the contract to determine whether to separate or not. When it is closely related, the overall blending tool is treated according to its nature according to appropriate criteria. When it is not closely related, the derivative is separated from the principal contract and is treated as a derivative. The principal contract is treated according to its nature on the basis of appropriate criteria; or the overall recognition at the original recognition is a financial liability measured at fair value through profit or losses.
- (24) Derecognition of financial liabilities

A financial liability is derecognized when the obligation under the liability specified in the contract is discharged or cancelled or expires.

(25) Offsetting financial assets and financial liabilities

Financial assets and liabilities are offset and reported in the net amount in the balance sheets when there is a legally enforceable right to offset the recognized amounts and there is an intention to settle on a net basis or realize the asset and settle the liability simultaneously.

(26) <u>Provisions for liabilities</u>

Provisions are recognized when the Group has a present legal or constructive obligation as a result of past events, and it is probable that an outflow of economic resources will be required to settle the obligation and the amount of the obligation can be reliably estimated. Provisions are measured at the present value of the expenditures expected to be required to settle the obligation at the end of the financial reporting period, which is discounted using a pre-tax discount rate that reflects the current market assessments of the time value of money and the risks specific to the obligation. When discounting is used, the increase in the provision due to passage of time is recognized as interest expense. Provisions are not recognized for future operating losses.

(27) Employee benefits

A. Short-term employee benefits

Short-term employee benefits are measured at the undiscounted amount of the benefits expected to be paid in respect of service rendered by employees in a period and should be recognized as expenses in that period when the employees render service.

B. Pensions

(A) Defined contribution plans

For defined contribution plans, the Group has no legal or constructive obligation to make additional contributions after a fixed amount is contributed to a public or privately managed and independent pension fund. The contributions are recognized as pension expenses when they are due on an accrual basis. Prepaid contributions are recognized as an asset to the extent of a cash refund or a reduction in the future payments.

(B) Defined benefit plans

- Defined benefit plans are different from defined contribution plans. The amount i. of pension benefits for employees at retirement is often dependent upon one or more factors, such as age, length of service and salary amount. Net obligation under a defined benefit plan is defined as the present value of an amount of pension benefits that employee will receive on retirement for their services with the Group in current period or prior periods. The liability recognized in the balance sheet in respect of defined benefit pension plans is the present value of the defined benefit obligation at the balance sheet date less the fair value of plan assets. The net defined benefit obligation is calculated annually by independent actuaries using the projected unit credit method. The rate used to discount is determined by using interest rates of high-quality corporate bonds that are denominated in the currency in which the benefits will be paid, and that have terms to maturity approximating to the terms of the related pension liability; when there is no deep market in high-quality corporate bonds, the Group uses interest rates of government bonds (at the balance sheet date) instead.
- ii. Remeasurements arising on defined benefit plans are recognized in other comprehensive income in the period in which they arise and are recorded as retained earnings.
- (C) Employees' compensation and directors' remuneration
 - Employees' compensation and directors' remuneration are recognized as expenses and liabilities, provided that such recognition is required under legal or constructive obligation and those amounts can be reliably estimated. Any difference between the resolved amounts and the subsequently actual distributed amounts is accounted for as changes in estimates. If employee compensation is distributed by shares, the Group calculates the number of shares based on the closing price at the previous day of the board meeting resolution.

(28) Employee share-based payment

For the equity-settled share-based payment arrangements, the employee services received are measured at the fair value of the equity instruments granted at the grant date, and are recognized as compensation cost over the vesting period, with a corresponding adjustment to equity. The fair value of the equity instruments granted shall reflect the impact of market vesting conditions and nonmarket vesting conditions. Compensation cost is subject to adjustment based on the service conditions that are expected to be satisfied and the estimates of the number of equity instruments that are expected to vest under the non-market vesting conditions at each balance sheet date. Ultimately, the amount of compensation cost recognized is based on the number of equity instruments that eventually vest.

(29) Income tax

- A. The tax expense for the period comprises current and deferred tax. Tax is recognized in profit or loss, except to the extent that it relates to items recognized in other comprehensive income or items recognized directly in equity, in which cases the tax is recognized in other comprehensive income or equity.
- B. The current income tax expense is calculated on the basis of the tax laws enacted or substantively enacted at the balance sheet date in the countries where the Company and its subsidiaries operate and generate taxable income. Management periodically evaluates positions taken in tax returns with respect to situations in accordance with applicable tax regulations. It establishes provisions where appropriate based on the amounts expected to be paid to the tax authorities. An additional tax is levied on the unappropriated retained earnings and is recorded as income tax expense in the year the stockholders resolve to

retain the earnings.

- C. Deferred tax is recognized, using the balance sheet liability method, on temporary differences arising between the tax bases of assets and liabilities and their carrying amounts in the consolidated balance sheet. However, the deferred tax is not accounted for if it arises from initial recognition of goodwill or of an asset or liability in a transaction other than a business combination that at the time of the transaction affects neither accounting nor taxable profit or loss. Deferred tax is provided on temporary differences arising on investments in subsidiaries and associates, except where the timing of the reversal of the temporary difference is controlled by the Group and it is probable that the temporary difference will not reverse in the foreseeable future. Deferred tax is determined using tax rates (and laws) that have been enacted or substantially enacted by the balance sheet date and are expected to apply when the related deferred tax asset is realized or the deferred tax liability is settled.
- D. Deferred tax assets are recognized only to the extent that it is probable that future taxable profit will be available against which the temporary differences can be utilized. At each balance sheet date, unrecognized and recognized deferred tax assets are reassessed.
- E. Current income tax assets and liabilities are offset and the net amount reported in the balance sheet when there is a legally enforceable right to offset the recognized amounts and there is an intention to settle on a net basis or realize the asset and settle the liability simultaneously. Deferred tax assets and liabilities are offset on the balance sheet when the entity has the legally enforceable right to offset current tax assets against current tax liabilities and they are levied by the same taxation authority on either the same entity or different entities that intend to settle on a net basis or realize the asset and settle the liability simultaneously.
- F. A deferred tax asset shall be recognized for the carryforward of unused tax credits resulting from acquisitions of equipment or technology and research and development expenditures to the extent that it is possible that future taxable profit will be available against which the unused tax credits can be utilized.
- (30) Share Capital

Ordinary shares are classified as equity. Incremental costs directly attributable to the issue of new shares or stock options are shown in equity as a deduction from the proceeds.

(31) <u>Dividends</u>

Dividends are recorded in the Company's financial statements in the period in which they are approved by the Board of Directors. Cash dividends are recorded as Other payables; stock dividends are recorded as stock dividends to be distributed and are reclassified to ordinary shares on the effective date of new shares issuance.

- (32) <u>Revenue recognition</u>
 - A. Sales of goods
 - (A) The Group manufactures and sells industrial computer-related products. Sales are recognized when control of the products has transferred, being when the products are delivered to the customers, the customers have full discretion over the channel and price to sell the products, and there is no unfulfilled obligation that could affect the customers' acceptance of the products. Delivery occurs when the products have been shipped to the specific location, the risks of obsolescence and loss have been transferred to the customers, and either the customers have accepted the products in accordance with the sales contract, or the Group has objective evidence that all criteria for acceptance have been satisfied.

- (B) The sales revenue of industrial computer-related products is recognized according to the quantity of goods purchased by the customer and the price agreed upon after the quotation of the product item. The terms of collection for sales transactions are agreed upon in accordance with the generally accepted commercial transaction terms.
- (C) The Group's obligation to provide a refund for faulty products under the standard warranty terms is recognized as a provision.
- (D) A receivable is recognized when the goods are delivered as this is the point in time that the consideration is unconditional because only the passage of time is required before the payment is due.
- B. Revenue from Labor Services

Revenue from labor services comes from product development and provision of extended warranty and maintenance services. When the transaction results of labor services can be reliably estimated, revenues are recognized based on the level of labor provided.

C. Incremental costs of obtaining a contract

Given that the contractual period lasts less than one year, the Group recognizes the incremental costs of obtaining a contract as an expense when incurred although the Group expects to recover those costs.

(33) Government grants

Government grants are recognized at their fair value only when there is reasonable assurance that the Group will comply with any conditions attached to the grants and the grants will be received. Government grants are recognized in profit or loss on a systematic basis over the periods in which the Group recognizes expenses for the related costs for which the grants are intended to compensate.

(34) Operating segments

Operating segments are reported in a manner consistent with the internal reporting provided to the Chief Operating Decision-Maker. The Group's Chief Operating Decision-Maker, who is responsible for allocating resources and assessing performance of the operating segments, has been identified as the Board of Directors that makes strategic decisions.

5. <u>CRITICAL ACCOUNTING JUDGEMENTS, ESTIMATES AND KEY SOURCES OF</u>

ASSUMPTION UNCERTAINTY

The preparation of these consolidated financial statements requires management to make critical judgements in applying the Group's accounting policies and make critical assumptions and estimates concerning future events. Assumptions and estimates may differ from the actual results and are continually evaluated and adjusted based on historical experience and other factors. Such assumptions and estimates have a significant risk of causing a material adjustment to the carrying amounts of assets and liabilities within the next financial year; and the related information is addressed below.

(1) <u>Critical judgements in applying the Company's accounting policies</u>

None.

(2) <u>Critical accounting estimates and assumptions</u>

Evaluation of inventories

As inventories are stated at the lower of cost and net realizable value, the Group must determine the net realizable value of inventories on balance sheet date using judgements and

estimates. Due to the rapid technology innovation, the Group evaluates the amounts of normal inventory consumption, obsolete inventories or inventories without market selling value on balance sheet date, and writes down the cost of inventories to the net realizable value. Such an evaluation of inventories is principally based on the demand for the products within the specified period in the future. Therefore, there might be material changes to the evaluation. As of December 31, 2022, the carrying amount of inventories was \$1,927,008.

6. DETAILS OF SIGNIFICANT ACCOUNTS

(1) Cash and cash equivalents

	December 31, 2022			ember 31, 2021
Cash on hand and petty cash	\$	799	\$	649
Checking accounts and demand deposits		542,185		759,726
Time deposits		488,637		17,386
Cash equivalents - Bonds with repurchase				
agreement		-		166,110
	\$	1,031,621	\$	943,871

A. The Group transacts with a variety of financial institutions all with high credit quality to disperse credit risk, so it expects that the probability of counterparty default is remote.

B. Except for the cash and cash equivalents pledged to others as shown in Note 8 that was transferred to 'financial assets at amortized cost', the Group has no cash and cash equivalents pledged to others.

(2) <u>Notes and accounts receivable (including related parties)</u>

	Decer	mber 31, 2022	December 31, 2021		
Notes receivable		17,620	\$	19,898	
Less: Loss allowance		-		-	
	\$	17,620	\$	19,898	
Accounts receivable (including related parties)	\$	748,140	\$	750,439	
Less: Loss allowance	(2,888)	(4,840)	
	\$	745,252	\$	745,599	

A. Information relating to the ageing analysis of accounts receivable that were past due is provided in Note 12(2).

B. As of December 31, 2022 and 2021, notes and accounts receivable were all from contracts with customers. And as of January 1, 2021, the balance of receivables from contracts with customers amounted to \$730,852.

C. The Group does not hold financial assets as security for accounts receivable.

D. Information relating to credit risk is provided in Note 12(2).

(3) <u>Inventories</u>

(4)

		December 31, 2022 Allowance for							
				ion loss and					
				n obsolete					
		9		ow-moving	P				
		Cost	invent			ook value			
Raw materials	\$	672,892	(\$	57,237)	\$	615,655			
Work in progress		284,657		-		284,657			
Semi-finished goods		39,091	(6,096)		32,995			
Finished goods		206,949	(5,091)		201,858			
Merchandise inventory		763,013	(12,394)		750,619			
Inventories in transit		41,224		-	_	41,224			
Total	\$	2,007,826	(\$	80,818)	\$	1,927,008			
	December 31, 2021								
		Allowance for							
				ion loss and	-				
				n obsolete					
				ow-moving					
		Cost	invent	ories	B	ook value			
Raw materials	\$	585,388	(\$	38,954)	\$	546,434			
Work in progress		184,619		-		184,619			
Semi-finished goods		28,422	(3,187)		25,235			
Finished goods		133,817	(5,687)		128,130			
Merchandise inventory		602,576	(13,825)		588,751			
Inventories in transit		38,315		-		38,315			
Total	\$	1,573,137	(\$	61,653)	\$	1,511,484			

Relevant expenses of inventories recognized as operating costs for the years ended December 31, 2022 and 2021 are as follows:

	Years ended December 31,						
		2022		2021			
Cost of revenue	\$	4,351,972	\$	3,347,365			
Loss on market value decline and obsolete and slow-moving inventories		36,043		21,246			
Total	\$	4,388,015	\$	3,368,611			
The Group has no inventories pledged to others.							
Investments accounted for using equity method							
	Dece	mber 31 2022	Dece	ember 31, 2021			

	Decen	nber 31, 2022	December 31, 2021		
Uni-Innovate Technology Co., Ltd. (UNI)	\$	17,023	\$	20,982	
A. Share of loss of associates accounted for	using the e	1 1			
		Years ended	December 31,		
		2022		2021	
		-			

B. For the years ended December 31, 2022 and 2021, the Group had unrealized profit from sales from downstream transactions with affiliates at \$234 and \$20, respectively.

(5) <u>Property, plant and equipment</u>

	Land	Buildings	Machinery	Testing equipment	Others	Total
At January 1, 2022						
Cost	\$1,099,055	\$501,676	\$147,924	\$ 57,356	\$273,495	\$2,079,506
Accumulated		(45 420)	(121.207)	(12 705)	(100.520)	(400.041)
depreciation	- ¢1.000.055	(45,430)	(131,287)	(42,795)	(189,529)	<u>(409,041)</u>
2022	\$1,099,055	\$456,246	\$ 16,637	\$ 14,561	\$ 83,966	\$1,670,465
2022	¢1.000.055	¢456 046	¢ 16 (27	¢ 145(1	\$ 83,966	¢1 (70 4(5
Opening net book amount Additions	\$1,099,055	\$456,246	\$ 16,637 1,511	\$ 14,561 1,407	\$ 83,900 145,756	\$1,670,465 148,674
Disposals (Cost)	-	-	(2,845)	(646)	(5,911)	(9,402)
Disposals (Accumulated	-	-	(2,845)	(040)	(5,911)	(9,402)
depreciation)	-	-	2,814	646	5,862	9,322
Reclassifications (Cost)	-	-	-	-	(2,000)	(2,000)
Depreciation	-	(14,658)	(9,989)	(5,675)	(23,618)	(53,940)
Net exchange differences	7,436	2,336	79	1	2,584	12,436
Closing net book amount	\$1,106,491	\$443,924	\$ 8,207	\$ 10,294	\$206,639	\$1,775,555
At December 31, 2022						
Cost	\$1,106,491	\$504,845	\$147,518	\$ 58,120	\$417,391	\$2,234,365
Accumulated						
depreciation		(60,921)	(139,311)	(47,826)	(210,752)	(458,810)
	\$1,106,491	\$443,924	\$ 8,207	\$ 10,294	\$206,639	\$1,775,555
	Land	Buildings	Machinery	Testing equipment	Others	Total
At January 1, 2021						
Cost Accumulated	\$ 605,216	\$ 447,222	\$ 151,303	\$ 53,774	\$ 258,390	\$ 1,515,905
depreciation		(36,089)	(129,625)	(39,194)	(166,588)	(371,496)
	\$ 605,216	\$ 411,133	\$ 21,678	\$ 14,580	\$ 91,802	\$ 1,144,409
2021	······					i
	¢ (05.21(¢ 411 122	¢ 21 (79	¢ 14.590	\$ 91,802	¢ 1 144 400
Opening net book amount		\$ 411,133	\$ 21,678	\$ 14,580		\$ 1,144,409
Additions	495,782	55,282	860	3,621	29,059	584,604
Disposals (Cost) Disposals (Accumulated	-	-	(8,241)	(2,088)	(3,440)	(13,769)
depreciation)	-	-	8,241	2,088	3,200	13,529
Reclassifications (Cost)	-	-	4,248	2,050	(7,191)	(893)
Depreciation	-	(9,538)	(10,119)	(5,689)	(27,516)	(52,862)
Net exchange differences	(1,943)	(631)	(30)	(1)	(1,948)	(4,553)
Closing net book amount	\$ 1,099,055	\$ 456,246	\$ 16,637	\$ 14,561	\$ 83,966	\$ 1,670,465
	+ -,,	<u> </u>	+ - 0,000	+,	+,	+ - , 0 , 0 , 1 0 0
At December 31, 2021						
Cost	\$ 1,099,055	\$ 501,676	\$ 147,924	\$ 57,356	\$ 273,495	\$ 2,079,506
Accumulated			(121.007)		(100 700)	(400.041)
depreciation		(45,430)	(131,287)	(42,795)	(189,529)	(409,041)
Δ The Group has	\$ 1,099,055	\$ 456,246	\$ 16,637	\$ 14,561	\$ 83,966	\$ 1,670,465

- A. The Group has no interest capitalised to property, plant and equipment.
- B. Property, plant and equipment not a significant component.
- C. Information about the property, plant and equipment that were pledged to others as collateral is provided in Note 8.

(6) <u>Leasing arrangements – lessee</u>

- A. The Group leases various assets including land, buildings, machinery and equipment, office equipment, and other equipment. Rental contracts are typically made for periods of 1 to 5 years. Lease terms are negotiated on an individual basis and contain a wide range of different terms and conditions. The lease agreements do not impose covenants, but leased assets may not be used as security for borrowing purposes.
- B. The carrying amount of right-of-use assets and the depreciation charge are as follows:

	December 31, 2022			December 31, 2021		
	Carrying	g amount	Carrying amount			
Buildings	\$	188,011	\$	125,767		
Vehicles		2,285		1,970		
	\$	190,296	\$	127,737		
	Years	ended	Years ended			
	Decembe	r 31, 2022	December 31, 2021			
	Depreciation charge		Deprec	iation charge		
Buildings	\$	43,478	\$	39,120		
Vehicles		1,149		1,236		
	\$	44,627	\$	40,356		

C. For the years ended December 31, 2022 and 2021, the additions to right-of-use assets were \$98,073 and \$77,617.

D. The information on profit and loss accounts relating to lease contracts is as follows:

	Ye			Years ended	
Items affecting profit or loss	Dece	mber 31, 2022	Dece	mber 31, 2021	
Interest expense on lease liabilities	\$	3,078	\$	2,355	
Expense on short-term lease contracts		3,750		5,142	
E E = the 2022 and 2021 the Course is total	1.			φ 40 205 · · · · 1	

E. For the 2022 and 2021, the Group's total cash outflow for leases was \$49,205and \$48,589.

(7) <u>Leasing arrangements-lessor</u>

- A. The Group leases various assets including land and buildings. Rental contracts are typically made for periods of 2 years. Lease terms are negotiated on an individual basis and contain a wide range of different terms and conditions.
- B. For the years ended December 31, 2022 and 2021, the Group recognized rent income in the amounts of \$3,448 and \$3,448, respectively, based on the operating lease agreement, which does not include variable lease payments.
- C. The maturity analysis of the lease payments under the operating leases is as follows:

5	5	1 5	December 31, 2022		December 31, 202			
2022			\$	-	\$	1,827		
2023				1,764		-		
2024				1,764		-		
			\$	3,528	\$	1,827		

(8) <u>Investment property</u>

		Land	Buildings		Total	
At January 1, 2022						
Cost	\$	33,273	\$	15,850	\$	49,123
Accumulated depreciation			(10,644)	(10,644)
	\$	33,273	\$	5,206	\$	38,479
2022						
Opening net book amount	\$	33,273	\$	5,206	\$	38,479
Depreciation		-	(496)	(496)
Closing net book amount	\$	33,273	\$	4,710	\$	37,983
At December 31, 2022						
Cost	\$	33,273	\$	15,850	\$	49,123
Accumulated depreciation		-	(11,140)	(11,140)
	\$	33,273	\$	15,850	\$	49,123
		Land		Buildings		Total
At January 1, 2021						
Cost	\$	68,273	\$	40,258	\$	108,531
Accumulated depreciation			(23,338)	(23,338)
	\$	68,273	\$	16,920	\$	85,193
2021						
Opening net book amount	\$	68,273	\$	16,920	\$	85,193
Disposals (Cost)	(35,000)	(24,408)	(59,408)
Disposals (Accumulated depreciation)		-		13,235		13,235
Depreciation		-		541)		541)
Closing net book amount	\$	33,273	\$	5,206	\$	38,479
At December 31, 2021						
Cost	\$	33,273	\$	15,850	\$	49,123
Accumulated depreciation		-	(10,644)	_(10,644)
	\$	33,273	\$	5,206	\$	38,479

A. Rental income and direct operating expenses of investment property:

		er 31,			
		2022	2021		
Rental income from investment property	\$	3,448	\$	3,448	
Direct operating expenses arising from investment property that generated					
rental income	\$	626	\$	618	
Direct operating expenses arising from investment property that did not generate					
rental income	\$	29	\$	80	

- B. The fair value of the investment property held by the Group was \$119,352 and \$121,041 as of December 31, 2022 and 2021, respectively, which was based on the transaction prices of similar properties in the same area.
- C. No investment property was pledged to others.
- (9) Intangible assets

Tra	demark	Computer software			Others		Total
\$	771	\$ 96,973	\$	77,920	\$	55,463	\$ 231,127
							,
(326)	(74,549)	(9,596)	(31,887)	(116,358)
\$	445	\$ 22,424	\$	68,324	\$	23,576	\$ 114,769
\$	445	\$ 22,424	\$	68,324	\$	23,576	\$ 114,769
	280	20,989		-		137	21,406
(55)	(15,392)		-	(5,352)	(20,799)
		99	<u> </u>			1,743	1,842
¢		¢ 20 120	Φ	(0.224	¢	20.104	• 117 • 1 •
	670	\$ 28,120		68,324		20,104	<u>\$ 117,218</u>
	1 0 5 1	¢110.000	¢			(0.1.()	• • • • • • • •
\$	1,051	\$118,808	\$	77,920	\$	60,166	\$ 257,945
(381)	(90,688)	(9,596)	(40,062)	(140,727)
\$			\$		\$		\$ 117,218
	\$ \$	$(326) \\ \underline{\$} 445 \\ 280 \\ (55) \\ \underline{-} \\ \underline{\$} 670 \\ \\ 8 670 \\ \\ 1 \\ 1 \\ 1 \\ 1 \\ 1 \\ 1 \\ 1 \\ 1 \\ 1 \\ $	Trademark software \$ 771 \$ 96,973 (326) (74,549) \$ 445 \$ 22,424 \$ 445 \$ 22,424 \$ 445 \$ 22,424 \$ 20,989 (55) (15,392) _ _ 99 \$ 670 \$ 28,120 \$ 1,051 \$118,808 (381) (90,688)	Trademark software Get \$ 771 \$ 96,973 \$ (326) $(74,549)$ ($\underline{\$}$ 445 $\underline{\$}$ 22,424 $\underline{\$}$ \$ 445 $\underline{\$}$ 22,424 $\underline{\$}$ $\underline{\$}$ 445 $\underline{\$}$ 22,424 $\underline{\$}$ $\underline{\$}$ 445 $\underline{\$}$ 22,424 $\underline{\$}$ $\underline{\$}$ 280 20,989 ((55) $(15,392)$ $\underline{- 999}$ $\underline{- 999}$ $\underline{- 999}$ $\underline{\$$ $\underline{- 999}$ $\underline{\$$ $\underline{\$$ $1,051$ $\underline{\$118,808}$ $\underline{\$}$ (381) $(90,688)$ $($ $\$$	TrademarksoftwareGoodwill\$771\$ 96,973\$ 77,920 (326) $(74,549)$ $(9,596)$ $\underline{$}$ 445 $\underline{$}22,424$ $\underline{$}68,324$ \$445 $\underline{$}22,424$ $\underline{$}68,324$ \$445 $\underline{$}22,424$ $\underline{$}68,324$ (55) $(15,392)$ - $-$ 99- $\underline{$}670$ $\underline{$}28,120$ $\underline{$}68,324$ \$ $1,051$ $\$118,808$ $\$77,920$ (381) $(90,688)$ $(9,596)$	Trademark software Goodwill \$ 771 \$ 96,973 \$ 77,920 \$ (326) ($74,549$) ($9,596$) (\$ 445 \$ 22,424 \$ 68,324 \$ \$ 445 \$ 22,424 \$ 68,324 \$ \$ 445 \$ 22,424 \$ 68,324 \$ \$ 445 \$ 22,424 \$ 68,324 \$ (55) ($15,392$) - (_ _ 99 _ _ _ _ 99 _ _ \$ 1,051 \$118,808 77,920 \$ (381) (90,688) (9,596) (_	TrademarksoftwareGoodwillOthers\$771\$ 96,973\$77,920\$55,463 (326) $(74,549)$ $(9,596)$ $(31,887)$ \$445\$ 22,424\$68,324\$23,576\$445\$ 22,424\$68,324\$23,576\$28020,989-137(55) $(15,392)$ - $(5,352)$ 99-1,743\$670\$ 28,120\$68,324\$20,104\$1,051\$118,808\$77,920\$60,166 (381) $(90,688)$ $(9,596)$ $(40,062)$

	Computer									
	Trade	emark	S	oftware	G	loodwill		Others		Total
At January 1, 2021 Cost Accumulated	\$	291	\$	78,559	\$	77,920	\$	56,659	\$	213,429
Amortization	(291)	(62,406)	(9,596)	(27,422)	(99,715)
7 milortization	\$		\$	16,153	\$	68,324	\$	29,237	\$	113,714
2021 Opening net book	<u> </u>		<u> </u>	10,100	<u> </u>		<u> </u>			
amount	\$	-	\$	16,153	\$	68,324	\$	29,237	\$	113,714
Additions		480		17,734		-		-		18,214
Reclassifications		-		893		-		-		893
Amortization	(35)	(12,336)		-	(5,123)	(17,494)
Net exchange differences		_	(20)		-	(538)	(558)
Closing net book amount	\$	445	\$	22,424	\$	68,324	\$	23,576	\$	114,769
At December 31, 2021										
Cost Accumulated	\$	771	\$	96,973	\$	77,920	\$	55,463	\$	231,127
Amortization	(326)	(74,549)	(9,596)	(31,887)	(116,358)
	\$	445	\$	22,424	\$	68,324	\$	23,576	\$	114,769

A. For the 2022 and 2021, the Group has no interest capitalised to intangible assets.

B. Goodwill is allocated to the Group's cash-generating units identified by the operations department:

-	Decen	nber 31, 2022	Decen	nber 31, 2021
America	\$	52,425	\$	52,425
Europe		10,000		10,000
Taiwan		5,899		5,899
	\$	68,324	\$	68,324

C. The details of the amortization charges of intangible assets are as follows:

	Years ended December 31,					
	2022			2021		
Operating costs	\$	372	\$	490		
Selling expenses		1,469		4,493		
General and administrative expenses		14,143		8,147		
Research and development expenses		4,815	<u> </u>	4,364		
	\$	20,799	\$	17,494		

_ .

D. Information about the impairment of intangible assets is provided in Note 6(10).

(10) Impairment on non-financial assets

The recoverable amount is assessed on the basis of the use value, and the use value is calculated on the basis of the pre-tax cash flow forecast of the Group's five-year financial budget. The main assumptions used to calculate the use vale are as follows:

.

	Ame	America				
	December 31, 2022	December 31, 2021				
Gross margin	17.91%	20.10%				
Growth rate	10.00%	10.00%				
Discount rate	4.00%	4.25%				
	Eur	rope				
	December 31, 2022	December 31, 2021				
Gross margin	27.93%	33.44%				
Growth rate	17.12%	11.39%				
Discount rate						

The Group determines the budgetary gross margin based on previous year's performance and expectations for market development. The weighted average growth rate used is consistent with the industry forecast. The discount rate used is the pre-tax ratio and reflects the specific risks of the relevant operating departments.

(11) <u>Short-term borrowings</u>

Type of borrowings	December 31, 2022	Interest rate range	Collateral	
Bank borrowings				
Credit borrowings	\$ 635,300	1.17%~1.725%	None	
Turne flammer	December 31,	Interest rate	Calletand	
Type of borrowings	2021	range	Collateral	
Bank borrowings				
Credit borrowings	\$ 374,000	$0.71\% \sim 0.80\%$	None	

Interest expense recognized in profit or loss amounted to \$5,489 and \$668 for the years ended December 31, 2022 and 2021, respectively.

(12) Accounts payable

	December 31, 2022			nber 31, 2021
Accounts payable	\$	685,080	\$	826,000
Estimated accounts payable	602			2,310
	\$	685,682	\$	828,310

(13) Other payables

	Decei	mber 31, 2022	Dece	mber 31, 2021
Salaries and bonus payable		251,374	\$	252,570
Accrued employees' compensation and directors'				
remuneration		59,089		50,278
Payable to equipment suppliers		18,538		8,962
Others		100,954		107,638
	\$	429,955	\$	419,448

(14) Bonds payable

	Decembe	er 31, 2022	Decemb	er 31, 2021
Bonds payable	\$	-	\$	-
Less: Discount on bonds payable		-		-
Less: Long-term liabilities, current portion		-		-
	\$	_	\$	_

- A. Domestic unsecured conversion of corporate bonds issued by the Company
 - (A) Issuance conditions for the first unsecured conversion of corporate bonds in the Company are as follows:
 - i. The Company is approved by the relevant authorities to raise and issue the first unsecured conversion company debt (referred to as "This conversion company debt"), the total issue of \$420,000, at the coupon rate of 0%, for an issuance period of 5 years, circulation period from December 13, 2016 to December 13, 2021. When this conversion company debt expires, it will be repaid in cash in the denomination of the bond. This conversion company debt has been listed for trading at the Securities Counter Trading Center as of December 13, 2016.
 - ii. Unless (1) the period for suspension of transfer registration of common stock required by laws, (2) 15 business days prior to the date for suspension of transfer registration of allocated dividends requested by the Company, the date for suspension of transfer registration of cash dividends or the date for suspension of transfer registration of cash capital increase until the record date for allocation of rights, and (3) from the date of capital decrease until the day prior to the trading of stock swapped upon capital decrease, the bond holders may apply to the Taiwan Depository & Clearing Corporation (TDCC) (hereinafter referred to as the "Depository Corporation") who would then notify the Company's stock agent to convert the Bond into the Company's common shares pursuant to the Regulations at any time one month after the issuance (January 14 2017) and throughout the duration (until December 13, 2021) of the bond.
 - iii. The conversion price of this conversion company debt shall be determined according to the pricing model stipulated in the conversion method, and the conversion price shall be adjusted in the event of the anti-dilution clause of the company in accordance with the pricing model stipulated in the conversion method.
 - iv. The bondholders must use as base dates (December 13, 2018) and (December 13, 2019) two and three years to expiry respectively, to sell the convertible corporate bond. On the base dates the Company is required to buy back the

converted corporate bonds held by the Company at 102.01% and 103.0301% respectively, of the bonds.

- From the day following the 3rd month of issuance (March 14 2017) of the v. bonds until 40 days prior to expiration of the duration, if the closing price of the Company's common shares at Taipei Exchange exceeds the current conversion price by more than 30% for 30 consecutive business days, the Company may send the "Notice of Call" to be matured in 30 days (the time limit shall commence from the Company's service date, and the record date of the call shall be the date when the time limit expires, and the conversion suspension period for the corporate bonds should not fall in the time limit) to the bond holders (those referred to the roster of creditors within five business days prior to the service date of the Notice of Call, while the investors who acquire the bonds through exchange or due to other causes subsequently, if any, shall be notified by public notice) via registered mail within 30 business days. Meanwhile, the Company shall ask Taipei Exchange in writing to post a public announcement, and shall call the corporate bonds held by the bond holders at the face value in cash within five (5) business days upon the record date.
- vi. In accordance with the conversion scheme, all debts of the Company recovered (including by the Securities Counter Trading Centre), repaid or converted will be cancelled, and all rights and obligations that are still attached to this conversion company's debt will also be eliminated and no longer issued.
- (B) Since August 9, 2021, the Company's cash dividend ex-dividend, the conversion price has been recalculated according to the provisions of this bond issuance and conversion, from \$45.2 to \$43.1.
- (C) As of the maturity date of the bonds on December 13, 2021, the Company's debt denomination of \$2,300 that had not been converted, and it was repaid in cash on December 24, 2021.
- B. When issuing convertible corporate bonds, the Company shall, in accordance with the provisions of international Accounting standard 32nd "Financial instruments: expression", separate the right of conversion of the nature of equity from the constituent elements of each liability, and account for the "capital reserve-equity" \$24,360. The other embedded buying and selling rights, according to IAS 39 "Financial instruments: recognition and measurement" provisions, because it is not closely related to the economic characteristics and risks of the main contract debt commodities. The effective interest rate for the separation of COR contractual obligations is 0.141%.
- (15) Long-term borrowings (December 31, 2022: None.)

Type of borrowings	Borrowing period and repayment term	Interest rate	Collateral		ecember 1, 2021
Long-term bank					
borrowings					
Bank secured loan	Borrowing period is from September 1, 2021 to September 1, 2026; Principal and interest paid on a monthly basis	2.43%	Land, House and building	\$	55,017
Less: Long-term				(1 411)
liabilities, current portion				(1,411)
				\$	53,606

(16) Pensions

A. (A)The Company has a defined benefit pension plan in accordance with the Labor Standards Law, covering all regular employees' service years prior to the enforcement of the Labor Pension Act on July 1, 2005 and service years thereafter of employees who chose to continue to be subject to the pension mechanism under the Law. Under the defined benefit pension plan, two units are accrued for each year of service for the first 15 years and one unit for each additional year thereafter, subject to a maximum of 45 units. Pension benefits are based on the number of units accrued and the average monthly salaries and wages of the last 6 months prior to retirement. The Company contributes monthly an amount equal to 2% of the employees' monthly salaries and wages to the retirement fund deposited with Bank of Taiwan, the trustee, under the name of the independent retirement fund committee. Also, the Company would assess the balance in the aforementioned labor pension reserve account by the end of December 31, every year. If the account balance is insufficient to pay the pension calculated by the aforementioned method to the employees expected to qualify for retirement in the following year, the Company will make contributions to cover the deficit by next March.

	Decem	ber 31, 2022	December 31, 2021		
Present value of defined benefit					
obligations	(\$	93,732)	(\$	111,132)	
Fair value of plan assets	_	52,219		55,583	
Net defined benefit liability	(\$	41,513)	(\$	55,549)	

(B) The amounts recognized in the balance sheet are as follows:

(C)	Movements	in net defined	benefit liabilities	are as follows:
-----	-----------	----------------	---------------------	-----------------

	Present value of defined benefit obligations		Fair value of plan assets		Net defined benefit liability		
Year ended December 31, 2022							
Balance at January 1	(\$	111,132)	\$	55,583	(\$	55,549)	
Current service cost	(998)		-	(998)	
Interest (expense) income	(652)		317	(335)	
	(112,782)		55,900	(56,882)	
Remeasurements:						<u> </u>	
Change in financial							
assumptions		13,306		-		13,306	
Experience adjustments	(3,440)		4,337		897	
		9,866		4,337		14,203	
Pension fund contribution		-		1,560		1,560	
Paid pension		9,578	(9,578)		-	
Net exchange differences	(394)		-	(394)	
Balance at December 31	(\$	93,732)	\$	52,219	(\$	41,513)	

	Present value of defined benefit obligations		Fair value of plan assets		Net defined benefit liability		
Year ended December 31, 2021							
Balance at January 1	(\$	108,661)	\$	55,574	(\$	53,087)	
Current service cost	(1,795)		-	(1,795)	
Interest (expense) income	(618)		172	(446)	
	(111,074)		55,746	(55,328)	
Remeasurements:							
Change in demographic assumptions Change in financial		714		-		714	
assumptions		2,319		-		2,319	
Experience adjustments	(8,988)		825	(8,163)	
	(5,955)		825	(5,130)	
Pension fund contribution		-		1,528		1,528	
Paid pension		4,879	(2,516)		2,363	
Net exchange differences		1,018		-		1,018	
Balance at December 31	(\$	111,132)	\$	55,583	(\$	55,549)	

(D) The Bank of Taiwan was commissioned to manage the Fund of the Company's defined benefit pension plan in accordance with the Fund's annual investment and utilization plan and the "Regulations for Revenues, Expenditures, Safeguard and Utilization of the Labor Retirement Fund" (Article 6: The scope of utilization for the Fund includes deposit in domestic or foreign financial institutions, investment in domestic or foreign listed, over-the-counter, or private placement equity securities, investment in domestic or foreign real estate securitization products, etc.). With regard to the utilization of the Fund, its minimum earnings in the annual distributions on the final financial statements shall be no less than the earnings attainable from the amounts accrued from two-year time deposits with the interest rates offered by local banks. If the earnings is less than aforementioned rates, government shall make payment for the deficit after being authorized by the Regulator. The Company has no right to participate in managing and operating that fund and hence the Company is unable to disclose the classification of plan asset fair value in accordance with IAS 19 paragraph 142. The composition of fair value of plan assets as of December 31, 2022 and 2021 is given in the Annual Labor Retirement Fund Utilization Report announced by the government.

(E) The principal actuarial assumptions used were as follows:

	Y ears ended December 51,						
	2022	2021					
Discount rate	1.61%	0.57%					
Future salary increases	3.00%	3.00%					
	1 1						

Assumptions regarding future mortality experience are set based on the 5th Taiwan Standard Ordinary Experience Mortality Table.

Because the main actuarial assumption changed, the present value of defined benefit obligation is affected. The analysis was as follows:

						Future salary			
		Discou	nt ra	ite	increases				
	Increase		Decrease		Increase		D	ecrease	
	(0.5%	().5%	(0.5%		0.5%	
December 31, 2022 Effect on present value of									
defined benefit obligation	(\$	4,874)	\$	5,252	\$	5,153	(\$	4,833)	
December 31, 2021 Effect on present value of	(4		<u>ф</u>	(722	<u>ф</u>		(0		
defined benefit obligation	(\$	6,228)	\$	6,733	\$	6,535	(\$	6,115)	

The sensitivity analysis above is based on other conditions that are unchanged but only one assumption is changed. In practice, more than one assumption may change all at once. The method of analysing sensitivity and the method of calculating net pension liability in the balance sheet are the same.

The method and assumptions used for the preparation of sensitivity analysis during 2022 and 2021 are the same.

- (F) Expected contributions to the defined benefit pension plans of the Company for the year ending December 31, 2023 amounts to \$2,735.
- (G) As of December 31, 2022, the weighted average duration of the defined benefit retirement plan is 12 years. The analysis of timing of the future pension payment was as follows:

Within 1 year	\$ 60,737
1 - 2 Years	5,831
3 - 4 Years	6,921
More than 5 years	 3,686
	\$ 77,175

- B. (A)Effective July 1, 2005, the Company have established a defined contribution pension plan (the "New Plan") under the Labor Pension Act (the "Act"), covering all regular employees with R.O.C. nationality. Under the New Plan, the Company contributes monthly an amount based on 6% of the employees' monthly salaries and wages to the employees' individual pension accounts at the Bureau of Labor Insurance. The benefits accrued are paid monthly or in lump sum upon termination of employment.
 - (B) The Company's Mainland China subsidiaries have a defined contribution plan. Monthly contributions to an independent fund administered by the government in accordance with the pension regulations in the People's Republic of China (PRC) are based on certain percentage of employees' monthly salaries and wages. Other than the monthly contributions, the Group has no further obligations.
 - (C) The pension costs under the defined contribution pension plans of the Group for the years ended December 31, 2022 and 2021 were \$33,413 and \$27,503, respectively.
- (17) Share-based payment
 - A. For the years ended December 31, 2022 and 2021, the Company's share-based payment arrangements were as follows:

		Quantity granted	Contract	Vesting
Type of arrangement	Grant date	(in thousands)	period	conditions
Employee stock	August 19,	1,500	6 Years	2 to 5 years'
options	2015			service
Employee stock	April 12,	1,600	5 Years	2 to 4 years
options	2018			of service
Employee stock	October 29,	4,300	6 Years	2 to 5 years'
options	2020			service

The share-based payment arrangements above are all settled by equity.

B. Details of the share-based payment arrangements are as follows:

	Years ended December 31,		
	2021		
		Weighted	
		average	
	No. of exercise		
	options (in	price (in	
	thousands)	dollars)	
Options outstanding at beginning of the year, (2015 Issuing) Stock options waived in the current	245	\$ 19.30	
period	-	-	
Options exercised	(245)	19.18	
Options outstanding at end of the year	-		
Options exercisable at end of the year	-		

	Years ended December 31,						
	20	22	20	21			
		Weighted		Weighted			
	No. of options (in thousands)	average exercise price (in dollars)	No. of options (in thousands)	average exercise price (in dollars)			
Options outstanding at beginning of the year, (2018 Issuing)	977	\$ 43.80	1,312	\$ 45.90			
Stock options waived in the current period	-	-	-	-			
Options exercised	(622)	42.61	(335)	45.32			
Options outstanding at end of the year	355	41.70	977	43.80			
Options exercisable at end of the year	355	41.70	545	43.80			

	Years ended December 31,						
		202	22	2021			
			Weighted		Ι	Veighted	
			average			average	
	N	No. of	exercise	No. of		exercise	
	opt	ions (in	price (in	options (in]	price (in	
	tho	usands)	dollars)	thousands)	dollars)		
Options outstanding at beginning of the year, (2020 Issuing)		4,300	48.40	4,300	\$	50.80	
Stock options waived in the current period	(180)	-	-		-	
Options exercised	(557)	46.10			-	
Options outstanding at end of the year		3,563	46.10			-	
Options exercisable at end of the year		1,091	46.10	4,300		48.40	

- C. Average price of Stock options exercised in 2022 and 2021 were \$56.89 and \$52.68 respectively.
- D. The expiry date and exercise price of stock options outstanding at balance sheet date are as follows:

		December	r 31, 2022	December	r 31, 2021	
Issue date approved Expiry date		No. of shares (in thousands)	Exercise price (in dollars)	No. of shares (in thousands)	Exercise price (in dollars)	
August 19, 2015	August 18, 2021	-	\$ -	-	-	
April 12, 2018 October 29,	April 11, 2023 October 28,	355	41.70	977	43.80	
2020	2026	3,563	46.10	4,300	48.40	

E. The fair value of stock options granted on grant date is measured using the Black-Scholes option pricing model. Relevant information is as follows:

	1	Stock	Exercise	Expected	Expected		Risk-free	Fair value
Type of	Grant	price (in	price (in	price	option	Expected	interest	per unit (in
arrangement	date	dollars)	dollars)	volatility	life	dividends	rate	dollars)
Employee stock options	April 12, 2018	57.70	57.70	28.13%~ 30.83%	4 Years	0%	0.63%~ 0.69%	12.49~ 15.46
Employee stock options	October 29, 2020	50.80	50.80	20.19%~ 23.7%	5 Years	0%	0.22%~ 0.24%	8.32~ 11.39
_		-						

F. Expenses incurred on share-based payment transactions Relevant information is as follows:

	Years ended	December 31,		
	 2022	2021		
Equity Settled	\$ 11,829	\$	16,023	

- G. As of ex-dividend date August 20, 2022 the Company re-computed the strike prices for employee stock warrants issued in 2018 and 2020 accordingly using the regulated method and adjusted the strike prices respectively, from \$43.8 and \$48.4 to \$41.7 and \$46.1.
- H. As of ex-dividend date August 9, 2021 the Company re-computed the strike prices for employee stock warrants issued in 2018 and 2020 accordingly using the regulated method and adjusted the strike prices respectively, from \$19.3 and \$45.9 to \$19.3 and \$45.9.

(18) Share capital

- A. As of December 31, 2022, the Company's authorized capital was \$1,600,000, consisting of 160,000 thousand ordinary shares, and the paid-in capital was \$910,235. with a par value of \$10 (in dollars) per share, consisting of 91,024 thousand ordinary shares. All proceeds from shares issued have been collected.
- B. Movements in the number of the Company's ordinary shares outstanding are as follows:

		Years ended December 31,					
		2022 (in tho	usands)	2021 (in	thousa	nds)	
At January 1			90,132	83,140		140	
Exercise of employee stock op	otions	1,179				580	
Conversion of convertible b	onds		-		6,	412	
At December 31		91,311			90,	132	
	December 3	31, 2022	De	cember 3	1, 2021		
	Shares		Sh	ares			
	(in thousands)	Amount	(in tho	usands)	Amo	unt	
Exercise of employee stock options (Advance receipts for share capital) Conversion of convertible bonds (Advance receipts	288	\$ 13,079		-	\$	-	
bonds (Advance receipts for share capital) Information about the Conv options is provided in Note		- tible bonds a	nd Exerc	1,650 ise of em		094 stock	

(19) Capital surplus

Pursuant to the R.O.C. Company Act, capital surplus arising from paid-in capital in excess of par value on issuance of common stocks and donations can be used to cover accumulated deficit or to issue new stocks or cash to shareholders in proportion to their share ownership, provided that the Company has no accumulated deficit. Further, the R.O.C. Securities and Exchange Act requires that the amount of capital surplus to be capitalised mentioned above should not exceed 10% of the paid in capital each year. Capital surplus should not be used to cover accumulated deficit unless the legal reserve is insufficient.

		Year ended December 31, 2022										
		с	Convertible change from surp bond Treasury acquisition or from			pital plus 1 gain sposal	Employee stock					
	Share premium		premium	trading	subsi	idiary	of a	ssets	options	C	ther	Total
At January 1												
	\$151,396	\$	284,236	\$1,026	\$	176	\$	2	\$ 96,071	\$	134	\$533,041
Exercise of employee stock options	30,191		-	-		-		-	-		-	30,191
Compensation cost of employee stock options	-		-	-		-		-	11,829		-	11,829
Conversion of convertible bonds	-		58,598	-		-		-	-		-	58,598
Change in Capital Surplus-others	56		-			-		-	-			56
At December 31	\$181,643	\$	342,834	\$1,026	\$	176	\$	2	\$107,900	\$	134	\$633,715

	Share premium	Convertible bond conversion premium	Treasury stock trading	Diff book actua chang acqui disp	nded Dec between value & l equity ge from sition or osal of sidiary	Capi surp from on disp of as	ital lus gain posal	Employee stock options	Stock	Other	Total
At January 1 Exercise of employee	\$135,741	\$ 97,338	\$1,026	\$	176	\$	2	\$80,048	\$16,264	\$ -	\$330,595
stock options Compensation cost of	15,655	-	-		-		-	-	-	-	15,655
employee stock options Conversion right	-	-	-		-		-	16,023	-	-	16,023
expires of convertible bonds Conversion of	-	-	-		-		-	-	(134)	134	-
convertible bonds		186,898			-		-		(16,130)		170,768
At December 31	\$151,396	\$284,236	\$1,026	\$	176	\$	2	\$96,071	\$ -	\$ 134	\$533,041

(20) Retained earnings

- A. When allocating the net income for each fiscal year, the Company shall first offset its losses in previous years and set aside a legal capital reserve at 10% of the profits left over, where such legal reserve amounts to the total authorized capital, this provision will not apply. The Company would set aside or fund another sum as special reserve in accordance with the regulations of the Law or the rules of the Authorities, plus the rest of the and Accumulated Retained Earnings of preceding fiscal year (including the adjustment of undistributed earnings), and the meeting of Board of Directors would draft the Proposal for Distribution, and to authorize the distributable dividends and bonuses in whole or in part may be paid in cash after a resolution has been adopted by a majority vote at a meeting of the Board of Directors attended by two-thirds of the total number of directors, and in addition thereto a report of such distribution shall be submitted to the Shareholders' Meeting. The Company distributing surplus earning in the form of new shares to be issued by the Company in accordance with the preceding paragraphs shall follow the provisions of Article 240 of the Company Law of the Republic of China with a resolution adopted at a meeting of shareholders.
- B. Except for covering accumulated deficit or issuing new stocks or cash to shareholders in proportion to their share ownership, the legal reserve shall not be used for any other purpose. The use of legal reserve for the issuance of stocks or cash to shareholders in proportion to their share ownership is permitted, provided that the distribution of the reserve is limited to the portion in excess of 25% of the Company's paid-in capital.
- C. In accordance with the regulations, the Company shall set aside special reserve from the debit balance on other equity items at the balance sheet date before distributing earnings. When debit balance on other equity items is reversed subsequently, the reversed amount could be included in the distributable earnings.
- D. Details of 2021 earnings appropriation resolved by the Board of Directors on February 25, 2022 and by the shareholders on May 25, 2022. 2020 earnings appropriation resolved by the shareholders on July 28, 2021, respectively are as follows:

	Tears ended December 51,								
		2021				2020			
	Amount	Dividends perAmountshare (in dollars)		Amount		Dividends per share (in dollars)			
Legal reserve	\$ 38,658			\$	30,668				
Special reserve	37,653				12,341				
Cash dividends	275,117	\$	3.05		216,954	\$	2.57		
Total	\$351,428	_		\$	259,963				

Years ended December 31

Details of 2022 earnings appropriation resolved by the Board of Directors on February 23, 2023 are as follows:

	Year ended December 31, 2022				
	Dividends				
	Amount	share (in dollars			
Legal reserve	\$ 61,428				
Reversal of Special reserve	(72,347)				
Cash dividends	229,074	\$	2.50		
Total	\$218,155				

The Company plans to appropriate NT\$91,629,480 from the capital surplus acquired from the amount derived from the issuance of new shares at a premium proposed by the Board of Directors on February 23, 2023. The new common shares issued are 9,162,948 shares with the par value NT\$10, and the dividend distribution is NT\$1 per share based on the shareholding ratio listed on Shareholders' Rosters on the base day. The record date for this capital increase shall be set by the Board of Directors after getting approval from the resolution of shareholder's meeting and from the governmental authority.

(21) Other equity interest

	Year ended December 31,						
		2022	2021				
Financial statements translation differences of foreign operations							
At January 1	(\$	76,627)	(\$	38,975)			
Increase (decrease) in current period		72,347	(37,652)			
At December 31	(\$	4,280)	(\$	76,627)			

(22) Operating revenue

A. Disaggregation of revenue from contracts with customers

The Group derives revenue from the transfer of goods and services over time and at a point in time in the following major product lines:

-	Years ended December 31, 2022								
				Others	Adjustment &				
	Taiwan	USA	Europe	Department	Sales balance	Total			
Originating from transfer at a point in time:									
IOT Products Intelligent Design-in	\$ 2,305,326	\$ 974,557	\$ 139,742	\$ 113,470	(\$ 743,531)	\$ 2,789,564			
Service Products	1,403,503	1,099,363	311,495	55,681	(1,085,157)	1,784,885			
Gaming Products	1,022,826	808,024	66,181	2	(898,798)	998,235			
Others	300,343	647,106	131,333	25,701	(85,313)	1,019,170			
Net sales revenue Originating from the transfer of labor services over time:	5,031,998	3,529,050	648,751	194,854	(2,812,799)	6,591,854			
Other Operating revenue	50,227	10,973	10,087	286	(44,600)	26,973			
Total	\$ 5,082,225	\$ 3,540,023	\$ 658,838	\$ 195,140	(\$ 2,857,399)	\$ 6,618,827			

	Years ended December 31, 2021							
	т [.]		F	Others	Adjustment &	T ()		
Originating from transfer at a point in time:	Taiwan	USA	Europe	Department	Sales balance	Total		
IOT Products	\$1,745,086	\$ 786,252	\$ 124,115	\$ 196,764	(\$ 732,686)	\$2,119,531		
Intelligent Design-in Service Products	1,143,574	1,023,253	216,035	41,804	(892,942)	1,531,724		
Gaming Products	509,106	498,523	37,304	7	(476,281)	568,659		
Others	226,481	526,193	119,038	32,132	(80,108)	823,736		
Net sales revenue Originating from the transfer of labor services over time:	3,625,584	2,834,221	496,493	270,707	(2,183,253)	5,043,752		
Other Operating revenue	38,217	4,094	5,763	273	(22,493)	25,854		
Total	\$3,663,801	\$2,838,315	\$ 502,256	\$ 270,980	(\$2,205,746)	\$5,069,606		
B. Contract liab	oilities							
The Group	has recogni	zed the foll	owing contr	act assets an	d liabilities ir	n relation to		
revenue from	n contracts v							
		Decemb	er 31, 2022	December 31,	2021 Janua	ry 1, 2021		
Contract liab								
Contract liab	oilities-							
Advance page	yments	\$	76,941	\$ 9	2,336 \$	23,601		
The revenue	e recognized	from the be	ginning bala	nce of contrac	ct liability:			

	Year ended December 31,						
		2022		2021			
The revenue recognized from the beginning balance of contract liability.	\$	90,459	\$	27,943			

(23) Interest income

Interest on Bank deposit:	Year ended December 31,						
	2	2021					
	\$	5,500	\$	1,063			
Other interest income		452	_	607			
Total	\$	5,952	\$	1,670			
$() O(1 + \pi)$							

(24) Other income

	Year ended December 31,						
			2021				
Government grants revenue	\$	3,448	\$	6,185			
Rental revenue		2,858		3,448			
Other income		35,434		12,789			
Total	\$	41,740	\$	22,422			

The subsidiary AXGM in Germany was applicable to get financial support under the SMEs assistance project of Corona-Überbrückungshilfe für kleine und mittelständische Unternehmen (Ü berbrückungshilfe III). The subsidiary AXGM recognized the subsidy \$ 2,858 and \$ 6,185 as other income in 2022 and 2021.

(25) Other gains and losses

		ber 31,		
		2022		2021
Foreign exchange gains (losses)		33,261	(\$	11,961)
Gains on disposal of investments		11		295
Gains on disposals of investment property		-		78,854
Gain on lease modification		-		1
Gains on disposal of equipment	(25)		120
Depreciation expense from investment property	(496)	(541)
Impairment loss	(2,000)		-
Other gains and losses	(204)	(434)
Total	\$	30,547	\$	66,334
(26) <u>Finance costs</u>				

	Year ended December 31,						
	2022			2021			
Interest expense							
Bank borrowings	\$	7,349	\$	1,947			
Lease liabilities		3,078		2,355			
Corporate bond discount		_		3,030			
Other		5		4			
Total	\$	10,432	\$	7,336			

(27) Expenses by nature

-		mber 31, 2022			
-	Operati	ng costs	Operating	g expenses	Total
Employee benefit expense	\$	165,645	\$	1,129,296	\$ 1,294,941
Depreciation- property, plant and equipment		17,142		36,798	53,940
Depreciation-right of use assets		10,088		34,539	44,627
Amortization		373		20,426	20,799
Total	\$	193,248	\$	1,221,059	\$ 1,414,307

_	Years ended December 31, 2021							
_	Operati	ng costs	Operating	g expenses	Total			
Employee benefit expense	\$	160,000	\$	979,226	\$ 1,139,226			
Depreciation- property, plant and equipment		15,179		37,683	52,862			
Depreciation-right of use assets		10,456		29,900	40,356			
Amortization		490		17,004	17,494			
Total	\$	186,125	\$	1,063,813	\$ 1,249,938			

(28) Employee benefit expense

	Years ended December 31,							
		2022	2021					
Wages and salaries	\$	1,127,076	\$	982,325				
Labor and health insurance fees		92,338		86,462				
Pension costs		34,746		30,274				
Compensation cost of employee								
stock options		11,829		16,023				
Other employee benefit expense		28,952		24,142				
Total	\$	1,294,941	\$	1,139,226				

- A. According to the Company's articles of association, if the Company is profitable in the year (ie after deducting the employee's remuneration and the director's remuneration from the net profit before tax), employee payout should be between 1% and 20% while directors' payout should be no more than 2%. However, if the Company has accumulated losses (including adjustments to unallocated surplus) these losses should first be offset.
- B. For the years ended December 31, 2022 and 2021, employees' compensation was accrued at \$50,000 and \$44,755, respectively; while directors' remuneration was accrued at \$8,070 and \$4,633, respectively. The aforementioned amounts were recognized in salary expenses.

In 2022, the pre-tax net profit for the year was deducted from the employee's compensation and the benefits before the director's remuneration were estimated at 6.2% and 1.0% respectively.

Employees' compensation and directors' remuneration for 2022 as resolved by the Board of Directors were in agreement with those amounts recognized in the 2022 financial statements, and the employees' compensation will be distributed in the form of cash.

- C. Information about employees' compensation and directors' remuneration of the Company as resolved at the meeting of Board of Directors will be posted in the "Market Observation Post System" at the website of the Taiwan Stock Exchange.
- (29) Income tax
 - A. Income tax expense
 - (A) Components of income tax expense:

Components of meonie tax expense.						
	Years ended December 31,					
		2022		2021		
Current tax						
Current tax on profits for the year	\$	186,322	\$	81,753		
Tax on undistributed earnings		1,758		2,335		
Adjustments in respect of prior years	(7,444)	(4,951)		
Total current tax	\$	180,636	\$	79,137		
Deferred tax Origination and reversal of temporary differences		0.500		25.044		
unterences		9,509		25,044		
Total deferred tax		9,509		25,044		
Income tax expense	\$	190,145	\$	104,181		

(B) The income tax (charge)/credit relating to components of other comprehensive income is as follows: Vaa

	Years ended December 31,							
		2022		2021				
Remeasurements of defined benefit obligations Currency translation differences of	(\$	2,556)	\$	797				
foreign operations	(18,087)		9,413				
Total	<u>(</u> \$	20,643)	\$	10,210				

(C) Reconciliation between income tax expense and accounting profit Vears ended Decer

ense ai	nd accounting p	rofit				
Years ended December 31,						
	2022		2021			
\$	193,650	\$	119,083			
	2,181	(12,286)			
(7,444)	(4,951)			
	<u>1,758</u>		2,335			
\$	190,145	\$	104,181			
		Years ended 2022 \$ 193,650 2,181 (7,444) <u>1,758</u>	2022 \$ 193,650 \$ 2,181 ((7,444) (1,758			

	Year ended December 31, 2022							
]	anuary 1	Recognized in profit or loss		Recognized in other comprehensive income		December 31	
Temporary differences								
Deferred tax assets:								
Loss allowance Valuation loss and loss for market value decline and obsolete and	\$	414	\$	46	\$	-	\$	460
slow-moving inventories		11,940		4,435		-		16,375
Loss allowance on Other receivables		-		400		-		400
Unrealized gross margin		16,320		7,924		-		24,244
Unrealized exchange loss		160	(34)		-		126
Unrealized warranty cost		230		76		-		306
Unrealized impairment loss		1,919		-		-		1,919
State tax, paid annual leave etc.		15,130		1,662		-		16,792
Defined benefit obligation Unused compensated absences		9,292	(259)	(2,556)		6,477
payable		3,955		241		-		4,196
Exchange differences on translation Unrealized Depreciation and interest		19,156		-	(18,087)		1,069
expense		422		118				540
Subtotal	\$	78,938	5	5 14,609	(\$	\$ 20,643)	\$	72,904
Deferred tax liabilities Net gain on investments accounted for using equity	(\$	156,856)	(\$	5 23,857)	\$		(\$1	80,713)
• • •					φ	-	(\$)	
Depreciation	(2,374)	(261)		-	(2,635)
Unamortized goodwill	(1,180)		-		-	(1,180)
Subtotal	(\$	160,410)	(\$	5 24,118)	\$		(\$1	84,528)
Total	(\$	81,472)	(\$	9,509)	(\$	\$ 20,643)	(\$2	111,624)

B. Amounts of deferred tax assets or liabilities as a result of temporary differences are as follows:

			Yea					
	j	anuary 1	Recognized in profit or loss		Recognized in other comprehensive income		De	cember 31
Temporary differences								
Deferred tax assets:								
Loss allowance Valuation loss and loss for market value decline and obsolete and	\$	1,716	(\$	1,302)	\$	-	\$	414
slow-moving inventories		9,513		2,427		-		11,940
Unrealized gross margin		17,456	(1,136)		-		16,320
Unrealized exchange loss		777	(617)		-		160
Unrealized warranty cost		189		41		-		230
Unrealized impairment loss		1,919		-		-		1,919
State tax, paid annual leave etc.		11,209		3,921		-		15,130
Defined benefit obligation Unused compensated absences		8,773	(278)		797		9,292
payable		3,525		430		-		3,955
Exchange differences on translation Unrealized Depreciation and interest		9,743		-		9,413		19,156
expense		390		32		-		422
Subtotal	\$	65,210	\$	3,518	\$	10,210	\$	78,938
Deferred tax liabilities Net gain on investments accounted								
for using equity	(\$	127,656)	(\$	29,200)	\$	-	(\$	156,856)
Depreciation	(2,277)	(97)		-	(2,374)
Convertible debt Gains evaluation	(735)		735		-		-
Unamortized goodwill	(1,180)		-		-	(1,180)
Subtotal	(\$	131,848)	(\$	28,562)	\$	-	(\$	160,410)
Total	(\$	66,638)	(\$	25,044)	\$	10,210	(\$	81,472)

C. The Company's income tax return through 2020 have been assessed and approved by the Tax Authority.

(30) Earnings per share

		Ye	ear ended December 31,	2022					
			Weighted average						
			number of ordinary	- ·					
	Amour		shares outstanding	Earnings per share (in dollars)					
Basic earnings per share	ta	X	(shares in thousands)	snare (in	donars)				
Profit attributable to ordinary									
shareholders of the parent	\$ 602	.637	90,442	\$	6.66				
Diluted earnings per share	<u>.</u>	,							
Assumed conversion of all									
dilutive potential ordinary shares									
Employees' compensation		-	954						
Employee stock option		-	1,057						
Profit attributable to ordinary									
shareholders of the parent plus assumed conversion of all dilutive									
potential ordinary shares	\$ 602	637	92,453	\$	6.52				
potential oraniary shares	φ 002	,057	,135	Ψ	0.52				
	Year ended December 31, 2021								
			Weighted average						
			number of ordinary						
	Amour	nt after	shares outstanding	Earnings per					
	ta	X	(shares in thousands)	share (in	dollars)				
Basic earnings per share									
Profit attributable to ordinary shareholders of the parent	\$ 390),915	85,546	\$	4.57				
Diluted earnings per share	<u>\$ 57(</u>	,,,,,,,,,,,,,,,,,,,,,,,,,,,,,,,,,,,,,,,	05,540	φ	т. ј /				
Assumed conversion of all									
dilutive potential ordinary shares									
Employees' compensation		-	958						
Employee stock option		-	613						
Convertible bonds	2	,424	4,417						
Profit attributable to ordinary									
shareholders of the parent plus									
	\$ 393	5,339	91,534	\$	4.30				

(31) Supplemental cash flow information

A. Partial cash paid for investing activities

А.	Fatual Cash paid for in	ivesting activit	105		Years ended December 31,					
					2022		2021			
	Purchase of property, Add: Beginning balan			\$	148,	674 \$	58	84,604		
	equipment Add: Ending balance				8,	962		5,063		
	business facilities Less: Ending balance				3,	680		1,222		
	equipment	1		(18,	538) (8,962)		
	Less: Beginning balan for business facilities	ce of Prepaym	ients	(1,2	222) (572)		
	Cash paid during the y	vear	\$	141,	556 \$	58	81,355			
В.	Financing activities no	ot affecting cas	h flow	:	Years e	nded Decem	her 31			
					2022		2021	-		
	Conversion of corpora into capital stock	te bond conve	rsion	\$		- \$		76,614		
(32) <u>Cha</u>	nges in liabilities from t	<u>Short-term</u> borrowings	Long	-term wings	Lease liabilities		fina	ities from ancing ies-gross		
	nuary 1, 2022 ges in cash flow from	\$ 374,000	\$	55,017	\$ 130,450	_	\$	559,467		
	cing activities ct of changes in foreign	261,300	(59,408)	(45,455)			156,437		
	ange rate	-		4,391	9,908			14,299		
Other	r changes in non-cash items			-	100,596	-		100,596		
At De	ecember 31, 2022	\$ 635,300	\$		\$ 195,499	=	\$	830,799		
		Short-term Long-ter borrowings borrowin			Lease liabilities	Convertible bonds	fina	ities from ancing ies-gross		
	nuary 1, 2021	\$ -	\$	41,533	\$ 100,302	\$ 275,884	\$	417,719		
finan Impa	ges in cash flow from cing activities ct of changes in foreign	374,000		14,750	(41,706)	(2,300)		344,744		
	ange rate	-	(1,266)	(6,080)	-	(7,346)		
	r changes in non-cash items			-	77,934	(273,584)	(195,650)		
At De	ecember 31, 2021	\$ 374,000	\$	55,017	\$ 130,450	\$ -	\$	559,467		

7. <u>RELATED PARTY TRANSACTIONS</u>

(1) <u>Names of related parties and relationship</u>

		Name of related parties	Relationship with the Group						
	Adv	vantech Co., Ltd.	Entity with Significant Influence on the Group						
	Bei	jing Yan Hua Xing Ye Electronic	n						
	Scie	ence & Technology Co., Ltd.							
	Adv	vanixs Corporation.			"				
	UNI Associ								
(2)	<u>Sig</u>	nificant related party transactions and ba	alances						
	A.	Purchase							
		Years ended December 31,							
				202	22	2021			
		Purchase of goods							
		Entity with Significant Influence on the	ne						
		Group	\$		40,329	\$	35,082		
		For purchase transactions, no materia	ial difference in the transaction price and payment						
		terms with non-related parties							
	В.	Account payables-related parties							
			De	cember	31, 2022	Decem	ber 31, 2021		
		Payables to related parties							
		Advantech Co., Ltd.	\$		4,450	\$	4,379		
		Advanixs Corporation.	Φ			Φ	<i>.</i>		
					2,934		2,434		
		Total	\$		7,384	\$	6,813		
		The payables are mainly from incom	-			-			
		between the transaction price and the	e terms of	paymen	t and the	non-affil	iates, and are		
		non-interest bearing.							

(3) <u>Key management compensation</u>

	Years ended December 31,						
		2022	2021				
Short-term employee benefits	\$	114,416	\$	100,215			
Post-employment compensation		5,994		7,695			
Share-based payment		1,413		1,418			
Total	\$	121,823	\$	109,328			

8. PLEDGED ASSETS

The Group's assets pledged as collateral are as follows:

	-		Book	_			
	Asset type	Decem	ber 31, 2022	Dece	ember 31, 2021	Use of pled	ge
	Time deposits (recorded as'financial assets at amortized cost – current ')	\$	3,000			Performance gu	arantee
	Land		-	\$	67,649	Long-term borro	owings
	Building		<u>-</u>		21,445	//	
	_	<u>\$</u>	3,000	\$	89,094	_	
9.	SIGNIFICANT CONTING	ENT LIA	BILITIES AN	ID UNR	ECOGNIZED C	CONTRACT	
	<u>COMMITMENTS</u>						
	(1) <u>Contingency</u>						
	None.						
	(2) <u>Commitments:</u>						
	None.						
10.	SIGNIFICANT DISASTER	LOSS					
	None.						
11.	SIGNIFICANT EVENTS A	FTER T	HE BALANC	E SHEE	ET DATE		
				Ι	December 31, 202	22 December 3	1, 2021_
	Property, plant and equipme	ent			\$ 121,22	4 \$	2,714
	Intangible assets				1,03	6	4,000

For details of 2022 earnings appropriation proposed, refer to Note 6(20).

OTHERS 12.

Total

(1) Capital risk management

The Group's objectives when managing capital are to safeguard the Group's ability to continue as a going concern in order to provide returns for shareholders and to maintain an optimal capital structure to reduce the cost of capital. In order to maintain or adjust the capital structure, the Group may adjust the amount of dividends paid to shareholders, return capital to shareholders, issue new shares or sell assets to reduce debt.

\$

122,260

\$

6,714

(2) Financial instruments

A.

4.	Financial instruments by category						
		Decen	nber 31, 2022	December 31, 2021			
	Financial assets						
	Financial assets at amortized cost	\$	<u>1,834,925</u>	\$	1,746,823		

	Decen	nber 31, 2022	Decen	nber 31, 2021
Financial liabilities				
Financial Liabilities at amortized cost	\$	1,760,434	\$	1,685,026
Lease liabilities		195,499		130,450
	\$	1.955.933	\$	1.815.476

- Note: Financial assets at amortized cost includes cash and cash equivalents, notes and accounts receivable (including related parties), other receivables and guarantee deposits paid; financial liabilities at amortized cost includes short-term borrowings, notes and accounts payable (including related parties), other payables (including related parties), other payables (including related parties), long-term borrowings (including current portion) and guarantee deposits received.
- B. Risk management policy
 - (A) The Group's activities expose it to a variety of financial risk: market risk (including foreign exchange risk, interest rate risk and price risk), credit risk and liquidity risk. The financial risk management policies of the Group focus on unpredictable factors in financial market, and aim to reduce unfavorable impact on financial position and financial performance.
 - (B) Risk management is carried out by a finance department under policies approved by the Board of Directors. Group finance department identifies, evaluates and hedges financial risks in close cooperation with the Group's operating units. The Board provides written principles for overall risk management, as well as written policies covering specific areas and matters, such as foreign exchange risk, interest rate risk, credit risk, use of derivative financial instruments and non-derivative financial instruments, and investment of excess liquidity.
- C. Significant financial risks and degrees of financial risks
 - (A) Market risk

Foreign exchange risk

- i. The Group operates internationally and is exposed to exchange rate risk arising from the transactions of the Company and its subsidiaries used in various functional currency, primarily with respect to the USD, EUR, GBP, JPY and RMB. Exchange rate risk arises from future commercial transactions and recognized assets and liabilities.
- ii. Management has set up a policy to require companies of the Group to manage their foreign exchange risk against their functional currency. All units within the Group should hedge their overall exchange rate risk through the finance department. Exchange rate risk is measured by the expected transaction of highly probable USD and RMB spending, using forward foreign exchange contracts to reduce the impact of exchange rate fluctuations on the expected purchase cost of inventory.
- iii. The Group's businesses involve some non-functional currency operations (the Company's and certain subsidiaries' functional currency: NTD; other certain subsidiaries' functional currency: USD, RUR, GBP, JPY and RMB). The information on assets and liabilities denominated in foreign currencies whose values would be materially affected by the exchange rate fluctuations is as follows:

	December 31, 2022							
	Foraia	n currency			Sensitivi	ty analysis		
	an	nount nousand)	Exchange rate	Book value (NTD)	Degree of variation	Effect on profit or loss		
(Foreign Currency: Functional currency)								
Financial assets								
Monetary items								
USD : NTD	\$	28,670	30.73	\$ 881,029	1%	\$ 7,048		
RMB : NTD		4,775	4.41	21,058	1%	169		
USD : EUR		1,621	0.94	49,872	1%	399		
EUR : NTD		115	32.73	3,764	1%	30		
USD : EUR <u>Financial liabilities</u>		46,165	0.23	10,618	1%	85		
Monetary items								
USD : NTD	\$	11,823	30.73	\$ 363,321	1%	\$ 2,906		
			Ι	December 31, 2021				
	Foreig	n currency			Sensitivi	ty analysis		
	an	nount nousand)	Exchange rate	Book value (NTD)	Degree of variation	Effect on profit or loss		
(Foreign Currency: Functional currency)								
Financial assets								
Monetary items								
USD : NTD	\$	24,061	27.69	\$ 666,249	1%	\$ 5,330		
RMB : NTD		5,217	4.35	22,694	1%	182		
EUR : NTD		129	31.32	4,040	1%	32		
USD : EUR <u>Financial liabilities</u>		2,832	0.88	78,054	1%	625		
Monetary items								
USD : NTD	\$	15,957	27.69	\$ 441,849	1%	3,534		

iv. The total exchange gain or loss, including realized and unrealized gains or losses arising from significant foreign exchange variations on monetary items held by the Group for the years ended December 31, 2022 and 2021, amounted to loss of \$33,261 and loss of \$11,961, respectively.

Price risk

- i. The Group's equity instruments, which are exposed to price risk, are the financial assets at fair value through profit or loss. To manage its price risk arising from investments in equity instruments, the Group diversifies its portfolio. Diversification of the portfolio is in accordance with the limits set by the Group.
- ii. The Group's investments in equity securities comprise beneficiary certificates. The prices of equity securities would change due to the change of the future value of investee companies.

- (B) Credit risk
 - i. Credit risk refers to the risk of financial loss to the Group arising from default by the clients or counterparties of financial instruments on the contract obligations. The main factor is that counterparties could not repay in full the accounts receivable based on the agreed terms, debt instruments classified as at amortized cost, measured at fair value through other comprehensive income and measured at fair value through profit or loss.
 - ii. The Group manages their credit risk taking into consideration the entire group's concern. According to the Group's credit policy, each local entity in the Group is responsible for managing and analysing the credit risk for each of their new clients before standard payment and delivery terms and conditions are offered. Internal risk control assesses the credit quality of the customers, taking into account their financial position, past experience and other factors.
 - iii. The Group adopts the following assumption under IFRS 9 to assess whether there has been a significant increase in credit risk on that instrument since initial recognition:
 - (i) If the contract payments are past due over 90 days based on the terms, there is a significant increase in credit risk on that instrument since initial recognition.
 - (ii) A bond investment traded at the counter buying center, which has any external rating agency rated as the investment grade on the balance sheet date, and the financial asset is considered to have a low credit risk.
 - iv. The Group adopts the assumptions under IFRS 9 and the default is deemed to have occurred when the contract payments are past due over 90 days.
 - v. The Group classifies customer's notes and accounts receivable in accordance with product types and customer types. The Group applies the simplified approach using provision matrix to estimate expected credit loss under the provision matrix basis.
 - vi. The following indicators are used to determine whether the credit impairment of debt instruments has occurred:
 - (i) It becomes probable that the issuer will enter bankruptcy or other financial reorganization due to their financial difficulties;
 - (ii) The disappearance of an active market for that financial asset because of financial difficulties;
 - (iii) Default or delinquency in interest or principal repayments;
 - (iv) Adverse changes in national or regional economic conditions that are expected to cause a default.
 - vii. The Group wrote-off the financial assets, which cannot be reasonably expected to be recovered, after initiating recourse procedures. However, the Group will continue executing the recourse procedures to secure their rights. On December 31, 2022 and 2021, the Group has written-off financial assets amounted to \$0 and \$0 that are still under recourse procedures.
 - viii. The Group uses the forecast ability of National Development Council Business Cycle Indicator and Conference Board LEADING ECONOMIC INDEX to adjust historical and timely information to assess the default possibility of notes and accounts receivable. On December 31, 2022 and 2021, the provision matrix is as follows:

			C	Overdue		Overdue		Overdue	
December 31, 2022	N	lot overdue	1 ~	~ 90 days	91 ·	91 ~ 180 days		181 ~ 270 days	
Expected loss rate	0.0	6%-0.33%	0.06	%-0.91%	10.80	%-24.71%	49.4	1%-87.49%	
Total book value		\$ 674,934	\$	87,081	\$	2,463	\$	446	
Loss allowance	\$	661	\$	634	\$	535	\$	222	
			C	Overdue		Overdue			
December 31, 2022				271 ~ 360 days		More than 360 days		Total	
Expected loss rate				100%		100%			
Total book value			\$	122	\$	714	\$	765,760	
Loss allowance			\$	122	\$	714	\$	2,888	
			C	Overdue		Overdue		Overdue	
December 31, 2021	N	lot overdue	1 ~	~ 90 days	91 ~ 180 days		181 ~ 270 days		
Expected loss rate	0.0	3%-0.45%	0.03	%-4.78%	0.039	%-40.79%	0.03	3%-76.28%	
Total book value	\$	675,508	\$	89,564	\$	3,761	\$	106	
Loss allowance	\$	1,047	\$	1,253	\$	1,062	\$	80	
			C	Overdue		Overdue			
December 31, 2021			271	~ 360 days	More than 360 days		Total		
Expected loss rate				100%		100%			
Total book value			\$	21	\$	1,377	\$	770,337	

ix. Ageing analysis of notes and accounts receivable as follows:

Loss allowance

\$

	Decembe	r 31, 2022	December 31, 2021			
	Accounts	Notes	Accounts	Notes		
	receivable	receivable	receivable	receivable		
Not overdue	\$ 657,314	\$ 17,620	\$ 655,610	\$ 19,898		
within 90 days	87,081	-	89,564	-		
91 ~ 180 days	2,463	-	3,761	-		
More than 181 days	1,282	-	1,504			
	\$ 748,140	\$ 17,620	\$ 750,439	\$ 19,898		

21

\$

1,377

\$

4,840

The above is an age analysis based on the number of overdue days.

		Years ended December 31,							
		2022		2021					
	Accour	nts receivable	Accounts receivable						
At January 1	\$	4,840	\$	9,295					
Reversal of impairment loss	(1,206)	(4,278)					
Write-offs	(966)	(6)					
Impact of foreign exchange rate		220	(171)					
At December 31	\$	2,888	\$	4,840					

x. Movements in relation to the Group applying the simplified approach to provide loss allowance for accounts receivable are as follows:

- xi. The Group uses the forecast ability of National Development Council Business Cycle Indicator and Conference Board LEADING ECONOMIC INDEX to adjust historical and timely information to assess the default possibility of investment of debt instrument on December 31, 2022 and 2021.
- (C) Liquidity risk

The table below analyses the Group's non-derivative financial liabilities into relevant maturity groupings based on the remaining period at the balance sheet date to the contractual maturity date for non-derivative financial liabilities. The contractual cash flow amount disclosed in the following table is the undiscounted amount.

December 31, 2022 Non-derivative financial liabilities	·	Within 1 year	 1 ~ 2 years	 2 ~ 5 years	 ore than 5 years	Total
Lease liabilities	\$	52,123	\$ 43,840	\$ 99,629	\$ 11,470	\$ 207,062
December 31, 2021 Non-derivative financial liabilities	<u> </u>	Within 1 year	 1 ~ 2 years	 2 ~ 5 years	 ore than 5 years	Total
Long-term borrowings (including current portion)	\$	2,766	\$ 2,781	\$ 55,621	\$ -	\$ 61,168
Lease liabilities In addition to the ab	\$ ove	40,044 , the Gro	2	52,462 ative fina	,	\$ 137,709 ies are due

In addition to the above, the Group's non-derivative financial liabilities are due within the next year. The Group does not expect the timing of occurrence of the cash flows estimated through the maturity date analysis will be significantly earlier, nor expect the actual cash flow amount will be significantly different.

(3) <u>Fair value information</u>

A. The different levels that the inputs to valuation techniques are used to measure fair value

of financial and non-financial instruments have been defined as follows:

- Level 1: The input value for this level is the open quote (unadjusted) of the same asset or liability in the active market. An active market is a market that meets all of the following conditions: the goods traded in the market are homogeneous; the buyers and sellers with the willingness can be found in the market at any time and the price information can be obtained by the public. The fair value of the beneficiary certificate the Group's investment belongs to.
- Level 2: The input value of this level, except for the observable price included in the first level public offer, including the observable input value obtained from the active market either directly (such as price) or indirectly (such as derived from price).

Level 3: Inputs for the asset or liability that are not based on observable market data.

- B. Information about the fair value of investment property is provided in Note 6(8).
- C. Financial instruments not measured at fair value

The carrying amounts of cash and cash equivalents, notes receivable, accounts receivable (including related parties), other receivables, guarantee deposits paid, short-term borrowings, notes payable, accounts payable (including related parties), other payables(including related parties) and guarantee deposits received are approximate to their fair values.

- D. The methods and assumptions the Group used to measure fair value are as follows:
 - (A) The Group uses the net value of the beneficiary certificate as the fair value input value of the first-tier market quotation.
 - (B) The evaluation of derivative financial instruments is based on the option pricing model accepted by market users.
- E. In 2022 and 2021, there was no evaluation of the transfer between levels.
- (4) Others

For the impact of Covid-19 pandemic and the government's multiple pandemic prevention programs, as of 2022, the pandemic and related prevention programs have no significant impact on the Group's operations based on the Group's assessment. Meanwhile, in order to prevent the spread of the pandemic, the Group has taken countermeasures and continues to manage related matters.

13. <u>SUPPLEMENTARY DISCLOSURES</u>

(1) Significant transactions information

- A. Loans to others: None.
- B. Provision of endorsements and guarantees to others: Please refer to table 1.
- C. Holding of marketable securities at the end of the period (not including subsidiaries, associates and joint ventures): None.
- D. Acquisition or sale of the same security with the accumulated cost exceeding \$300 million or 20% of the Company's paid-in capital: None.
- E. Acquisition of real estate reaching \$300 million or 20% of paid-in capital or more: None.
- F. Disposal of real estate reaching \$300 million or 20% of paid-in capital or more: None.
- G. Purchases or sales of goods from or to related parties reaching \$100 million or 20% of paid-in capital or more: Please refer to table 2.
- H. Receivables from related parties reaching \$100 million or 20% of paid-in capital or more: Please refer to table 3.

- I. Trading in derivative instruments undertaken during the reporting periods: Please refer to Notes 6(14).
- J. Significant inter-company transactions during the reporting periods: Please refer to table 4.
- (2) <u>Information on investees</u>

Names, locations and other information of investee companies (not including investees in Mainland China) : Please refer to table 5.

- (3) Information on investments in Mainland China
 - A. Basic information: Please refer to table 6.
 - B. Significant transactions, either directly or indirectly through a third area, with investee companies in the Mainland Area: For the major transactions between the Company and the Mainland China invested companies in 2022, please refer to table 4.
- (4) <u>Information on investees</u>

A. Basic information: Please refer to table 7.14. OPERATIONS SEGMENT INFORMATION

(1) <u>General information</u>

The Group's management has identified the reporting Department based on the reporting information needs of the Board of Directors and the main operating decision makers for decision making.

The Group's main operating decision makers operate their business from a regional perspective; in the region, the Group currently focuses on production and sales in Taiwan, the Americas and Europe.

The operations departments disclosed by the Group are considered the main source of revenue for the Group - manufacture and sale of product applications such as industrial computers and Ethernet networks.

(2) <u>Segment information</u>

The segment information provided to the chief operating decision maker for the reportable segments is as follows:

Segment profit and loss, assets and liabilities information

				Y	ears ended De	ecember	31, 2022			
-	Т	aiwan	 USA		Europe		Others Department		djustment & ales balance	 Total
Income from external										
customers	\$	2,255,191	\$ 3,537,154	\$	649,178	\$	177,304	\$	-	\$ 6,618,827
Interest income		5,442	-		333		177		-	5,952
Other income		33,569	2,098		4,734		1,339		-	41,740
Inter-departmental income	,	2,827,033	2,870		9,733		17,836	(2,857,472)	-
Total income	\$	5,121,235	\$ 3,542,122	\$	663,978	\$	196,656	(\$	2,857,472)	\$ 6,666,519
Interest expense Depreciation &		5,637	3,465		913		417		-	10,432
Amortization		77,229	23,273		10,160		6,895		2,305	119,862
Income tax expenses		146,278	39,435		4,951		196	(715)	190,145
Department Income		602,637	112,271		18,056	(5,932)	(124,395)	602,637
Assets										
Non-current assets capital										
expenditure		153,386	8,498		617		461		-	162,962
Department's Assets	:	5,585,000	1,587,485		387,956		167,497	(1,716,567)	6,011,371
Department's Liabilities	,	2,031,148	723,562		102,643		58,012	(457,846)	2,457,519

Adjustments & Sales balance

(1) Total sales from the departments should be net of inter-departmental revenue was \$2,857,472.

(2) Amortization \$2,305 and Income tax expenses \$715 arising from intangible assets transactions should be reported and adjustment in the preparation of the consolidated financial statements.

(3) Inter-departmental income should be net of inter-departmental transactions \$124,395

(4) Department assets of \$1,716,567 and liabilities of \$457,846 arising from inter-departmental transactions should be reported and eliminated in the preparation of the consolidated financial statements.

				Years ended De					
		Taiwan	 USA	 Europe		Others Department		Adjustment & Sales balance	 Total
Income from external customers Interest income Other income Inter-departmental income	\$	1,491,998 1,380 12,956 2,171,802	\$ 2,837,951 6 365	\$ 496,878 - 9,399 5,378	\$	242,779 290 412 28,202	\$ (- 351) 2,205,747)	\$ 5,069,606 1,670 22,422
Total income	\$	3,678,136	\$ 2,838,322	\$ 511,655	\$	271,683	(\$	2,206,098)	\$ 5,093,698
Interest expense Depreciation &		3,980	1,810	1,116		430		-	7,336
Amortization Income tax expenses Department Income		74,769 80,561 390,915	17,898 18,283 129,703	10,831 6,130 19,566	(5,450 79) 2,013	(2,305 714) 151,282)	111,253 104,181 390,915
Assets		570,715	129,705	17,500		2,015	(131,202)	590,915
Non-current assets capital expenditure Department's Assets		593,326 4,862,347	1,803 1,351,154	1,391 347,665		3,051 204,850	(1,430,325)	599,571 5,335,691
Department's Liabilities	2	1,784,074	676,760	93,752		90,690	(387,858)	2,257,418

Adjustments & Sales balance

(1) Total sales from the departments should be net of inter-departmental revenue and other income was \$2,205,747 and \$351.

(2) Amortization \$2,305 and Income tax expenses \$714 arising from intangible assets transactions should be reported and adjustment in the preparation of the consolidated financial statements.

(3) Inter-departmental income should be net of inter-departmental transactions \$151,282

(4) Department assets of \$1,430,325 and liabilities of \$387,858 arising from inter-departmental transactions should be reported and eliminated in the preparation of the consolidated financial statements.

(3) <u>Reconciliation for segment income (loss)</u>

The external income reported by the Group to the chief operating decision maker is consistent with the income from the comprehensive income statement. The difference between the (departmental revenue and corporate income) and the (inter-departmental profit and loss and the pre-tax profit and loss of the continuing business sector) is small. Hence, there is no need for adjustment.

(4) Information on products and services

Please refer Note 6 (22)

The Group's external customer operating income mainly comes from IOT Products and Intelligent Design-in Service Products and Gaming Products.

The breakdown of the income balance is as follows:

	 Years ended	Decen	nber 31,
	 2022	<u></u>	2021
Revenue from Sale of products:	\$ 6,591,854	\$	5,043,752
Revenue from Labor Services	 26,973	<u></u>	25,854
Total	\$ 6,618,827	\$	5,069,606

(5) <u>Geographical information</u>

Sales information by geographical area for the years ended December 31, 2022 and 2021 is as follows:

		Years ended D	d December 31,			
	202	22	20	21		
		Non-current		Non-current		
	Revenue	assets	Revenue	assets		
U.S.A.	\$ 2,766,149	\$ 274,276	\$ 2,185,732	\$ 176,229		
other parts of America	136,343		50,826	-		
Sub-total America	2,902,492	274,276	2,236,558	176,229		
Taiwan	475,216	1,727,518	311,165	1,642,987		
China	296,644	12,922	325,392	18,455		
other parts of Asia	1,358,892		1,075,546	-		
Sub-total Asia	2,130,752	1,740,440	1,712,103	1,661,442		
United Kingdom	375,936	49,067	119,837	26		
Germany	197,629	43	321,600	52,893		
other parts of Europe	928,972	72,784	664,283	70,088		
Sub-total Europe	1,502,537	121,894	1,105,720	123,007		
Pacific region	82,924	-	12,739	-		
Others	122		2,486			
Total	\$ 6,618,827	\$ 2,136,610	\$ 5,069,606	\$ 1,960,678		

(6) <u>Information about major customers</u>

Information about major customers for the years ended December 31, 2022 and 2021 is as follows:

		Years ended	Dece	mber 31,		
	20	22	2021			
Rev	venue	Department	Re	venue	Department	
\$	285,189	USA	\$	374,220	USA	
	696,322	USA	\$	673,914	USA	

A B

-242-

Provision of endorsements and guarantees to others

For the year ended December 31, 2022

Table 1

Expressed in thousands of NTD

(Except as otherwise indicated)

No. (Note 1)	Endorser/ guarantor		y being l/guaranteed Relationship (Note 2)	Limit on endorsements/ guarantees provided for a single party (Note 3)	Maximum outstanding endorsement/ guarantee amount as of December 31, 2022 (Note 4)	Outstanding endorsement/ guarantee amount at December 31, 2022 (Note 5)	Actual amount drawn down	secured with collateral	Ratio of accumulated endorsement/ guarantee amount to net asset value of the endorser/ guarantor company	Ceiling on total amount of endorsements/ guarantees provided (Note 4)	guarantees by	endorsements/		(
0	AXIOMTEK CO., LTD.	AXUS	2	\$ 355,385	USD 3,500	USD 2,000	USD -	-	1.73%	1,776,926	Y	-	-	
0	AXIOMTEK CO., LTD.	AXGM	2	\$ 355,385	USD 250	USD 0	USD -	-	0.00%	1,776,926	-	-	-	

Note 1:The numbers filled in for the endorsements/guarantees provided by the Company or subsidiaries are as follows:

(1) The Company is '0'.

(2) the subsidiaries are numbered in order starting from '1'.

Note 2: Relationship between the endorser/guarantor and the party being endorsed/guaranteed is classified into the following seven categories; fill in the number of category each case belongs to:

- (1) Having business relationship.
- (2) The endorser/guarantor parent company owns directly and indirectly more than 50% voting shares of the endorsed/guaranteed subsidiary.
- (3) The endorsed/guaranteed company owns directly and indirectly more than 50% voting shares of the endorser/guarantor parent company.
- (4) The endorser/guarantor parent company owns directly and indirectly more than 90% voting shares of the endorsed/guaranteed company.
- (5) Mutual guarantee of the trade made by the endorsed/guaranteed company or joint contractor as required under the construction contract.
- (6) Due to joint venture, all shareholders provide endorsements/guarantees to the endorsed/guaranteed company in proportion to its ownership.

(7) Joint guarantee of the performance guarantee for pre-sold home sales contracts as required under the Consumer Protection Act.

Note 3: According to the Company's fund loan and endorsement guarantee procedures, the Company's endorsement guarantee for a single enterprise is limited to 10% of the equity of the Company's owners in the most recent consolidated financial statements.

Note 4: According to the Company's fund loan and endorsement guarantee procedures, the total amount of endorsement guarantees of the Company and its subsidiaries as a whole is not more than 50% of the equity of the owners of the parent company in the most recent consolidated financial statements.

And the amount of the endorsement of the single company by the Company and its subsidiaries is limited to 10% of the equity of the owner of the parent company in the most recent consolidated financial statements.

- Note 5: Once endorsement/guarantee contracts or promissory notes are signed/issued by the endorser/guarantor company to the banks, the endorser/guarantor company bears endorsement/guarantee liabilities. And all other events involve endorsements and guarantees should be included in the balance of outstanding endorsements and guarantees.
- Note 6: Fill in the actual number of endorsements/guarantees used by the endorsed/guaranteed company.
- Note 7: Fill in 'Y' for those cases of provision of endorsements/guarantees by listed parent company to subsidiary and provision by subsidiary to listed parent company, and provision to the party in Mainland China.

Purchases or sales of goods from or to related parties reaching \$100 million or 20% of paid-in capital or more

For the year ended December 31, 2022

Table 2

Expressed in thousands of NTD

(Except as otherwise indicated)

				Transa	ction		Differences in tra compared to transaction	third party		eceivable (payable)	Eastrata
Purchaser/seller	Counterparty	Relationship	Purchase (sale)	Amount	Percentage of total purchase (sale)	Credit term	Unit price	Credit term	Balance	Percentage of total notes/accounts receivable (payable)	Footnote (Note 2)
AXIOMTEK CO., LTD.	AXUS	The Company's subsidiaries are stated as follows:	Sale	\$ 2,271,408	34.32%	Monthly 45 ~ 90 days	-	-	\$ 408,695	53.57%	
AXIOMTEK CO., LTD.	AXGM	The Company's subsidiaries are stated as follows:	Sale	404,679	6.11%	Monthly 45 days	-	-	8,577	1.12%	
AXIOMTEK CO., LTD.	AXSZ	The Company's subsidiaries are stated as follows:	Sale	103,853	1.57%	Monthly 75 days	-	-	24,706	3.24%	

Note 1: If terms of related party transactions are different from third party transactions, explain the differences and reasons in the 'Unit price' and 'Credit term' columns.

Note 2: In case related-party transaction terms involve advance receipts (prepayments) transactions, explain in the footnote the reasons, contractual provisions, related amounts, and differences in types of transactions compared to third-party transactions.

Note 3: Paid-in capital referred to herein is the paid-in capital of parent company.

Receivables from related parties reaching \$100 million or 20% of paid-in capital or more

For the year ended December 31, 2022

Table 3

Expressed in thousands of NTD

(Except as otherwise indicated)

Caralitan	Countermonter	Deletionshin	Balance as at December 31, 2022	T	Overdue	receivables	Amount collected	Allowance for doubtful
Creditor	Counterparty	Relationship	(Note 1)	Turnover rate	Amount	Action taken	subsequent to the balance sheet date	accounts
AXIOMTEK CO., LTD.	AXUS	The Company's grandson	\$ 408,695	6.25	-	-	\$ 212,655	-

Note 1: Fill in separately the balances of accounts receivable-related parties, notes receivable-related parties, other receivables-related parties. Note 2: Paid-in capital referred to herein is the paid-in capital of parent company.

Significant inter-company transactions during the reporting period

For the year ended December 31, 2022

Table 4

Expressed in thousands of NTD (Except as otherwise indicated)

						Transaction	
No. (Note 1)	Company name	Counterparty	Relationship (Note 2)	General ledger account	Amount	Transaction terms	Percentage of consolidated total operating revenues or total assets (Note 3)
0	AXIOMTEK CO., LTD.	AXGM	1	Sales revenue	\$ 404,679	same as that applicable to the general customer receivables collection as per for the average customer, 45 days	6.11%
0	AXIOMTEK CO., LTD.	AXUS	1	Sales revenue	2,271,408	same as that applicable to the general customer receivables collection as per for the average customer, 45 - 90 days	34.32%
0	AXIOMTEK CO., LTD.	AXSZ	1	Sales revenue		same as that applicable to the general customer receivables collection for the general customer 75 days; 45 - 75 days with slight delay	1.57%
0	AXIOMTEK CO., LTD.	AXIT	1	Sales revenue	47,093	same as that applicable to the general customer receivables collection as per for the average customer, 45 days	0.71%
0	AXIOMTEK CO., LTD.	AXSZ	1	Purchase of goods	16,891	same as that applicable to the general vendor receivables collection as per for the average vendor, 45 days	0.26%
0	AXIOMTEK CO., LTD.	AXUS	1	Accounts receivable	408,695		6.80%
0	AXIOMTEK CO., LTD.	AXSZ	1	Accounts receivable	24,706		0.41%

Note 1: The numbers filled in for the transaction company in respect of inter-company transactions are as follows:

(1) Parent company is '0'.

(2) The subsidiaries are numbered in order starting from '1'.

Note 2: Relationship between transaction company and counterparty is classified into the following three categories (If transactions between parent company and subsidiaries or between subsidiaries refer to the same transaction, it is not required to disclose twice. For example, if the parent company has already disclosed its transaction with a subsidiary, then the subsidiary is not required to disclose the transaction; for transactions between two subsidiaries, if one of the subsidiaries has disclosed the transaction, then the other is not required to disclose the transaction.):

(1) Parent company to subsidiary.

(2) Subsidiary to parent company.

(3) Subsidiary to subsidiary.

Note 3: Regarding percentage of transaction amount to consolidated total operating revenues or total assets, it is computed based on period-end balance of transaction to consolidated total assets for balance sheet accounts and based on accumulated transaction amount for the period to consolidated total operating revenues for income statement accounts.

Note 4: No other transactions of the same type are available for comparison, and the terms of the transaction are handled in accordance with the terms of the agreement between the parties.

Note 5: The disclosure standard is those with a transaction amount of \$10 million or more.

Information on investees

For the year ended December 31, 2022

Table 5

Expressed in thousands of NTD

(Except as otherwise indicated)

	Investee (Notes 1, 2) Location					Shares held a	as at Decembe	er 31, 2022	of the inv	fit (loss) vestee for	Investment income (loss) recognized by the Company for the	
Investor	(Notes 1, 2)	Location	Main business activities	Balance as at December 31, 2022	Balance as at December 31, 2021	Number of shares	Ownership	Book value	December	r 31, 2022	vear ended	Remark
AXIOMTEK CO., LTD.	AXUS		Industrial computer and Embedded Board manufacturing, trading, post-sales service	\$208,240	\$208,240	23,418	100.00	\$828,361	\$	112,271	\$ 112,271	
"	AXGM	Germany	Industrial computer and Embedded Board manufacturing, trading, post-sales service	19,941	19,941	(註3)	100.00	231,507		11,545	11,545	
"	AXBVI	British Virgin Islands	Holding company	156,650	156,650	5,000	100.00	90,994	(6,269)	(6,217)	
"	AXUK	United Kingdom	Industrial computer and Embedded Board manufacturing, trading, post-sales service	8,615	8,615	180,000	100.00	8,461		4,962	4,962	
"	AXJP	Japan	Industrial computer and Embedded Board manufacturing, trading, post-sales service	8,235	8,235	600	100.00	7,957		337	337	
	AXIT	Italy	Industrial computer and Embedded Board manufacturing, trading, post-sales service	56,068	56,068	(Note 3)	100.00	35,782		1,549	(41)	
"	UNI	Laiwan	Automation equipment system set-up and development	29,000	29,000	1,450,000	26.70	17,023	(14,023)	(3,745)	

Note 1: If a public company is equipped with an overseas holding company and takes consolidated financial report as the main financial report according to the local law rules, it can only disclose the information of the overseas holding company about the disclosure of related overseas investee information.

Note 2: If situation does not belong to Note 1, fill in the columns according to the following regulations:

- (1) The columns of 'Investee', 'Location', 'Main business activities', Initial investment amount' and 'Shares held as at December 31, 2022' should fill orderly in the Company's (public company's) information on investees and every directly or indirectly controlled investee's investment information, and note the relationship between the Company (public company) and its investee each (ex. direct subsidiary or indirect subsidiary) in the 'footnote' column.
- (2) The 'Net profit (loss) of the investee for the year ended December 31, 2022' column should fill in amount of net profit (loss) of the investee for this period.
- (3) The 'Investment income (loss) recognized by the Company for the year ended December 31, 2022' column should fill in the Company (public company) recognized investment income (loss) of its direct subsidiary and recognized investment income (loss) of its investee accounted for under the equity method for this period. When filling in recognized investment income (loss) of its direct subsidiary, the Company (public company) should confirm that direct subsidiary's net profit (loss) for this period has included its investment income (loss) which shall be recognized by regulations.

Note 3: Department Ltd.

Information on investments in Mainland China

For the year ended December 31, 2022

Table 6

Expressed in thousands of NTD and foreign currencies

(Except as otherwise indicated)

Investee in Mainland China	Main business activities	Paid-in capital	Investment method (Note 1)	Accumulated amount of remittance from Taiwan to Mainland China as of January 1, 2022	to Mainla Amount ren Taiwan for th Decembe	ed from Taiwan and China/ nitted back to he year ended ar 31, 2022 Remitted back to Taiwan	Accumulated amount of remittance from Taiwan to Mainland China as of December 31, 2022		held by the	Investment income (loss) recognized by the Company for the year ended December 31, 2022 (Note 2)	Book value of investments in Mainland China as of December 31, 2022	of investment	Footnote
Axiomtek Shenzhen	Industrial computer and Embedded Board manufacturing, trading, post-sales service	NT\$ 129,273 (USD 4,207)	註 1(2)	NT\$ 129,273 (USD 4,207)	\$ -	\$ -	NT\$ 129,273 (USD 4,207)	(\$ 6,267)	100.00	(\$ 6,267)	\$ 101,114	\$-	-

Note 1: Investment methods are classified into the following three categories:

(1) Investment in Mainland China companies by remittance through a third region.

(2) Investment in Mainland China companies through a company invested and established in a third region.

(3) Investment in Mainland China companies through an existing company established in a third region.

Note 2: The investment income is calculated based on the financial statements of the Company that have not been audited by the accountant during the same period.

Note 3: In pursuance of Shen-Zi Letter No.09704604680 from the Ministry of Economic Affairs dated August 29, 2008. The amended "Regulations for examination of investments and technical cooperation in Mainland Area" sets the limitation for investments in Mainland China to be higher of net book value or 60% of consolidated net book value.

Note 4: The amount listed in this table is converted into NTD according to the exchange rate of US\$1=30.728 on December 31, 2022.

Note 5: In the preparation of the consolidated financial report, the relevant transactions have been fully written off.

Expressed in thousands of NTD and foreign currencies

Company Name	remittance fr	ed amount of om Taiwan to China as of	Investment amount approved by the Investment Commission of the Ministry of Economic Affairs	Ceiling on investments in Mainland China imposed by th Investment Commission of				
	Decembe	r 31, 2022	(MOEA)	MOE	A			
Axiomtek	\$	129,273		¢	2 1 2 2 2 1 1			
Shenzhen		USD 4,207	USD 4,223	\$	2,132,311			

AXIOMTEK CO., LTD. Major shareholders information For the year ended December 31, 2022

Shares		
Name of	Name of shares held	Ownership (%)
major shareholders		
Advantech	25,542,984	27.97%

Note : The major shareholders information was derived from the data that the Company issued common shares (including treasury shares) and preference shares in dematerialised form which were registered and held by the shareholders above 5% on the last operating date of each quarter and was calculated by Taiwan Depository & Clearing Corporation. The share capital which was recorded on the financial statements may be different from the actual number of shares in dematerialised form due to the difference in the calculation basis.

2022 Independent Auditors' Report (Parent Company Only Financial Statements)

To the Board of Directors and Shareholders of AXIOMTEK CO., LTD.

Opinion

We have audited the accompanying parent company only balance sheets of AXIOMTEK CO., LTD. (hereinafter referred to as "Axiomtek" or "the Company") as at December 31, 2022 and 2021, and the related statements of comprehensive income, of changes in equity and of cash flows for the years then ended, and notes to parent company only financial statements, including a summary of significant accounting policies.

In our opinion, the accompanying parent company only financial statements present fairly, in all material respects, the financial position of the Company as at December 31, 2022 and 2021, and its financial performance and its cash flows for the years then ended in order to comply with the Regulations Governing the Preparations of Financial Reports by Securities Issuers.

Basis for Opinion

We conducted our audits in order to comply with the Regulations Governing Auditing and Attestation of Financial Statements by Certified Public Accountants and generally accepted auditing standards in the Republic of China (ROC GAAS). Our responsibilities under those standards are further described in the Auditor's Responsibilities for the Audit of the Individual Financial Statements section of our report. We are independent of the Company In order to comply with the Code of Professional Ethics for Certified Public Accountants in the Republic of China (the "Code"), and we have fulfilled our other ethical responsibilities in order to comply with the Code. We believe that the audit evidence we have obtained is sufficient and appropriate to provide a basis for our opinion.

Key Audit Matters

Key audit matters are those matters that, in our professional judgment, were of most significance in our audit of the individual financial statements of the current period. These matters were addressed in the context of our audit of the individual financial statements as a whole and, in forming our opinion thereon, we do not provide a separate opinion on these matters.

Key audit matters for the parent company only financial statements for the year ended December 31, 2022 are stated as follows:

Cut off of Operating Revenue

Description

Please refer to Note 4(31) for accounting policy on revenue recognition and Note 6(20) for details of operating revenue.

The Company's operating revenue mainly comes from the manufacture and sale of finished products, and is mainly for export. The operating revenue for export is based on the transaction conditions with customers as the basis for revenue recognition. Different customers have different transaction conditions and revenue recognition procedures. Involving manual judgment by management, for sales transactions before and after the balance sheet date, it is necessary to confirm whether the significant risks and rewards related to the ownership of the goods have been transferred to the customer. Therefore, there is a risk of improper timing of revenue recognition. We considered the cut off of operating revenue as a key audit matter.

How our audit addressed the matter

We have performed primary audit procedures for the above matter as follows:

- 1. Understood and assessed the effectiveness of the internal control of Axiomtek's operating revenue and perform the test of the effectiveness of internal controls over shipping and billing.
- 2. For the details of the export income transaction details for a specific period before and after the balance sheet date, confirm its completeness and perform a cut-off test by random inspection, including confirmation of transaction conditions, verification of relevant supporting documents, and confirmation that sales revenue has been recorded in an appropriate period.

Allowance for Inventory Valuation Losses

Description

Please refer to Note 4(12) for accounting policies on inventory valuation, Note 5(2) for uncertainty of accounting estimates and assumptions in relation to inventory valuation losses and Note 6(3) for details of inventories. As at December 31, 2022, the Company's inventories and allowance for inventory valuation losses amounted to NT\$1,193,561 thousand and NT\$70,000 thousand, respectively.

The Company is primarily engaged in the research and development, manufacturing and sales of industrial computer products. Due to rapid technological innovation and fluctuations in market prices, the Company recognizes inventories at the lower of cost and net realizable value, and the net realizable value is estimated based on historical experience. An allowance for inventory valuation losses is provided for those inventories aged over a certain period of time and individually identified as obsolete or damaged.

As the amounts of inventories are material, the types of inventories vary, and the estimation of net realizable value for individually obsolete or damaged inventories is subject to management's judgment, we considered the allowance for inventory valuation losses as a key audit matter.

How our audit addressed the matter

We have performed primary audit procedures for the above matter as follows:

- 1. Ensured consistent application of Company's accounting policies in relation to allowance for inventory valuation losses and assessed the reasonableness of these policies.
- 2. Evaluated the reasonableness of inventories individually identified as obsolete or damaged with supporting documents, validated the appropriateness of system logic of inventory aging report utilized by management to ensure proper classification of inventories aged over a certain period of time and reperformed the calculation.
- 3. Discussed with management the net realizable value of inventories aged over a certain period of time and individually identified as obsolete or damaged, validated respective supporting documents, and agreed to information obtained from physical inventory.

Other Matter- Audit by the Other Independent Accountants

We did not audit the financial statements of certain investments accounted for under the equity method. These investments accounted for under the equity method amounted to NT \$231,507 thousand and NT \$211,830 thousand, constituting 4.15% and 4.36% of total assets as of December 31, 2022 and 2021, respectively, and other comprehensive income (loss) of subsidiaries, associates, and joint ventures accounted for under equity method amounted to NT\$22,384 thousand and NT\$9,581 thousand, constituting 3.26% and 2.75% of total comprehensive income for the years ended December 31, 2022 and 2021, respectively. The financial statements of these investments accounted for under the equity method were audited by other independent auditors whose reports thereon have been furnished to us and our opinion expressed herein, insofar as it relates to the amounts included in the separate financial statements and information disclosed relative to these investments, is based solely on the reports of other independent auditors.

Responsibilities of Management and Those Charged with Governance for the Parent Company Only Financial Statements

Management is responsible for the preparation and fair presentation of the parent company only financial statements in order to comply with the "Regulations Governing the Preparations of Financial Reports by Securities Issuers", and for such internal control as management determines is necessary to enable the preparation of parent company only financial statements that are free from material misstatement, whether due to fraud or error.

In preparing the parent company only financial statements, management is responsible for assessing the Company's ability to continue as a going concern, disclosing, as applicable, matters related to going concern and using the going concern basis of accounting unless management either intends to liquidate the Company or to cease operations, or has no realistic alternative but to do so.

Those charged with governance, including Audit Committee, are responsible for overseeing the Company's financial reporting process.

Auditor's Responsibilities for the Audit of the Parent Company Only Financial Statements

Our objectives are to obtain reasonable assurance about whether the parent company only financial statements as a whole are free from material misstatement, whether due to fraud or error, and to issue an auditor's report that includes our opinion. Reasonable assurance is a high level of assurance but is not a guarantee that an audit conducted in order to comply with ROC GAAS will always detect a material misstatement when it exists. Misstatements can arise from fraud or error and are considered material if, individually or in the aggregate, they could reasonably be expected to influence the economic decisions of users taken on the basis of these parent company only financial statements.

As part of an audit in order to comply with ROC GAAS, we exercise professional judgment and maintain professional skepticism throughout the audit. We are also:

- 1. Identify and assess the risks of material misstatement of the parent company only financial statements, whether due to fraud or error, design and perform audit procedures responsive to those risks, and obtain audit evidence that is sufficient and appropriate to provide a basis for our opinion. The risk of not detecting a material misstatement resulting from fraud is higher than for one resulting from error, as fraud may involve collusion, forgery, intentional omissions, misrepresentations, or the override of internal control.
- 2. Obtain an understanding of internal control relevant to the audit in order to design audit procedures that are appropriate in the circumstances, but not for the purpose of expressing an opinion on the effectiveness of the Company's internal control.
- 3. Evaluate the appropriateness of accounting policies used and the reasonableness of accounting estimates and related disclosures made by management.
- 4. Conclude on the appropriateness of management's use of the going concern basis of accounting and, based on the audit evidence obtained, whether a material uncertainty exists related to events or conditions that may cast significant doubt on the Company's ability to continue as a going concern. If we conclude that a material uncertainty exists, we are required to draw attention in our auditor's report to the related disclosures in the parent company only financial statements or, if such disclosures are inadequate, to modify our opinion. Our conclusions are based on the audit evidence obtained up to the date of our auditor's report. However, future events or conditions may cause the Company to cease to continue as a going concern.
- 5. Evaluate the overall presentation, structure and content of the parent company only financial statements, including the disclosures, and whether the Parent Company Only financial statements represent the underlying transactions and events in a manner that achieves fair presentation.
- 6. Obtain sufficient appropriate audit evidence regarding the financial information of the entities or business activities within the Company to express an opinion on the parent company only financial statements. We are responsible for the direction, supervision and performance of the Company audit. We remain solely responsible for our audit opinion.

We communicate with those charged with governance regarding, among other matters, the planned scope and timing of the audit and significant audit findings, including any significant deficiencies in internal control that we identify during our audit.

We also provide those charged with governance with a statement that we have complied with relevant ethical requirements regarding independence, and to communicate with them all relationships and other matters that may reasonably be thought to bear on our independence, and where applicable, related safeguards.

From the matters communicated with those charged with governance, we determine those matters that were of most significance in the audit of the parent company only financial statements of the current period and are therefore the key audit matters. We describe these matters in our auditor's report unless law or regulation precludes public disclosure about the matter or when, in extremely rare circumstances, we determine that a matter should not be communicated in our report because the adverse consequences of doing so would reasonably be expected to outweigh the public interest benefits of such communication.

Feng, Ming-Chuan

Wu, Han-Chi

for and on behalf of PricewaterhouseCoopers, Taiwan February 23, 2023

AXIOMTEK CO., LTD. PARENT COMPANY ONLY BALANCE SHEETS DECEMBER 31, 2022 AND 2021 (Expressed in Thousands of New Taiwan Dollars)

				December 31, 20	22	December 31, 2021		
	Assets	Notes		Amount	%	Amount	%	
(Current assets							
1100	Cash and cash equivalents	6(1)	\$	774,147	14	\$ 607,232	12	
1136	Financial assets at amortized cost - current	6(1) and 8		3,000	-	-	-	
1150	Notes receivable	6(2) and 12(2)		5,583	-	5,566	-	
1170	Accounts receivable	6(2) and 12(2)		185,940	3	124,776	3	
1180	Accounts receivable - related parties	6(2),7 and 12(2)		449,061	8	385,570	8	
1200	Other receivables			25,551	1	29,774	1	
1210	Other receivables - related parties	7		104	-	-	-	
1220	Current income tax assets			541	-	46	-	
130X	Inventories	6(3)		1,123,561	20	942,383	19	
1410	Prepayments			16,800	-	13,896	-	
1470	Other current assets			434		595		
11XX	Total current assets			2,584,722	46	2,109,838	43	
1	Non-current assets							
1550	Investments accounted for under equity method	6(4)		1,220,085	22	1,048,731	22	
1600	Property, plant and equipment	6(5)		1,639,967	29	1,548,362	32	
1755	Use rights assets	6(6)		7,936	-	22,680	-	
1760	Investment property	6(8)		37,983	1	38,479	1	
1780	Intangible assets	6(9)		33,560	1	27,891	1	
1840	Deferred income tax assets	6(26)		52,675	1	60,791	1	
1920	Refundable deposits			8,072		5,575		
15XX	Total non-current assets			3,000,278	54	2,752,509	57	
1XXX	Total Assets		\$	5,585,000	100	\$ 4,862,347	100	

(Continued)

AXIOMTEK CO., LTD. <u>PARENT COMPANY ONLY BALANCE SHEETS</u> <u>DECEMBER 31, 2022 AND 2021</u> (Expressed in Thousands of New Taiwan Dollars)

			Ι	December 31, 2022		December 31, 20	021
	Liabilities and Equity	Notes	Amount		%	Amount	%
	Current liabilities						
2100	Short-term borrowings	6(10)	\$	635,300	11	\$ 374,000	8
2130	Contract liabilities - current	6(19)		66,657	1	76,162	2
2150	Notes payables			1,350	-	675	-
2170	Accounts payable			596,615	11	681,480	14
2180	Accounts payable – related parties	7		17,495	-	11,348	-
2200	Other payables	6(11)		308,537	6	287,056	6
2230	Current income tax liabilities			170,401	3	93,353	2
2250	Provisions for liabilities - current			1,539	-	1,152	-
2280	Lease liabilities-current portion			7,302	-	15,799	-
2310	Advance receipts			171	-	84	-
2399	Other current liabilities			3,027		2,207	
21XX	Total current liabilities			1,808,394	32	1,543,316	32
	Non-current liabilit						
2560	Income tax liabilities- non current			8,913	-	30,677	1
2570	Deferred income tax liabilities	6(26)		180,464	3	155,892	3
2580	Lease liabilities-non current			229	-	6,968	-
2640	Accrued pension liabilities	6(13)		32,385	1	46,458	1
2645	Guarantee deposit received			763	-	763	-
25XX	Total non-current liabilities			222,754	4	240,758	5
2XXX	Total liabilities			2,031,148	36	1,784,074	37
	Equity attributable to shareholders of the parent						
	Share capital						
3110	Ordinary shares	6(15)		910,235	16	884,829	18
3140	Advance receipts for share capital	6(15)		13,079	-	75,094	2
	Capital surplus	6(16)					
3200	Capital surplus			633,715	12	533,041	11
	Retained earnings	6(17)					
3310	Legal reserve			615,504	11	576,846	12
3320	Special reserve			76,627	1	38,974	1
3350	Unappropriated retained earnings			1,308,972	24	1,046,116	21
	Other equity	6(18)					
3400	Other equity		(4,280)	-	(76,627)	(2)
3XXX	Total equity			3,553,852	64	3,078,273	63
	Significant commitment and contingent item	9					
	Significant events after the balance sheet date	11					
3X2X	Total Liabilities and Equity		\$	5,585,000	100	\$ 4,862,347	100

AXIOMTEK CO., LTD. PARENT COMPANY ONLY STATEMENTS OF COMPREHENSIVE INCOME FOR THE YEARS ENDED DECEMBER 31, 2022 AND 2021 (Expressed in Thousands of New Taiwan Dollars, Except for Earnings per Share)

			Year ended December 31								
			_	2022			2021				
4000	Items	Notes		Amount	%		Amount	_	%		
4000	Operating revenue	6(19) and 7	\$	5,082,224	100	\$	3,663,800		100		
5000	Operating costs	6(3), (24),	,	2 50 ((12) (71)	,	0.000.405	,	70)		
5000		(25) and 7	(3,586,613) (<u>71</u>)	(2,686,465)	(73)		
5900	Gross profit	<i></i>	,	1,495,611	29	,	977,335	,	27		
5910	Unrealized gain from sale	6(4)	(121,217) (2)	(81,600)	(2)		
5920	Realized gain from sale			81,600	2		87,278	_	2		
5950	Net gross profit			1,455,994	29		983,013	_	27		
	Operating expenses	6(24) and (25)									
6100	Selling expenses		(123,108) (3)	-	94,773)	(3)		
6200	General and administrative expenses		(193,426) (4)	(154,088)	(4)		
6300	Research and development expenses		(567,638) (11)	(485,292)	(13)		
6450	Impairment loss (impairment gain and reversal of	12(2)	,								
	impairment loss) determined in accordance with IFRS 9		(75)	-	(3)	_	-		
6000	Total operating expenses		(884,247) (18)	(734,156)	(_	20)		
6900	Operating profit			571,747	11		248,857	_	7		
	Non-operating income and expenses										
7100	Interest income	6(20)		5,442	-		2,203		-		
7010	Other income	6(21)		33,571	1		12,921		-		
7020	Other gains and losses	6(22)		24,680	1		66,904		2		
7050	Finance costs	6(23)	(5,637)	-	(3,980)		-		
7070	Share of profit of associates and joint ventures	6(4)									
	accounted for under equity method			119,112	2		144,571	_	4		
7000	Total non-operating income and expenses			177,168	4		222,619	_	6		
7900	Profit before income tax			748,915	15		471,476		13		
7950	Income tax expenses	6(26)	(146,278) (3)	(80,561)	(_	2)		
8200	Net Income		\$	602,637	12	\$	390,915	_	11		
	Other comprehensive income										
	Components of other comprehensive income that will										
	not be reclassified to profit or loss										
8311	Remeasurements of defined benefit plan	6(13)	\$	12,778	-	(\$	3,986)		-		
8330	Share of other comprehensive income of associates and	6(4)									
	joint ventures accounted for using equity method,										
	components of other comprehensive income that will			1 425		(1 1 4 4)				
8349	not be reclassified to profit or loss Income tax relating to components of other	$\epsilon(2\epsilon)$		1,425	-	C	1,144)		-		
0349	comprehensive income	6(26)	(2,556)	_		797		_		
	Components of other comprehensive income that will		(2,550)			151				
	be reclassified to profit or loss										
8361	Financial statements translation differences of foreign										
	operations			90,434	2	(47,065)	(1)		
8399	Income tax relating to the components of other	6(26)		,			, ,		,		
	comprehensive income		(18,087)	-		9,413		-		
8300	Other comprehensive income (loss) for the year		\$	83,994	2	(\$	41,985)	(1)		
8500	Total Comprehensive Income		\$	686,631	14	\$	348,930	`_	10		
0200	zowa comprehensive meente		Ŷ	000,001	17	Ψ	510,550	=	10		
9750	Basic earnings per share	6(28)	\$		6.66	\$			4.57		
9850	Diluted earnings per share	6(28)	\$		6.52	\$			4.30		
2000		-()	¥		0.02	Ψ					

AXIOMTEK CO., LTD. PARENT COMPANY ONLY STATEMENTS OF CHANGES IN EQUITY FOR THE YEARS ENDED DECEMBER 31, 2022 AND 2021

(Expressed in Thousands of New Taiwan Dollars)

		Share c	apital					Reta	ined earning	gs			ther equity		
	Notes	Ordinary share	rec	dvance eipts for re capital	Capital surplus	Le	gal reserve	Spec	vial reserve		ppropriated ned earnings	st tr diff	inancial atements anslation ferences of foreign perations	То	tal equity
<u>Year 2021</u> Balance at January 1, 2021		¢ 925.052	¢	22 907	¢ 220.505	¢	546 179	¢	26 (22	¢	010 407	(¢	28.075.)	c	2 (22 779
Profit for the year		\$ 825,953	\$	23,897	\$ 330,595	2	546,178	\$	26,633	\$	919,497	(<u>\$</u>	38,975)	2	5 2,633,778
Other comprehensive income (loss) for the yea		-		-	-		-		-	(390,915	(-	(390,915
Total comprehensive income	.1						-		-	(4,333)	<u>(</u>	37,652)	(41,985)
Appropriations of 2020 earnings							-				386,582	(37,652)		348,930
Legal reserve	6(17)						30,668			(30,668)				
Reversal of special reserve	6(17)	-		-	-		50,008		12,341	$\left(\right)$	12,341)		-		-
Cash dividends	6(17)	_		_	_		_		12,541	\tilde{c}	216,954)		-	(216,954)
Share-based payments	•()	6,690	(2,463)	15,655		-		-	(-	(19,882
Compensation cost of share-based payments		-	(_,,	16,023		-		-		-		-		16,023
Conversion of convertible bonds		52,186		53,660	170,768		-		-		-		-		276,614
Balance at December 31, 2021		\$ 884,829	\$	75,094	\$ 533,041	\$	576,846	\$	38,974	\$	1,046,116	(\$	76,627)	5	5 3,078,273
Year 2022				<u>_</u>			,		<u> </u>		<u>/</u>	`	<u>, , , , , , , , , , , , , , , , , , , </u>		
Balance at January 1, 2022		\$ 884,829	\$	75,094	\$ 533,041	\$	576,846	\$	38,974	\$	1,046,116	(\$	76,627)	5	5 3,078,273
Profit for the year		-		-	-		-		-		602,637		-		602,637
Other comprehensive income (loss) for the year	r	-		-	-		-		-		11,647		72,347		83,994
Total comprehensive income		-		-	-		-		-		614,284		72,347		686,631
Appropriations of 2021 earnings															
Legal reserve	6(17)	-		-	-		38,658		-	(38,658)		-		-
Special reserve	6(17)	-		-	-		-		37,653	(37,653)		-		-
Cash dividends	6(17)	-		-	-		-		-	(275,117)		-	(275,117)
Share-based payments		8,910		13,079	30,191		-		-		-		-		52,180
Compensation cost of share-based payments		-		-	11,829		-		-		-		-		11,829
Conversion of convertible bonds		16,496	(75,094)	58,598		-		-		-		-		-
Change in Capital Surplus-others		<u> </u>			56		-								56
Balance at December 31, 2022		\$ 910,235	\$	13,079	\$ 633,715	\$	615,504	\$	76,627	\$	1,308,972	(\$	4,280)		3,553,852

AXIOMTEK CO., LTD. PARENT COMPANY ONLY STATEMENTS OF CASH FLOWS FOR THE YEARS ENDED DECEMBER 31, 2022 AND 2021 (Expressed in Thousands of New Taiwan Dollars)

	Years ended D				December 31				
	Notes		2022		2021				
CASH FLOWS FROM OPERATING ACTIVITIES									
Profit before tax		\$	748,915	\$	471,476				
Adjustments		4	, .0,, .0	Ŷ	.,,,,,,				
Adjustments to reconcile profit (loss)									
Depreciation	6(5), (6) and (24))	61,666		62,179				
Depreciation from investment Property	6(8) and (22)		496		541				
Amortization	6(9) and (24)		15,067		12,049				
Expected credit impairment losses/ Reversal of allowance for doubtful accounts	12(2)		75		3				
Impairment loss on other assets	6(22)		2,000		-				
Interest expense	6(23)		5,637		3,980				
Interest income	6(20)	(5,442)	(2,203)				
Compensation cost of share-based payments	6(24) and (25)	,	9,380		12,912				
Share of profit of associates and joint ventures	6(4)		-		-				
accounted for under equity method		(119,112)	(144,571)				
Loss (gain) on disposal of equipment	6(22)		-	(120)				
Gain on disposal of investments	6(22)	(11)	(295)				
Gain on disposal of investment assets	6(22)		-	(78,854)				
Unrealized profit from sales			39,617	(5,678)				
Changes in assets/liabilities relating to operating									
activities									
Changes in assets relating to operating activities					205				
Financial assets at fair value through profit or loss		,	11	,	295				
Notes receivable		(17)		2,618)				
Accounts receivable (including related parties)		(124,730)	(161,407)				
Other receivables (including related parties)		,	8,351	(15,469)				
Inventories		(181,178)		511,038)				
Prepayments		(2,905)	(2,306)				
Other current assets			162		175				
Changes in liabilities relating to operating activities		,	0.505		4.6.4=0				
Contract liabilities		(9,505)	,	46,478				
Notes payables		,	675	(322)				
Accounts payable (including related parties)		(78,718)		464,046				
Other payables			12,124	,	45,374				
Other current assets		,	906	(12,354)				
Accrued pension liabilities		(1,295)	(1,392)				
Cash inflow generated from operations			382,169		180,881				
Receipt of interest		,	3,660	,	2,352				
Payment of interest		(5,468)	(874)				
Payment of income tax		(79,444)	(17,390)				
Net cash flows provided by operating activities			300,917		164,969				

(Continued)

AXIOMTEK CO., LTD. PARENT COMPANY ONLY STATEMENTS OF CASH FLOWS FOR THE YEARS ENDED DECEMBER 31, 2022 AND 2021 (Expressed in Thousands of New Taiwan Dollars)

	Years ended			December 31				
	Notes		2022	2021				
CASH FLOWS FROM INVESTING ACTIVITIES								
Financial assets at amortized cost - current		(\$	3,000)	\$ -				
Other receivables (including related parties)			-	84,350				
Acquisition of property, plant and equipment	6(28)	(132,650)	(575,515)				
Proceeds from disposal of equipment			34	120				
Proceeds from disposal of investment properties			-	125,027				
Acquisition of intangible assets	6(9)	(20,736)	(17,811)				
Increase in refundable deposits		(40)	163				
Net cash flows provided by (used in) investing activities		(156,392)	(383,666)				
CASH FLOWS FROM FINANCING ACTIVITIES								
Proceeds from short -term borrowings			4,505,600	1,013,592				
Redemption of short -term borrowings		(4,244,300)	(639,592)				
Payment of cash dividends	6(17)	(275,117)	(216,954)				
Proceeds from exercise of employee stock options	6(14)		52,180	19,882				
Payment of lease liabilities		(16,029)	(16,663)				
Proceeds from bonds payable			-	(2,300)				
Proceeds from disposal of employee stock ownership trust			56					
Net cash flows provided by (used in) financing activities			22,390	157,965				
Increase (Decrease) in cash and cash equivalents			166,915	(60,732)				
Cash and cash equivalents at beginning of year			607,232	667,964				
Cash and cash equivalents at end of year		\$	774,147	\$ 607,232				

AXIOMTEK CO., LTD. NOTES TO PARENT COMPANY ONLY FINANCIAL STATEMENTS DECEMBER 31, 2022 AND 2021 (Expressed in thousands of New Taiwan dollars)

1. ORGANIZATION AND OPERATIONS

Axiomtek Co., Ltd. (hereinafter referred to as "the Company" or "Axiomtek") was incorporated in the Republic of China (R.O.C) in May 1990 and the Company's common shares were officially listed on the Taipei Exchange on April 28, 2005. The Company is mainly engaged in designing, manufacturing and sales of PC-based industrial computer products and peripherals. The Company provides product lines of Industrial PCs (IPCs), Single Board Computers (SBCs), System on Modules (SoMs), Fanless and Rugged Embedded Systems (eBOX and rBOX), Intelligent Transportation Systems (tBOX and UST), Industrial IoT Gateway, Industrial EtherCAT Master solution, Touch Panel Computers (TPCs), Medical Panel Computers (MPCs), Digital Signage Solutions (DSSs), and Network Appliances (NAs) products.

2. <u>THE DATE OF AUTHORISATION FOR ISSUANCE OF THE PARENT COMPANY ONLY</u> <u>FINANCIAL STATEMENTS AND PROCEDURES FOR AUTHORISATION</u>

The parent company only financial statements were authorized for issuance by the Board of Directors on February 23, 2023.

3. <u>APPLICATION OF NEW STANDARDS, AMENDMENTS AND INTERPRETATIONS</u>

(1) Effect of the adoption of new issuances of or amendments to International Financial Reporting Standards ("IFRS") as endorsed by the Financial Supervisory Commission ("FSC").

New standards, interpretations and amendments endorsed by the FSC effective from 2022 are as follows:

	Effective date by International Accounting
	e
New Standards, Interpretations and Amendments	Standards Board
Amendments to IFRS 3, 'Reference to the conceptual framework'	January 1, 2022
Amendments to IAS 16, 'Property, plant and equipment: proceeds	January 1, 2022
before intended use'	
Amendments to IAS 37, 'Onerous contracts – cost of fulfilling a	January 1, 2022
contract'	
Annual improvements to IFRS Standards 2018–2020	January 1, 2022
The above standards and interpretations have no significant in	mpact on the Company's
financial condition and financial performance based on the Compan	

(2) Effect of new issuances of or amendments to IFRSs as endorsed by the FSC but not yet adopted by the Company.

New standards, interpretations and amendments endorsed by the FSC effective from are 2023 as follows:

	Effective date by
	International Accounting
New Standards, Interpretations and Amendments	Standards Board
Amendments to IAS 1, 'Disclosure of accounting policies'	January 1, 2023
Amendments to IAS 8, 'Definition of accounting estimates'	January 1, 2023
Amendments to IAS 12, 'Deferred tax related to assets and	January 1, 2023
liabilities arising from a single transaction'	

The above standards and interpretations have no significant impact to the Company's financial condition and financial performance based on the Company's assessment.

(3) IFRSs issued by IASB but not yet endorsed by the FSC

New standards, interpretations and amendments issued by IASB but not yet included in the IFRSs as endorsed by the FSC are as follows:

	Effective date by
	International Accounting
New Standards, Interpretations and Amendments	Standards Board
Amendments to IFRS 10 and IAS 28, 'Sale or contribution of	To be determined by
assets between an investor and its associate or joint venture'	International Accounting
	Standards Board
Amendments to IFRS 16, 'Lease liability in a sale and	January 1, 2024
leaseback'	
IFRS 17, 'Insurance contracts'	January 1, 2023
Amendments to IFRS 17, 'Insurance contracts'	January 1, 2023
Amendment to IFRS 17, 'Initial application of IFRS 17 and	January 1, 2023
IFRS 9 – comparative information'	
Amendments to IAS 1, 'Classification of liabilities as current	January 1, 2024
or noncurrent'	
Amendments to IAS 1, "Non-current liabilities with	January 1, 2024
covenants"	
The above standards and interpretations have no significant	t impact to the Company's

The above standards and interpretations have no significant impact to the Company's financial condition and financial performance based on the Company's assessment.

4. SUMMARY OF SIGNIFICANT ACCOUNTING POLICIES

The principal accounting policies applied in the preparation of the parent company only financial statements are set out below. These policies have been consistently applied to all the periods presented, unless otherwise stated.

(1) <u>Statement of compliance</u>

These separate financial statements have been prepared in accordance with the Regulations Governing the Preparation of Financial Statements by Securities Issuers.

(2) <u>Basis of preparation</u>

- A. Except for the following items, the parent company only financial statements have been prepared under the historical cost convention:
 - (A) Financial assets and financial liabilities (including derivative instruments) at fair value through profit or loss.
 - (B) Defined benefit liabilities recognized based on the net amount of pension fund assets less present value of defined benefit obligation.
 - B. The preparation of financial statements in conformity with IFRSs requires the use of certain critical accounting estimates. It also requires management to exercise its

judgement in the process of applying the Company's accounting policies. The areas involving a higher degree of judgement or complexity, or areas where assumptions and estimates are significant to the parent company only financial statements are disclosed in Note 5.

(3) <u>Foreign currency translation</u>

Items included in the financial statements of each of the Company's entities are measured using the currency of the primary economic environment in which the entity operates (the "functional currency"). The parent company only financial statements are presented in New Taiwan dollars (NTD), which is the Company's functional and the Company's presentation currency.

- A. Foreign currency transactions and balances
 - (A) Foreign currency transactions are translated into the functional currency using the exchange rates prevailing at the dates of the transactions or valuation where items are remeasured. Foreign exchange gains and losses resulting from the settlement of such transactions are recognized in profit or loss in the period in which they arise.
 - (B) Monetary assets and liabilities denominated in foreign currencies at the period end are retranslated at the exchange rates prevailing at the balance sheet date. Exchange differences arising upon re-translation at the balance sheet date are recognized in profit or loss.
 - (C) Non-monetary assets and liabilities denominated in foreign currencies held at fair value through profit or loss are re-translated at the exchange rates prevailing at the balance sheet date; their translation differences are recognized in profit or loss. Non-monetary assets and liabilities denominated in foreign currencies held at fair value through other comprehensive income are re-translated at the exchange rates prevailing at the balance sheet date; their translation differences are recognized in other comprehensive income. However, nonmonetary assets and liabilities denominated in foreign currencies that are not measured at fair value are translated using the historical exchange rates at the dates of the initial transactions.
 - (D) Foreign exchange gains and loss based on the nature of those transactions are presented in the statement of comprehensive income within other gains and losses.
- B. Translation of foreign operations
 - (A) The operating results and financial position of all the Company entities, associates and joint arrangements that have a functional currency different from the presentation currency are translated into the presentation currency as follows:
 - iv. Assets and liabilities for each balance sheet presented are translated at the closing exchange rate at the date of that balance sheet;
 - v. Income and expenses for each statement of comprehensive income are translated at average exchange rates of that period; and
 - vi. All resulting exchange differences are recognized in Exchange differences on translation of foreign operations.
 - (B) When the foreign operation partially disposed of or sold is a subsidiary, cumulative exchange differences that were recorded in other comprehensive income are proportionately transferred to the non-controlling interests in this foreign operation. In addition, if the Company still retains partial interests in the former foreign subsidiary after losing control of the former foreign subsidiary, such transactions should be accounted for as disposal of all interest in these foreign operations.
 - (C) Goodwill and fair value adjustments arising on the acquisition of a foreign entity are treated as assets and liabilities of the foreign entity and translated at the closing exchange rates at the balance sheet date.

(4) <u>Classification of current and non-current items</u>

- A. Assets that meet one of the following criteria are classified as current assets; otherwise, they are classified as non-current assets:
 - (A) Assets arising from operating activities that are expected to be realized, or are intended to be sold or consumed within the normal operating cycle;
 - (B) Assets held mainly for trading purposes;
 - (C) Assets that are expected to be realized within twelve months from the balance sheet date;
 - (D) Cash and cash equivalents, excluding restricted cash and cash equivalents and those that are to be exchanged or used to pay off liabilities more than twelve months after the balance sheet date.

All assets that do not meet the above criteria are classified as non -current assets.

- B. Liabilities that meet one of the following criteria are classified as current liabilities; otherwise, they are classified as non-current liabilities:
 - (A) Liabilities that are expected to be paid off within the normal operating cycle;
 - (B) Liabilities arising mainly from trading activities;
 - (C) Liabilities that are to be paid off within twelve months from the balance sheet date;
 - (D) Liabilities for which the repayment date cannot be extended unconditionally to more than twelve months after the balance sheet date. Terms of a liability that could, at the option of the counterparty, result in its settlement by the issue of equity instruments do not affect its classification.

All liabilities that do not meet the above criteria are classified as non-current liabilities.

(5) <u>Cash equivalent</u>

Cash equivalents refer to short-term, highly liquid investments that are readily convertible to known amounts of cash and are subject to an insignificant risk of changes in value. Time deposits that meet the above definition and are held for the purpose of meeting short-term cash commitments in operations are classified as cash equivalents.

- (6) <u>Financial assets at fair value through profit or loss</u>
 - A. Financial assets at fair value through profit or loss are financial assets that are not measured at amortized cost or fair value through other comprehensive income.
 - B. On a regular way purchase or sale basis, financial assets at fair value through profit or loss are recognized and derecognized using trade date accounting.
 - C. At initial recognition, the Company measures the financial assets at fair value and recognizes the transaction costs in profit or loss. The Company subsequently measures the financial assets at fair value, and recognizes the gain or loss in profit or loss.
 - D. The Company recognizes the dividend income when the right to receive payment is established, future economic benefits associated with the dividend will flow to the Company and the amount of the dividend can be measured reliably.
- (7) <u>Financial assets measured at amortized costs</u>

The Company's time deposits which do not fall under cash equivalents are those with a short maturity period and are measured at initial investment amount as the effect of discounting is immaterial.

- (8) <u>Accounts and notes receivable</u>
 - A. Accounts and notes receivable entitle the Company a legal right to receive consideration in exchange for transferred goods or rendered services.

- B. The short-term accounts and notes receivable without bearing interest are subsequently measured at initial invoice amount as the effect of discounting is immaterial.
- (9) <u>Impairment of financial assets</u>

For debt instruments measured at fair value through other comprehensive income and accounts receivable that have a significant financing component, at each end of the financial reporting period, the Company recognizes the impairment provision for 12 months expected credit losses if there has not been a significant increase in credit risk since initial recognition or recognizes the impairment provision for the lifetime expected credit losses (ECLs) if such credit risk has increased since initial recognition after taking into consideration all reasonable and verifiable information that includes forecasts. On the other hand, for accounts receivable or contract assets that do not contain a significant financing component, the Company recognizes the impairment provision for lifetime ECLs.

(10) Derecognition of financial assets

The Company derecognizes a financial asset when the contractual rights to receive the cash flows from the financial asset expire.

(11) Operating leases (lessor)

Lease income from an operating lease (net of any incentives given to the lessee) is recognized in profit or loss on a straight-line basis over the lease term.

(12) Inventories

Inventories are stated at the lower of cost and net realizable value. Cost is determined using the weighted-average method. The cost of finished goods and work in progress comprises raw materials, direct labor, other direct costs and related production overheads (allocated based on normal operating capacity). It excludes borrowing costs. The item by item approach is used in applying the lower of cost and net realizable value. Net realizable value is the estimated selling price in the ordinary course of business, less the estimated cost of completion and applicable variable selling expenses.

- (13) Investments accounted for under equity method
 - A. Subsidiaries are all entities (including structured entity) controlled by the Company. The Company controls an entity when the Company is exposed, or has rights, to variable returns from its involvement with the entity and has the ability to affect those returns through its power over the entity.
 - B. Unrealized gains on transactions between the Company and its subsidiaries are eliminated to the extent of the Company's interest in the subsidiaries. Accounting policies of subsidiaries have been adjusted where necessary to ensure consistency with the policies adopted by the Company.
 - C. The Company's share of its subsidiaries' post-acquisition profits or losses is recognized in profit or loss, and its share of post-acquisition movements in other comprehensive income is recognized in other comprehensive income. When the Company's share of losses in a subsidiary equal or exceeds its interest in the subsidiary, the Company should continue to recognize losses in proportion to its ownership.
 - D. When the Company loses control of a subsidiary, the Company remeasures any investment retained in the former subsidiary at its fair value. That fair value is regarded as the fair value on initial recognition of a financial asset or the cost on initial recognition of the associate or joint venture. Any difference between fair value and carrying amount is recognized in profit or loss. All amounts previously recognized in other comprehensive income in relation to the subsidiary are reclassified to profit or loss, on

the same basis as would be required if all the related assets or liabilities were disposed of. That is, other comprehensive income in relation to the subsidiary should be reclassified to profit or loss.

- E. Associates are all entities over which the Company has significant influence but not control. In general, it is presumed that the investor has significant influence, if an investor holds, directly or indirectly 20% or more of the voting power of the investee. Investments in associates are accounted for using the equity method and are initially recognized at cost.
- F. The Company's share of its associates' post-acquisition profits or losses is recognized in profit or loss, and its share of post-acquisition movements in other comprehensive income is recognized in other comprehensive income. When the Company's share of losses in an associate equal or exceeds its interest in the associate, including any other unsecured receivables, the Company does not recognize further losses, unless it has incurred legal or constructive obligations or made payments on behalf of the associate.
- G. When changes in an associate's equity do not arise from profit or loss or other comprehensive income of the associate and such changes do not affect the Company's ownership percentage of the associate, the Company recognizes change in ownership interests in the associate in "capital surplus" in proportion to its ownership.
- H. Unrealized gains on transactions between the Company and its associates are eliminated to the extent of the Company's interest in the associates. Unrealized losses are also eliminated unless the transaction provides evidence of an impairment of the asset transferred. Accounting policies of associates have been adjusted where necessary to ensure consistency with the policies adopted by the Company.
- I. When the Company disposes its investment in an associate and loses significant influence over this associate, the amounts previously recognized in other comprehensive income in relation to the associate, are reclassified to profit or loss, on the same basis as would be required if the relevant assets or liabilities were disposed of. If it retains significant influence over this associate, the amounts previously recognized in other comprehensive income in relation to the associate are reclassified to profit or loss, proportionately in accordance with the aforementioned approach.
- J. According to "Regulations Governing the Preparation of Financial Reports by Securities Issuers", profit and other comprehensive income in the separate financial statements should be the same as profit and other comprehensive income attributable to shareholders of the parent in the parent company only financial statements, and the equity in the separate financial statements should be the same as the equity attributable to shareholders of the parent in the parent company only financial statements.
- (14) Property, plant and equipment
 - A. Property, plant and equipment are initially recorded at cost. Borrowing costs incurred during the construction period are capitalized.
 - B. Subsequent costs are included in the asset's carrying amount or recognized as a separate asset, as appropriate, only when it is probable that future economic benefits associated with the item will flow to the Company and the cost of the item can be measured reliably. The carrying amount of the replaced part is derecognized. All other repairs and maintenance are charged to profit or loss during the financial period in which they are incurred.

- C. Land is not depreciated. Other property, plant and equipment apply cost model and are depreciated using the straight-line method to allocate their cost over their estimated useful lives. Each part of an item of property, plant, and equipment with a cost that is significant in relation to the total cost of the item must be depreciated separately.
- D. The assets' residual values, useful lives and depreciation methods are reviewed, and adjusted if appropriate, at each financial year-end. If expectations for the assets' residual values and useful lives differ from previous estimates or the patterns of consumption of the assets' future economic benefits embodied in the assets have changed significantly, any change is accounted for as a change in estimate under IAS 8, 'Accounting Policies, Changes in Accounting Estimates and Errors', from the date of the change.

The estimated useful lives of property, plant and equipment are as follows:

Buildings	3 -	50 years
Machinery	3 -	20 years
Tools	2 -	5 years
Testing equipment	2 -	8 years
Office Equipment	2 -	10 Years
Leasehold improvements	2 -	10 Years
Other equipment	3 -	10 Years

(15) Leasing arrangements (lessee) - right-of-use assets/ lease liabilities

- D. Leases are recognised as a right-of-use asset and a corresponding lease liability at the date at which the leased asset is available for use by the Company. For short-term leases or leases of low value assets, lease payments are recognised as an expense on a straight-line basis over the lease term.
- E. Lease liabilities include the net present value of the remaining lease payments at the commencement date, discounted using the incremental borrowing interest rate. Lease payments are comprised of the following:
 - (C) Fixed payments, less any lease incentives receivable; and
 - (D) Variable lease payments that depend on an index or a rate.

The Company subsequently measures the lease liability at amortised cost using the interest method and recognises interest expense over the lease term. The lease liability is remeasured and the amount of remeasurement is recognised as an adjustment to the right-of-use asset when there are changes in the lease term or lease payments and such changes do not arise from contract modifications.

- F. At the commencement date, the right-of-use asset is stated at cost comprising the following:
 - (D) The amount of the initial measurement of lease liability;
 - (E) Any lease payments made at or before the commencement date; and
 - (F) Any initial direct costs incurred by the lessee.

The right-of-use asset is measured subsequently using the cost model and is depreciated from the commencement date to the earlier of the end of the asset's useful life or the end of the lease term. When the lease liability is remeasured, the amount of remeasurement is recognised as an adjustment to the right-of-use asset.

(16) Investment property

An investment property is stated initially at its cost and measured subsequently using the cost model. Except for land, investment property is depreciated on a straight-line basis over its estimated useful life of 2 to 23 years.

(17) Intangible assets

A. Trademark

Trademark is stated at cost and amortized on a straight-line basis over its estimated useful life of 2 to 10 years.

- B. Computer software Computer software is stated at cost and amortized on a straight-line basis over its estimated useful life of 2 to 10 years.
- C. Goodwill Goodwill arises in a business combination accounted for by applying the acquisition method.

(18) Impairment of non-financial assets

- A. The Company assesses at each balance sheet date the recoverable amounts of those assets where there is an indication that they are impaired. An impairment loss is recognized for the amount by which the asset's carrying amount exceeds its recoverable amount. The recoverable amount is the higher of an asset's fair value less costs to sell or value in use. Except for goodwill, when the circumstances or reasons for recognizing impairment loss for an asset in prior years no longer exist or diminish, the impairment loss is reversed. The increased carrying amount due to reversal should not be more than what the depreciated or amortized historical cost would have been if the impairment had not been recognized.
- B. The recoverable amounts of goodwill shall be evaluated periodically. An impairment loss is recognized for the amount by which the asset's carrying amount exceeds its recoverable amount. Impairment loss of goodwill previously recognized in profit or loss shall not be reversed in the following years.
- C. For the purpose of impairment testing, goodwill acquired in a business combination is allocated to each of the cash-generating units, or group of cash-generating units, that is/are expected to benefit from the synergies of the business combination. Each unit or group of units to which the goodwill is allocated represents the lowest level within the entity at which the goodwill is monitored for internal management purposes. Goodwill is monitored at the operating segment level.

(19) Borrowings

Borrowings comprise long-term and short-term bank borrowings. Borrowings are recognized initially at fair value, net of transaction costs incurred. Borrowings are subsequently stated at amortized cost; any difference between the proceeds net of transaction costs and the redemption value is recognized in profit or loss over the period of the borrowings using the effective interest method.

- (20) Notes payable and accounts payable
 - A. Accounts payable are liabilities for purchases of raw materials, goods or services and notes payable are those resulting from operating and non-operating activities.
 - B. The short-term notes and accounts payable without bearing interest are subsequently measured at initial invoice amount as the effect of discounting is immaterial.
- (21) <u>Convertible bonds payable</u>

Convertible corporate bonds issued by the Company contain conversion options (that is, the bondholders have the right to convert the bonds into the Company's common shares by

exchanging a fixed amount of cash for a fixed number of common shares), call options and put options. The Company classifies the bonds payable and derivative features embedded in convertible corporate bonds on initial recognition as a financial asset, a financial liability or an equity instrument ('capital surplus - stock options') in accordance with the substance of the contractual arrangement and the definitions of a financial asset, a financial liability and an equity instrument. Convertible corporate bonds are accounted for as follows:

- A. Call options and put options embedded in convertible corporate bonds are recognized initially at net fair value as 'financial assets or financial liabilities at fair value through profit or losses. They are subsequently remeasured and stated at fair value on each balance sheet date; the gain or loss is recognized as 'gain or loss on valuation of financial assets or financial liabilities at fair value through profit or losses.
- B. Bonds payable of convertible corporate bonds is initially recognized at fair value and subsequently stated at amortized cost. Any difference between the proceeds and the redemption value is accounted for as the premium or discount on bonds payable/ preference share liabilities and presented as an addition to or deduction from bonds payable, which is amortized in profit or loss as an adjustment to the 'finance costs' over the period of bond circulation using the effective interest method.
- C. Conversion options embedded in convertible corporate bonds issued by the Company, which meet the definition of an equity instrument, are initially recognized in 'capital surplus stock options' at the residual amount of total issue price less amounts of 'financial assets or financial liabilities at fair value through profit or loss' and 'bonds payable net' as stated above. Conversion options are not subsequently remeasured.
- D. Any transaction costs directly attributable to the issuance of convertible corporate bonds are allocated to the liability and equity components in proportion to the allocation of proceeds.
- E. When bondholders exercise conversion options, the liability component of the bonds (including 'bonds payable' and 'financial assets or financial liabilities at fair value through profit or loss') shall be remeasured on the conversion date. The book value of common shares issued due to the conversion shall be based on the adjusted book value of the above-mentioned liability component plus the book value of capital surplus stock options.

(22) Non-hedging and embedded derivatives

- A. Non-hedging derivatives are initially recognized at fair value on the date a derivative contract is entered into and recorded as financial assets or financial liabilities at fair value through profit or loss. They are subsequently remeasured at fair value and the gains or losses are recognized in profit or loss.
- B. A mixed contract of financial assets embedded in derivatives, at the time of the original recognition, determines that the overall hybrid tool is classified as financial assets measured at fair value through gains and losses, financial assets measured at fair value through other gains and losses, and financial assets measured at amortized cost.
- C. The non-financial asset hybrid contract embedded in the derivative instrument determines whether the embedded derivative is closely related to the economic characteristics and risk of the main contract in the original recognition according to the terms of the contract to determine whether to separate or not. When it is closely related, the overall blending tool is treated according to its nature according to appropriate criteria. When it is not closely related, the derivative is separated from the principal contract and is treated as a derivative. The principal contract is treated according to its nature on the basis of appropriate criteria; or the overall recognition at the original recognition is a financial liability measured at fair value through profit or loss.

(23) <u>Derecognition of financial liabilities</u>

A financial liability is derecognized when the obligation under the liability specified in the contract is discharged or cancelled or expires.

(24) Offsetting financial assets and financial liabilities

Financial assets and liabilities are offset and reported in the net amount in the balance sheets when there is a legally enforceable right to offset the recognized amounts and there is an intention to settle on a net basis or realize the asset and settle the liability simultaneously.

(25) Provisions for liabilities

Provisions are recognized when the Company has a present legal or constructive obligation as a result of past events, and it is probable that an outflow of economic resources will be required to settle the obligation and the amount of the obligation can be reliably estimated. Provisions are measured at the present value of the expenditures expected to be required to settle the obligation at the end of the financial reporting period, which is discounted using a pre-tax discount rate that reflects the current market assessments of the time value of money and the risks specific to the obligation. When discounting is used, the increase in the provision due to passage of time is recognized as interest expense. Provisions are not recognized for future operating losses.

- (26) Employee benefits
 - A. Short-term employee benefits

Short-term employee benefits are measured at the undiscounted amount of the benefits expected to be paid in respect of service rendered by employees in a period and should be recognized as expenses in that period when the employees render service.

- B. Pensions
 - (A) Defined contribution plans

For defined contribution plans, the Company has no legal or constructive obligation to make additional contributions after a fixed amount is contributed to a public or privately managed and independent pension fund. The contributions are recognized as pension expenses when they are due on an accrual basis. Prepaid contributions are recognized as an asset to the extent of a cash refund or a reduction in the future payments.

- (B) Defined benefit plans
 - i. Defined benefit plans are different from defined contribution plans. The amount of pension benefits for employees at retirement is often dependent upon one or more factors, such as age, length of service and salary amount. Net obligation under a defined benefit plan is defined as the present value of an amount of pension benefits that employee will receive on retirement for their services with the Company in current period or prior periods. The liability recognized in the balance sheet in respect of defined benefit pension plans is the present value of the defined benefit obligation at the balance sheet date less the fair value of plan assets. The net defined benefit obligation is calculated annually by independent actuaries using the projected unit credit method. The rate used to discount is determined by using interest rates of high-quality corporate bonds that are denominated in the currency in which the benefits will be paid, and that have terms to maturity approximating to the terms of the related pension liability; when there is no deep market in high-quality corporate bonds, the Company uses interest rates of government bonds (at the balance sheet date) instead.

- ii. Remeasurements arising on defined benefit plans are recognized in other comprehensive income in the period in which they arise and are recorded as retained earnings.
- (C) Employees' compensation and directors' remuneration

Employees' compensation and directors' remuneration are recognized as expenses and liabilities, provided that such recognition is required under legal or constructive obligation and those amounts can be reliably estimated. Any difference between the resolved amounts and the subsequently actual distributed amounts is accounted for as changes in estimates. If employee compensation is distributed by shares, the Company calculates the number of shares based on the closing price at the previous day of the board meeting resolution.

(27) Employee share-based payment

For the equity-settled share-based payment arrangements, the employee services received are measured at the fair value of the equity instruments granted at the grant date, and are recognized as compensation cost over the vesting period, with a corresponding adjustment to equity. The fair value of the equity instruments granted shall reflect the impact of market vesting conditions and nonmarket vesting conditions. Compensation cost is subject to adjustment based on the service conditions that are expected to be satisfied and the estimates of the number of equity instruments that are expected to vest under the non-market vesting conditions at each balance sheet date. Ultimately, the amount of compensation cost recognized is based on the number of equity instruments that eventually vest.

- (28) Income tax
 - A. The tax expense for the period comprises current and deferred tax. Tax is recognized in profit or loss, except to the extent that it relates to items recognized in other comprehensive income or items recognized directly in equity, in which cases the tax is recognized in other comprehensive income or equity.
 - B. The current income tax expense is calculated on the basis of the tax laws enacted or substantively enacted at the balance sheet date in the countries where the Company and its subsidiaries operate and generate taxable income. Management periodically evaluates positions taken in tax returns with respect to situations in accordance with applicable tax regulations. It establishes provisions where appropriate based on the amounts expected to be paid to the tax authorities. An additional tax is levied on the unappropriated retained earnings and is recorded as income tax expense in the year the stockholders resolve to retain the earnings.
 - C. Deferred tax is recognized, using the balance sheet liability method, on temporary differences arising between the tax bases of assets and liabilities and their carrying amounts in the balance sheet. However, the deferred tax is not accounted for if it arises from initial recognition of goodwill or of an asset or liability in a transaction other than a business combination that at the time of the transaction affects neither accounting nor taxable profit or loss. Deferred tax is provided on temporary differences arising on investments in subsidiaries and associates, except where the timing of the reversal of the temporary difference is controlled by the Company and it is probable that the temporary difference will not reverse in the foreseeable future. Deferred tax is determined using tax rates (and laws) that have been enacted or substantially enacted by the balance sheet date and are expected to apply when the related deferred tax asset is realized or the deferred tax liability is settled.
 - D. Deferred tax assets are recognized only to the extent that it is probable that future taxable profit will be available against which the temporary differences can be utilized. At each

balance sheet date, unrecognized and recognized deferred tax assets are reassessed.

- E. Current income tax assets and liabilities are offset and the net amount reported in the balance sheet when there is a legally enforceable right to offset the recognized amounts and there is an intention to settle on a net basis or realize the asset and settle the liability simultaneously. Deferred tax assets and liabilities are offset on the balance sheet when the entity has the legally enforceable right to offset current tax assets against current tax liabilities and they are levied by the same taxation authority on either the same entity or different entities that intend to settle on a net basis or realize the asset and settle the liability simultaneously.
- F. A deferred tax asset shall be recognized for the carryforward of unused tax credits resulting from acquisitions of equipment or technology and research and development expenditures to the extent that it is possible that future taxable profit will be available against which the unused tax credits can be utilized.
- (29) Share Capital

Ordinary shares are classified as equity. Incremental costs directly attributable to the issue of new shares or stock options are shown in equity as a deduction from the proceeds.

(30) <u>Dividends</u>

Dividends are recorded in the Company's financial statements in the period in which they are approved by the Board of Directors. Cash dividends are recorded as Other payables; stock dividends are recorded as stock dividends to be distributed and are reclassified to ordinary shares on the effective date of new shares issuance.

- (31) <u>Revenue recognition</u>
 - A. Sales of goods
 - (A) The Company manufactures and sells industrial computer-related products. Sales are recognized when control of the products has transferred, being when the products are delivered to the customers, the customers have full discretion over the channel and price to sell the products, and there is no unfulfilled obligation that could affect the customers' acceptance of the products. Delivery occurs when the products have been shipped to the specific location, the risks of obsolescence and loss have been transferred to the customers, and either the customers have accepted the products in accordance with the sales contract, or the Company has objective evidence that all criteria for acceptance have been satisfied.
 - (B) The sales revenue of industrial computer-related products is recognized according to the quantity of goods purchased by the customer and the price agreed upon after the quotation of the product item. The terms of collection for sales transactions are agreed upon in accordance with the generally accepted commercial transaction terms.
 - (C) The Company's obligation to provide a refund for faulty products under the standard warranty terms is recognized as a provision.
 - (D) A receivable is recognized when the goods are delivered as this is the point in time that the consideration is unconditional because only the passage of time is required before the payment is due.
 - B. Revenue from Labor Services

Revenue from labor services comes from product development and provision of extended warranty and maintenance services. When the transaction results of labor services can be reliably estimated, revenues are recognized based on the level of labor provided.

C. Acquisition of customer contract costs

Although the incremental costs incurred by the Company to obtain a customer contract are expected to be recoverable, the relevant contract period is less than leap year, so these costs are recognized as expenses when incurred.

5. <u>CRITICAL ACCOUNTING JUDGEMENTS, ESTIMATES AND KEY SOURCES OF</u> <u>ASSUMPTION UNCERTAINTY</u>

The preparation of the parent company only financial statements requires management to make critical judgements in applying the Company's accounting policies and make critical assumptions and estimates concerning future events. Assumptions and estimates may differ from the actual results and are continually evaluated and adjusted based on historical experience and other factors. Such assumptions and estimates have a significant risk of causing a material adjustment to the carrying amounts of assets and liabilities within the next financial year; and the related information is addressed below.

(1) Critical judgements in applying the Company's accounting policies

None.

(2) Critical accounting estimates and assumptions

Evaluation of inventories

As inventories are stated at the lower of cost and net realizable value, the Company must determine the net realizable value of inventories on balance sheet date using judgements and estimates. Due to the rapid technology innovation, the Company evaluates the amounts of normal inventory consumption, obsolete inventories or inventories without market selling value on balance sheet date, and writes down the cost of inventories to the net realizable value. Such an evaluation of inventories is principally based on the demand for the products within the specified period in the future. Therefore, there might be material changes to the evaluation.

As of December 31, 2022, the carrying amount of inventories was \$1,123,561.

6. <u>DETAILS OF SIGNIFICANT ACCOUNTS</u>

(1) <u>Cash and cash equivalents</u>

	Decer	mber 31, 2022	Dece	mber 31, 2021
Cash on hand and petty cash	\$	539	\$	469
Checking accounts and demand deposits		284,971		423,267
Time deposits Cash equivalents - Bonds with repurchase		488,637		17,386
agreement		-		166,110
	\$	774,147	\$	607,232

A. The Company transacts with a variety of financial institutions all with high credit quality to disperse credit risk, so it expects that the probability of counterparty default is remote.

B. B. Except for the cash and cash equivalents pledged to others as shown in Note 8 that was transferred to 'financial assets at amortized cost', the Company has no cash and cash equivalents pledged to others.

(2) Notes and accounts receivable (including related parties)

	Decem	ber 31, 2022	December 31, 2021		
Notes receivable	\$	5,583	\$	5,566	
Less: Loss allowance		-		-	
	\$	5,583	\$	5,566	
Accounts receivable	\$	186,053	\$	124,814	
Accounts receivable - related parties		449,061		385,570	
Less: Loss allowance	((113)		38)	
	\$	635,001	\$	510,346	

A. Information relating to the ageing analysis of accounts receivable that were past due is provided in Note 12(2).

B. As of December 31, 2022 and 2021, notes and accounts receivable were all from contracts with customers. And as of January 1, 2021, the balance of receivables from contracts with customers amounted to \$351,925.

- C. The Company does not hold financial assets as security for accounts receivable.
- D. Information relating to credit risk is provided in Note 12(2).

(3) <u>Inventories</u>

	December 31, 2022						
				vance for	_		
				tion loss and			
				on obsolete			
		Cast		low-moving	п		
		Cost	inven	tories	B	ook value	
Raw materials	\$	672,893	(\$	57,237)	\$	615,656	
Work in progress		205,874		-		205,874	
Semi-finished goods		39,091	(6,097)		32,994	
Finished goods		275,703	(6,666)		269,037	
Total	\$	1,193,561	(\$	70,000)	\$	1,123,561	

	December 31, 2021						
				vance for	-		
				tion loss and			
				n obsolete low-moving			
		Cost	inven	U]	Book value	
Raw materials	\$	585,388	(\$	38,954)	\$	546,434	
Work in progress		137,119		-		137,119	
Semi-finished goods		28,422	(3,187)		25,235	
Finished goods		239,030	(6,859)		232,171	
Inventories in transit		1,424	<u>.</u>	_		1,424	
Total	\$	991,383	(\$	49,000)	\$	942,383	

Relevant expenses of inventories recognized as operating costs for the years ended December 31, 2022 and 2021 are as follows:

		nber 31			
		2022	2021		
Cost of revenue Loss on market value decline and obsolete and	\$	3,553,838	\$	2,672,158	
slow-moving inventories		32,775		14,307	
Total	\$	3,586,613	\$	2,686,465	
The Company has no inventories pladged to othe	ra				

The Company has no inventories pledged to others.

(4) Investments accounted for using equity method

	December 31, 2022	December 31, 2021
AXIOM TECHNOLOGY, INC. U.S.A.(AXUS)	\$ 828,361	\$ 672,839
AXIOMTEK DEUTSCHLAND		
GMBH(AXGM)	231,507	211,830
AXIOM TECHNOLOGY (BVI) CO., LTD.(AXBVI)	90,994	97,830
AXIOMTEK ITALIA S.R.L.(AXIT)	35,782	33,908
AXIOMTEK UK LIMITED (AXUK)	8,461	3,482
AXIOMTEK UK LIMITED (AXUK) AXIOMTEK JAPAN CO., LTD.(AXJP)	7,957	7,860
Investments in associates	1,551	7,000
UNIT-INNOVATE TECHNOLOGY CO., LTD.		
(UNI)	17,023	20,982
Total	\$ 1,220,085	\$ 1,048,731

- A. Details of the Company's subsidiaries are provided in Note 4(3) of the Company's 2022 financial statements.
- B. Equity methods used in 2022 and 2021 to recognize Share of profit (loss) of associates and joint ventures accounted for using equity method:

		Years ended December 31						
		2021						
AXUS	\$	112,271 \$	129,703					
AXGM		11,545	16,497					
AXUK		4,962	1,224					
AXJP		337	492					
AXIT	(41)	255					
UNI	(3,745) (5,000)					
AXBVI	(6,217)	1,400					
Total	<u>\$</u>	<u>119,112</u> \$	144,571					

C. Equity methods used in 2022 and 2021 to recognize Share of other comprehensive income of associates and joint ventures accounted for using equity method, components of other comprehensive income that will not be reclassified to profit or loss:

 Years ended December 31					
2022	2021				
\$ 1,425	(\$	1,144)			

D. Details of Unrealized profit from sales of the subsidiaries and their subsidiaries at the end of the period are as follows:

AXIT

	Years ended December 31						
		2022		2021			
AXUS	\$	87,987	\$	53,980			
AXGM		20,558		17,851			
Axiomtek (Shenzhen) Co. Ltd. (AXSZ)		10,252		8,137			
AXIT		2,186		1,613			
UNI		<u>234</u>		19			
Total	\$	121,217	\$	81,600			

(5) <u>Property</u>, plant and equipment

	Land	Buildings	Machinery	Tools	Testing equipment	Office Equipment	Leasehold improvements	Others	Construction in progress	Total
At January 1, 2022										
Cost	\$ 1,031,406	\$ 472,842	\$138,073	\$76,349	\$57,154	\$73,759	\$24,673	\$ 23,292	\$ 2,143	\$1,899,691
Accumulated depreciation		(38,041)	(122,100)	(64,421)	(42,685)	(43,792)	(23,872) (16,418)		(351,329)
	\$ 1,031,406	\$ 434,801	\$ 15,973	\$11,928	\$14,469	\$29,967	\$ 801	\$ 6,874	\$ 2,143	\$1,548,362
2022 Opening net book										
amount	\$ 1,031,406	\$ 434,801	\$ 15,973	\$11,928	\$14,469	\$29,967	\$ 801	\$ 6,874	\$ 2,143	\$1,548,362
Additions	-	-	128	6,102	1,407	2,519	-	4,788	124,824	139,768
Disposals (Cost)	-	-	(2,845)	-	(646)	(1,689)	(2,445) (1,593)	-	(9,218)
Disposals (Accumulated depreciation)	-	-	2,814	-	646	1,689	2,445	1,590	-	9,184
Reclassifications (Cost)	-	-	-	590	-	3,338	-	-	(5,928)	(2,000)
Depreciation		(13,879)	(9,403)	(3,269)	(5,655)	(8,696)	(719) (4,508)		(46,129)
Closing net book amount	\$ 1,031,406	\$ 420,922	\$ 6,667	\$15,351	\$10,221	\$27,128	\$ 82	\$ 7,151	\$121,039	\$1,639,967
At December 31, 2022										
Cost Accumulated	1,031,406	\$ 472,842	\$135,356	\$83,041	\$57,915	\$77,927	\$22,228	\$ 26,487	\$121,039	\$2,028,241
depreciation		(51,920)	(128,689)	(67,690)	(47,694)	(50,799)	(22,146) (19,336)		(388,274)
	\$ 1,031,406	\$ 420,922	\$ 6,667	\$15,351	\$10,221	\$27,128	\$ 82	\$ 7,151	\$121,039	\$1,639,967

	Land	Buildings	Machinery	Tools	Testing equipment	Office Equipment	Leasehold improvements	Others	Construction in progress	Total
At January 1, 2021										
Cost	\$ 535,624	\$ 417,560	\$141,273	\$69,075	\$53,667	\$71,846	\$24,349	\$ 20,271	\$ 1,672	\$1,335,337
Accumulated depreciation	-	(29,229)	(121,007)	(61,569)	(39,098)	(36,672)	(17,416)	(14,006)		(318,997)
	\$ 535,624	\$ 388,331	\$ 20,266	\$ 7,506	\$14,569	\$35,174	\$ 6,933	\$ 6,265	\$ 1,672	\$1,016,340
2021										
Opening net book amount	\$ 535,624	\$ 388,331	\$ 20,266	\$ 7,506	\$14,569	\$35,174	\$ 6,933	\$ 6,265	\$ 1,672	\$1,016,340
Additions	495,782	55,282	793	7,638	3,525	2,653	324	4,436	8,331	578,764
Disposals (Cost)	-	-	(8,241)	(837)	(2,088)	(740)	-	(1,611)	-	(13,517)
Disposals (Accumulated depreciation)	-	-	8,241	837	2,088	740	-	1,611	-	13,517
Reclassifications (Cost)	-	-	4,248	473	2,050	-	-	196	(7,860)	(893)
Depreciation	-	(8,812)	(9,334)	(3,689)	(5,675)	(7,860)	(6,456)	(4,023)		(45,849)
Closing net book amount	\$ 1,031,406	\$ 434,801	\$ 15,973	\$11,928	\$14,469	\$29,967	\$ 801	\$ 6,874	\$ 2,143	\$1,548,362
At December 31, 2021										
Cost Accumulated	1,031,406	\$ 472,842	\$138,073	\$76,349	\$57,154	\$73,759	\$24,673	\$ 23,292	\$ 2,143	\$1,899,691
depreciation	-	(38,041)	(122,100)	(64,421)	(42,685)	(43,792)	(23,872)	(16,418)		(351,329)
	\$ 1,031,406	<u>\$ 434,801</u>	\$ 15,973	\$11,928	\$14,469	\$29,967	\$ 801	\$ 6,874	\$ 2,143	\$1,548,362

A. The Company has no interest capitalized to property, plant and equipment.
B. Property, plant and equipment not a significant component.
C. Information about the property, plant and equipment that were pledged to others as collateral is provided in Note 8.

(6) <u>Leasing arrangements – lessee</u>

- A. The Company leases various assets including land, buildings, machinery and equipment, office equipment, and other equipment. Rental contracts are typically made for periods of 1 months to 5 years. Lease terms are negotiated on an individual basis and contain a wide range of different terms and conditions. The lease agreements do not impose covenants, but leased assets may not be used as security for borrowing purposes.
- B. The carrying amount of right-of-use assets and the depreciation charge are as follows:

December 31, 2022				
Carry	ing amount	Carrying amount		
\$	7,936	\$	22,680	
Yea	Years ended		ears ended	
Decem	December 31, 2022		nber 31, 2021	
Deprec	iation charge	Depre	ciation charge	
\$	15,537	\$	16,330	
	Carry \$ Yea Decem	Carrying amount \$ 7,936 Years ended December 31, 2022 Depreciation charge	Carrying amountCarrying\$7,936\$\$Years endedYearsDecember 31, 2022DecemberDepreciation chargeDepreciation	

- C. For the years ended December 31, 2022 and 2021, the additions to right-of-use assets were \$ \$793 and \$9,074.
- D. The information on profit and loss accounts relating to lease contracts is as follows:

	Year	rs ended	Years ended	
Items affecting profit or loss	Decemb	er 31, 2022	Decemb	er 31, 2021
Interest expense on lease liabilities	\$	143	\$	277
Expense on short-term lease contracts		1,444		770

- E. For the 2022 and 2021, the Group's total cash outflow for leases was \$17,616 and \$17,710.
- (7) <u>Leasing arrangements lessor</u>
 - A. The Company leases various assets including land and buildings. Rental contracts are typically made for periods of 3 years. Lease terms are negotiated on an individual basis and contain a wide range of different terms and conditions.
 - B. For the years ended December 31, 2022 and 2021, the Company recognized rent income in the amounts of \$3,448 and \$3,448, respectively, based on the operating lease agreement, which does not include variable lease payments.

C. The maturity analysis of the lease payments under the operating leases is as follows:

	Decembe	December 31, 2022		ber 31, 2021
2022	\$	-	\$	1,827
2023		1,764		-
2024		1,764		-
	\$	3,528	\$	1,827

(8) <u>Investment property</u>

	Land		Buildings		Total	
At January 1, 2022						
Cost	\$	33,273	\$	15,850	\$	49,123
Accumulated depreciation		_	(10,644)	(10,644)
	\$	33,273	\$	5,206	\$	38,479

	La	and		Buildings		Total
2022						
Opening net book amount	\$	33,273	\$	5,206	\$	38,479
Depreciation		-	(496)	(496)
Closing net book amount	\$	33,273	\$	4,710	\$	37,983
At December 31, 2022						
Cost	\$	33,273	\$	15,850	\$	49,123
Accumulated depreciation		-	(11,140)	(11,140)
	\$	33,273	\$	4,710	\$	37,983
	La	and		Buildings		Total
At January 1, 2021						
Cost	\$	68,273	\$	40,258	\$	108,531
Accumulated depreciation		-	(23,338)	(23,338)
	\$	68,273	\$	16,920	\$	85,193
2021						
Opening net book amount	\$	68,273	\$	16,920	\$	85,193
Disposals (Cost)	(35,000)	(24,408)	(59,408)
Disposals (Accumulated depreciation)		-		13,235		13,235
Depreciation		-	(541)	(541)
Closing net book amount	\$	33,273	\$	5,206	\$	38,479
At December 31, 2021						
Cost	\$	33,273	\$	15,850	\$	49,123
Accumulated depreciation		-	(10,644)	(10,644)
	\$	33,273	\$	5,206	\$	38,479
A. Rental income and direct oper	ating expe	enses of in	vestm	ent property:		
			Y	ears ended D	ecemt	ber 31
			20)22		2021
Rental income from investmen	t property	\$		3,448	\$	3,448
Direct operating expenses arisi investment property that genera rental income		\$		626 \$		618
Direct operating expenses arisi	ng from	Ψ		020 4		010
investment property that did no rental income	0	e \$		29 \$	5	80

B. The fair value of the investment property held by the Company was \$119,352 and \$121,041 as of December 31, 2022 and 2021, respectively, which was based on the transaction prices of similar properties in the same area.

C. No investment property was pledged to others.

(9) <u>Intangible assets</u>

			С	omputer				
	Tra	demark	S	oftware	G	odwill		Total
At January 1, 2022								
Cost	\$	771	\$	88,998	\$	5,898	\$	95,667
Accumulated Amortization	(326)	(67,450)		-	(67,776)
	\$	445	\$	21,548	\$	5,898	\$	27,891
2022								
Opening net book amount	\$	445	\$	21,548	\$	5,898	\$	27,891
Additions		280		20,456		-		20,736
Amortization	(55)	(15,012)		-	(15,067)
Closing net book amount	\$	670	\$	26,992	\$	5,898	\$	33,560
At December 31, 2022								
Cost	\$	1,051	\$	109,454	\$	5,898	\$	116,403
Accumulated Amortization	(381)	(82,462)	<u> </u>	-	(82,843)
	\$	670	\$	26,992	\$	5,898	\$	33,560
				omputer				
	Tra	demark		omputer oftware	G	oodwill		Total
At January 1, 2021			S	oftware			<u> </u>	
Cost	<u>Tra</u> \$	291		oftware 70,774	<u> </u>	<u>oodwill</u> 5,898	\$	76,963
•	\$ (<u>s</u>	oftware	\$	5,898	(76,963 55,727)
Cost		291	S	oftware 70,774			\$ (\$	76,963
Cost	\$ (\$	291	<u>s</u>	oftware 70,774 55,436)	\$	5,898	(76,963 55,727)
Cost Accumulated Amortization	\$ (291	<u>s</u>	oftware 70,774 55,436)	\$	5,898	(76,963 55,727)
Cost Accumulated Amortization 2021	\$ (\$	291	\$ (\$	oftware 70,774 55,436) 15,338	\$ \$	5,898 - 5,898	<u>(</u> \$	76,963 55,727) 21,236
Cost Accumulated Amortization 2021 Opening net book amount	\$ (\$	291 291) -	\$ (\$	oftware 70,774 55,436) 15,338 15,338	\$ \$	5,898 - 5,898	<u>(</u> \$	76,963 55,727) 21,236 21,236
Cost Accumulated Amortization 2021 Opening net book amount Additions	\$ (\$	291 291) -	\$ (\$	oftware 70,774 55,436) 15,338 15,338 17,331	\$ \$	5,898 - 5,898	<u>(</u> \$ \$	76,963 55,727) 21,236 21,236 17,811
Cost Accumulated Amortization 2021 Opening net book amount Additions Reclassifications	\$ (\$	291 291) - 480	\$ (\$	oftware 70,774 55,436) 15,338 15,338 17,331 893	\$ \$	5,898 - 5,898	<u>(</u> \$	76,963 55,727) 21,236 21,236 17,811 893
Cost Accumulated Amortization 2021 Opening net book amount Additions Reclassifications Amortization	\$ <u>(</u> \$ (291 291) - 480 - 35)		oftware 70,774 55,436) 15,338 15,338 17,331 893 12,014)	\$ <u>\$</u> \$	5,898 - 5,898 5,898 - -	<u>(</u> \$ \$	76,963 55,727) 21,236 21,236 17,811 893 12,049)
Cost Accumulated Amortization 2021 Opening net book amount Additions Reclassifications Amortization	\$ <u>(</u> \$ (291 291) - 480 - 35) 445	s (\$ \$ (\$ \$ \$ \$ \$	oftware 70,774 55,436) 15,338 15,338 17,331 893 12,014)	\$ \$ \$	5,898 - 5,898 5,898 - -	(\$ \$ (\$	76,963 55,727) 21,236 21,236 17,811 893 12,049)
Cost Accumulated Amortization 2021 Opening net book amount Additions Reclassifications Amortization Closing net book amount At December 31, 2021 Cost	\$ <u>(</u> \$ (291 291) - 480 - 35) 445 771		oftware 70,774 55,436) 15,338 15,338 17,331 893 12,014) 21,548 88,998	\$ <u>\$</u> \$	5,898 - 5,898 5,898 - -	<u>(</u> \$ \$	76,963 55,727) 21,236 21,236 17,811 893 12,049) 27,891 95,667
Cost Accumulated Amortization 2021 Opening net book amount Additions Reclassifications Amortization Closing net book amount At December 31, 2021	\$ (\$ (\$	291 291) - 480 - 35) 445 771 326)	s (oftware 70,774 55,436) 15,338 15,338 17,331 893 12,014) 21,548 88,998 67,450)	\$ \$ \$ \$	5,898 5,898 5,898 - - 5,898 5,898	\$ \$ \$ \$ (76,963 55,727) 21,236 21,236 17,811 893 12,049) 27,891 95,667 67,776)
Cost Accumulated Amortization 2021 Opening net book amount Additions Reclassifications Amortization Closing net book amount At December 31, 2021 Cost	\$ (\$ (\$	291 291) - 480 - 35) 445 771	s (\$ \$ (\$ \$ \$ \$ \$	oftware 70,774 55,436) 15,338 15,338 17,331 893 12,014) 21,548 88,998	\$ \$ \$	5,898 - 5,898 - - - - 5,898	(\$ \$ (\$	76,963 55,727) 21,236 21,236 17,811 893 12,049) 27,891 95,667

A. The Company has no interest capitalized to intangible assets.

B. The details of the amortization charges of intangible assets are as follows:

	Years ended December 31						
		2022		2021			
Operating costs	\$	372	\$	490			
Selling expenses		1,463		1,400			
General and administrative expenses		8,492		5,842			
Research and development expenses		4,740		4,317			
	\$	15,067	\$	12,049			

(10) Short-term borrowings

	De	cember 31,	Interest rate		
Type of borrowings	2022		range	Collateral	
Bank borrowings					
Credit borrowings	\$	635,300	1.17%~1.725%	None	
	De	cember 31,	Interest rate		
Type of borrowings		2021	range	Collateral	
Bank borrowings					
Credit borrowings	\$	374,000	0.71%~0.80%	None	
Interest expense recognized in profit	or los	s amounted to	\$5,489 and \$668 f	or the years ended	

December 31, 2022 and 2021, respectively.

(11) Other payables

(12)

	Decem	ber 31, 2022	Decen	mber 31, 2021
Salaries and bonus payable	\$	165,500	\$	162,388
Accrued employees' compensation and directors'				
remuneration		59,089		50,278
Payable to equipment suppliers		18,538		8,962
Others		65,410		66,580
	\$	308,537	\$	288,208
2) Bonds payable				
	Decen	nber 31, 2022	Decer	mber 31, 2021
Bonds payable	\$	-	\$	-
Less: Discount on bonds payable		-		-
Less: Long-term liabilities, current portion		-		_
	\$	-	\$	-

- A. Domestic unsecured conversion of corporate bonds issued by the Company.
 - (A) Issuance conditions for the first unsecured conversion of corporate bonds in the Company are as follows:
 - i. The Company is approved by the relevant authorities to raise and issue the first unsecured conversion company debt (referred to as "This conversion company debt"), the total issue of \$420,000, at the coupon rate of 0%, for an issuance period of 5 years, circulation period from December 13, 2016 to December 13, 2021. When this conversion company debt expires, it will be repaid in cash in the denomination of the bond. This conversion company debt has been listed for trading at the Securities Counter Trading Center as of December 13, 2016.
 - ii. Unless (1) the period for suspension of transfer registration of common stock required by laws, (2) 15 business days prior to the date for suspension of transfer registration of allocated dividends requested by the Company, the date for suspension of transfer registration of cash dividends or the date for suspension of transfer registration of cash capital increase until the record date for allocation of rights, and (3) from the date of capital decrease until the day prior to the trading of stock swapped upon capital decrease, the bond holders

may apply to the Taiwan Depository & Clearing Corporation (TDCC) (hereinafter referred to as the "Depository Corporation") who would then notify the Company's stock agent to convert the Bond into the Company's common shares pursuant to the Regulations at any time one month after the issuance (January 14 2017) and throughout the duration (until December 13, 2021) of the bond.

- iii. The conversion price of this conversion company debt shall be determined according to the pricing model stipulated in the conversion method, and the conversion price shall be adjusted in the event of the anti-dilution clause of the Company in accordance with the pricing model stipulated in the conversion method.
- iv. The bondholders must use as base dates (December 13, 2018) and (December 13, 2019) two and three years to expiry respectively, to sell the convertible corporate bond. On the base dates the Company is required to buy back the converted corporate bonds held by the Company at 102.01% and 103.0301% respectively, of the bonds.
- From the day following the 3rd month of issuance (March 14 2017) of the v. bonds until 40 days prior to expiration of the duration, if the closing price of the Company's common shares at Taipei Exchange exceeds the current conversion price by more than 30% for 30 consecutive business days, the Company may send the "Notice of Call" to be matured in 30 days (the time limit shall commence from the Company's service date, and the record date of the call shall be the date when the time limit expires, and the conversion suspension period for the corporate bonds should not fall in the time limit) to the bond holders (those referred to the roster of creditors within five business days prior to the service date of the Notice of Call, while the investors who acquire the bonds through exchange or due to other causes subsequently, if any, shall be notified by public notice) via registered mail within 30 business days. Meanwhile, the Company shall ask Taipei Exchange in writing to post a public announcement, and shall call the corporate bonds held by the bond holders at the face value in cash within five (5) business days upon the record date.
- vi. In accordance with the conversion scheme, all debts of the Company recovered (including by the Securities Counter Trading Centre), repaid or converted will be cancelled, and all rights and obligations that are still attached to this conversion company's debt will also be eliminated and no longer issued.
- (B) Since August 9, 2021, the Company's cash dividend ex-dividend, the conversion price has been recalculated according to the provisions of this bond issuance and conversion, from \$45.2 to \$43.1.
- (C) As of the maturity date of the bonds on December 13, 2021, the Company's debt denomination of \$2,300 that had not been converted, and it was repaid in cash on December 24, 2021.
- B. When issuing convertible corporate bonds, the Company shall, in accordance with the provisions of international Accounting standard 32nd "Financial instruments: expression", separate the right of conversion of the nature of equity from the constituent elements of each liability, and account for the "capital reserve-equity" \$24,360. The other embedded buying and selling rights, according to IAS 39 "Financial instruments: recognition and measurement" provisions, because it is not closely related to the economic characteristics and risks of the main contract debt commodities. The effective interest rate for the separation of COR contractual obligations is 0.141%.

(13) Pensions

A. (A) The Company has a defined benefit pension plan in accordance with the Labor Standards Law, covering all regular employees' service years prior to the enforcement of the Labor Pension Act on July 1, 2005 and service years thereafter of employees who chose to continue to be subject to the pension mechanism under the Law. Under the defined benefit pension plan, two units are accrued for each year of service for the first 15 years and one unit for each additional year thereafter, subject to a maximum of 45 units. Pension benefits are based on the number of units accrued and the average monthly salaries and wages of the last 6 months prior to retirement. The Company contributes monthly an amount equal to 2% of the employees' monthly salaries and wages to the retirement fund deposited with Bank of Taiwan, the trustee, under the name of the independent retirement fund committee. Also, the Company would assess the balance in the aforementioned labor pension reserve account by the end of December 31, every year. If the account balance is insufficient to pay the pension calculated by the aforementioned method to the employees expected to qualify for retirement in the following year, the Company will make contributions to cover the deficit by next March.

(D)	The amounts recognized in the balance s		as follows. ber 31, 2022	Decen	nber 31, 2021
	Present value of defined benefit obligations	(\$	84,604)	(\$	102,041)
	Fair value of plan assets	(Φ	52,219	(Ψ	55,583
	Net defined benefit liability	(\$	32,385)	(\$	46,458)
(C)	Movements in net defined benefit liabili	ties are a	as follows:		
	Present val	ue of			

(B)	The amounts recognized in the balance sheet are as follows:
-----	---

	defined benefit obligations			Fair value of plan assets	Net defined benefit liability	
Year ended December 31, 2022						
Balance at January 1	(\$	102,041)	\$	55,583	(\$	46,458)
Interest (expense) income	(582)		317	(265)
	(102,623)		55,900	(46,723)
Remeasurements: Change in demographic assumptions Change in financial		-		-		-
assumptions		11,386		-		11,386
Experience adjustments	(2,945)		4,337		1,392
		8,441		4,337		12,778
Pension fund contribution		-		1,560		1,560
Paid pension		9,578	(9,578)		-
Balance at December 31	(\$	84,604)	\$	52,219	(\$	32,385)

	Present value of defined benefit obligations			Fair value of plan assets	Net defined benefit liability	
Year ended December 31, 2021						
Balance at January 1	(\$	99,438)	\$	55,574	(\$	43,864)
Interest (expense) income	(308)		172	(136)
	(99,746)		55,746	(44,000)
Remeasurements: Change in demographic assumptions Change in financial		714		-		714
assumptions		3,459		-		3,459
Experience adjustments	(8,984)		825	(8,159)
	(4,811)		825	(3,986)
Pension fund contribution		-		1,528		1,528
Paid pension		2,516	(2,516)		-
Balance at December 31	(\$	102,041)	\$	55,583	(\$	46,458)

- (D) The Bank of Taiwan was commissioned to manage the Fund of the Company's and domestic subsidiaries' defined benefit pension plan in accordance with the Fund's annual investment and utilization plan and the "Regulations for Revenues, Expenditures, Safeguard and Utilization of the Labor Retirement Fund" (Article 6: The scope of utilization for the Fund includes deposit in domestic or foreign financial institutions, investment in domestic or foreign listed, over-the-counter, or private placement equity securities, investment in domestic or foreign real estate securitization products, etc.). With regard to the utilization of the Fund, its minimum earnings in the annual distributions on the final financial statements shall be no less than the earnings attainable from the amounts accrued from two-year time deposits with the interest rates offered by local banks. If the earnings is less than aforementioned rates, government shall make payment for the deficit after being authorized by the Regulator. The Company has no right to participate in managing and operating that fund and hence the Company is unable to disclose the classification of plan asset fair value in accordance with IAS 19 paragraph 142. The composition of fair value of plan assets as of December 31, 2022 and 2021 is given in the Annual Labor Retirement Fund Utilization Report announced by the government.
- (E) The principal actuarial assumptions used were as follows:

	Years ended December 31				
	2022	2021			
Discount rate	1.61%	0.57%			
Future salary increases	3.00%	3.00%			

Assumptions regarding future mortality experience are set based on the 5th Taiwan Standard Ordinary Experience Mortality Table.

Because the main actuarial assumption changed, the present value of defined benefit obligation is affected. The analysis was as follows:

						Future	sala	ry	
	Discount rate			increases					
	Increase		De	crease	Increase		De	ecrease	
	0.5%		C	0.5%		0.5%		0.5%	
December 31, 2022									
Effect on present value of									
defined benefit obligation	(\$	4,874)	\$	5,252	\$	5,153	(\$	4,833)	
December 31, 2021									
Effect on present value of									
defined benefit obligation	(\$	6,228)	\$	6,733	\$	6,535	(\$	6,115)	
		1 .	1	11.1			1	1.1	

The sensitivity analysis above is based on other conditions that are unchanged but only one assumption is changed. In practice, more than one assumption may change all at once. The method of analysing sensitivity and the method of calculating net pension liability in the balance sheet are the same.

The method and assumptions used for the preparation of sensitivity analysis during 2022 and 2021 are the same.

- (F) Expected contributions to the defined benefit pension plans of the Company for the year ending December 31, 2023 amounts to \$2,735.
- (G) As of December 31, 2022, the weighted average duration of the defined benefit retirement plan is 12 years. The analysis of timing of the future pension payment was as follows:

Within 1 year	\$ 60,737
1 - 2 Years	5,831
3 - 4 Years	6,921
More than 5 years	3,686
-	\$ 77,175

- B. (A)Effective July 1, 2005, the Company and its domestic subsidiaries have established a defined contribution pension plan (the "New Plan") under the Labor Pension Act (the "Act"), covering all regular employees with R.O.C. nationality. Under the New Plan, the Company contributes monthly an amount based on 6% of the employees' monthly salaries and wages to the employees' individual pension accounts at the Bureau of Labor Insurance. The benefits accrued are paid monthly or in lump sum upon termination of employment.
 - (B) The pension costs under the defined contribution pension plans of the Company for the years ended December 31, 2022 and 2021 were \$26,094 and \$23,685, respectively.
- (14) Share-based payment
 - A. For the years ended December 31, 2022 and 2021, the Company's share-based payment arrangements were as follows:

		Quantity granted	Contract	Vesting
Type of arrangement	Grant date	(in thousands)	period	conditions
Employee stock	August 19,	1,500	6 Years	2 to 5 years'
options	2015			service
Employee stock	April 12,	1,600	5 Years	2 to 4 years
options	2018			of service
Employee stock	October 29,	4,300	6 Years	2 to 5 years'
options	2020			service

The share-based payment arrangements above are all settled by equity.

B. Details of the share-based payment arrangements are as follows:

Details of the share based payment arrangements	are as follows.	
	Years ended I	December 31,
	202	21
		Weighted
		average
	No. of	exercise
	options (in	price (in
	thousands)	dollars)
Options outstanding at beginning of the		
year, (2015 Issuing)	245	\$ 19.30
Stock options waived in the current		
period	-	-
Options exercised	(245)	19.18
Options outstanding at end of the year		
Options exercisable at end of the year	_	-
-r		

	Years ended December 31,					
	20)22	20)21		
		Weighted		Weighted		
		average		average		
	No. of	exercise	No. of	exercise		
	options (in price (in		options (in	price (in		
	thousands)	dollars)	thousands)	dollars)		
Options outstanding at beginning of the year, (2018 Issuing)	977	\$ 43.80	1,312	\$ 45.90		
Stock options waived in the current period	-	-	-	-		
Options exercised	(622)	42.61	(335)	45.32		
Options outstanding at end of the year	355	41.70	977	43.80		
Options exercisable at end of the year	355	41.70	545	43.80		

	Years ended December 31,					
	202	22	2021			
		Weighted		Weighted		
		average		average		
	No. of	exercise	No. of	exercise		
	options (in	price (in	options (in	price (in		
	thousands)	dollars)	thousands)	dollars)		
Options outstanding at beginning of the year, (2020 Issuing)	4,300	48.40	4,300	\$ 50.80		
Stock options waived in the current period	(180)	-	-	-		
Options exercised	(557)	46.10				
Options outstanding at end of the year	3,563	46.10	-			
Options exercisable at end of the year	1,091	46.10	4,300	48.40		

C. Average price of Stock options exercised in 2022 and 2021 were \$56.89 and \$52.68 respectively.

D. The expiry date and exercise price of stock options outstanding at balance sheet date are as follows:

		December	r 31, 2022	December 31, 2021		
Issue date approved	Expiry date	No. of shares (in thousands)	Exercise price (in dollars)	No. of shares (in thousands)	Exercise price (in dollars)	
August 19, 2015	August 18, 2021	-	\$ -	-	-	
April 12, 2018 October 29,	April 11, 2023 October 28,	355	41.70	977	43.80	
2020	2026	3,563	46.10	4,300	48.40	

E. The fair value of stock options granted on grant date is measured using the Black-Scholes option pricing model. Relevant information is as follows:

Type of arrangement	Grant date	Stock price (in dollars)	Exercise price (in dollars)	Expected price volatility	Expected option life	Expected dividends	Risk-free interest rate	Fair value per unit (in dollars)
Employee stock options	April 12, 2018	57.70	57.70	28.13%~ 30.83%	4 Years	0%	0.63%~ 0.69%	12.49~ 15.46
Employee stock options	October 29, 2020	50.80	50.80	20.19%~ 23.7%	5 Years	0%	0.22%~ 0.24%	8.32~ 11.39

F. Expenses incurred on share-based payment transactions Relevant information is as follows:

	Years ended December 31				
		2022		2021	
Equity Settled	\$	<u>9,380</u>	\$	<u>12,912</u>	
			. 1.1	· ·1 · · ·	

- G. As of ex-dividend date August 20, 2022 the Company re-computed the strike prices for employee stock warrants issued in 2018 and 2020 accordingly using the regulated method and adjusted the strike prices respectively, from \$43.8 and \$48.4 to \$41.7 and \$46.1.
- H. As of ex-dividend date August 9, 2021 the Company re-computed the strike prices for employee stock warrants issued in 2018 and 2020 accordingly using the regulated method and adjusted the strike prices respectively, from \$19.3 and \$45.9 to \$19.3 and \$45.9.
- (15) Share capital
 - A. As of December 31, 2022, the Company's authorized capital was \$1,600,000, consisting of 160,000 thousand ordinary shares, and the paid-in capital was \$910,235. with a par value of \$10 (in dollars) per share, consisting of 91,024 thousand ordinary shares. All proceeds from shares issued have been collected.
 - B. Movements in the number of the Company's ordinary shares outstanding are as follows:

-	Years ended	Years ended December 31				
	2022(in thousands)	2021(in thousands)				
At January 1	90,132	83,140				
Exercise of employee stock options	1,179	580				
Conversion of convertible bonds		6,413				
At December 31	91,311	90,133				

	December 3	1, 2022	December 31, 2021			
	Shares		Shares			
	(in thousands)	Amount	(in thousands)	Amount		
Exercise of employee						
stock options (Advance						
receipts for share capital)	288	\$ 13,079	-	\$-		
Conversion of convertible						
bonds (Advance receipts						
for share capital)	-	-	1,650	75,094		
Information about the Conv	version of converti	ible bonds an	nd Exercise of em	ployee stock		
options is provided in Note	6(14) and 6(12).					

(16) <u>Capital surplus</u>

Pursuant to the R.O.C. Company Act, capital surplus arising from paid-in capital in excess of par value on issuance of common stocks and donations can be used to cover accumulated deficit or to issue new stocks or cash to shareholders in proportion to their share ownership, provided that the Company has no accumulated deficit. Further, the R.O.C. Securities and Exchange Act requires that the amount of capital surplus to be capitalised mentioned above should not exceed 10% of the paid in capital each year. Capital surplus should not be used to cover accumulated deficit unless the legal reserve is insufficient.

					Y ear end	ed December	: 31, 20	922				
					Diff bet	ween book						
						actual equity	Caj	pital				
		С	onvertible		chan	ge from	sur	plus				
			bond	Treasury	acqui	isition or	from	ı gain	Employee			
		с	onversion	stock	disp	oosal of	on di	sposal	stock			
	Share premium		premium	trading	sub	sidiary	of a	ssets	options	(Other	Total
At January 1												
	\$151,396	\$	284,236	\$1,026	\$	176	\$	2	\$ 96,071	\$	134	\$533,041
Exercise of employee												
stock options	30,191		-	-		-		-	-		-	30,191
Compensation cost of												
employee stock options	-		-	-		-		-	11,829		-	11,829
Conversion of									,			,
convertible bonds	-		58,598	-		-		-	-		-	58,598
Change in Capital			00,000									00,000
Surplus-others	56		_	_		-		_			_	56
At December 31												50
n December 31	\$181,643	\$	342,834	\$1,026	\$	176	\$	2	\$107,900	\$	134	\$633,715
	\$101,045	ф	342,034	\$1,020	\$	170	φ	Z	\$107,900	¢	134	\$035,/15

				Year ei	nded Dec	ember 3	31, 20)21				
	Share premium	Convertible bond conversion premium	Treasury stock trading	book actua chang acquis disp	between value & l equity ge from sition or osal of sidiary	Capi surp from on disp of as	lus gain posal	Employee stock options	Stock	0	ther	Total
At January 1	\$135,741	\$ 97,338	\$1,026	\$	176	\$	2	\$80,048	\$16,264	\$	-	\$330,595
Exercise of employee stock options	15,655	-	-		-		-	-	-		-	15,655
Compensation cost of employee stock options Conversion right	-	-	-		-		-	16,023	-		-	16,023
expires of convertible bonds Conversion of	-	-	-		-		-	-	(134)		134	-
convertible bonds		186,898	-		-		-	-	(16,130)		-	170,768
At December 31	\$151,396	\$284,236	\$1,026	\$	176	\$	2	\$96,071	\$ -	\$	134	\$533,041

(17) <u>Retained earnings</u>

- When allocating the net income for each fiscal year, the Company shall first offset its A. losses in previous years and set aside a legal capital reserve at 10% of the profits left over, where such legal reserve amounts to the total authorized capital, this provision will not apply. The Company would set aside or fund another sum as special reserve in accordance with the regulations of the Law or the rules of the Authorities, plus the rest of the and Accumulated Retained Earnings of preceding fiscal year (including the adjustment of undistributed earnings), and the meeting of Board of Directors would draft the Proposal for Distribution, and to authorize the distributable dividends and bonuses in whole or in part may be paid in cash after a resolution has been adopted by a majority vote at a meeting of the Board of Directors attended by two-thirds of the total number of directors, and in addition thereto a report of such distribution shall be submitted to the Shareholders' Meeting. The Company distributing surplus earning in the form of new shares to be issued by the Company in accordance with the preceding paragraphs shall follow the provisions of Article 240 of the Company Law of the Republic of China with a resolution adopted at a meeting of shareholders.
- B. Except for covering accumulated deficit or issuing new stocks or cash to shareholders in proportion to their share ownership, the legal reserve shall not be used for any other purpose. The use of legal reserve for the issuance of stocks or cash to shareholders in proportion to their share ownership is permitted, provided that the distribution of the reserve is limited to the portion in excess of 25% of the Company's paid-in capital.
- C. In accordance with the regulations, the Company shall set aside special reserve from the debit balance on other equity items at the balance sheet date before distributing earnings. When debit balance on other equity items is reversed subsequently, the reversed amount could be included in the distributable earnings.
- D. Details of 2021 earnings appropriation resolved by the Board of Directors on February 25, 2022 and by the shareholders on May 25, 2022. 2020 earnings appropriation resolved by the shareholders on July 28, 2021, respectively are as follows:

E.	Years ended December 31,						
	•	2021				2020	
	Amount		ends per (in dollars)		Amount		ends per (in dollars)
Legal reserve	\$ 38,658			\$	30,668		
Special reserve	37,653				12,341		
Cash dividends	275,117	\$	3.05		216,954	\$	2.57
Total	\$351,428	_		\$	259,963	_	

Details of 2022 earnings appropriation resolved by the Board of Directors on February 23, 2023 are as follows:

	Year ended December 31, 2022					
	Dividends per					
	Amount	share (in dollars)				
Legal reserve	\$ 61,428					
Reversal of Special reserve	(72,347)					
Cash dividends	229,074	\$	2.50			
Total	\$218,155					

The Company plans to appropriate NT\$91,629,480 from the capital surplus acquired from the amount derived from the issuance of new shares at a premium proposed by the Board of Directors on February 23, 2023. The new common shares issued are 9,162,948 shares with the par value NT\$10, and the dividend distribution is NT\$1 per share based on the shareholding ratio listed on Shareholders' Rosters on the base day. The record date for this capital increase shall be set by the Board of Directors after getting approval from the resolution of shareholder's meeting and from the governmental authority.

(18) Other equity interest

Year ended December 31,						
	2022		2021			
(\$	76,627)	(\$	38,975)			
	72,347	(37,652)			
(\$	4,280)	(\$	76,627)			
	(\$	2022 (\$ 76,627) 72,347	2022 (\$ 76,627) (\$ 72,347 (

(19) Operating revenue

Β.

A. Disaggregation of revenue from contracts with customers The Company derives revenue from the transfer of goods and services over time and at a point in time in the following major product lines:

		Year ended December 31					
		2022		2021			
Originating from transfer at a point in time:							
IOT Products	\$	2,281,066	\$	1,721,623			
Intelligent Design-in Service Products		1,389,807		1,138,106			
Gaming Products		1,015,337		504,700			
Others		345,787		290,181			
Net sales revenue Originating from the transfer of labor services over time:		5,031,997		3,625,583			
Other Operating revenue		50,227		38,217			
Total	\$	5,082,224	\$	3,663,800			
Contract liabilities The Company has recognized the following revenue from contracts with customers:	ng conti	act assets and	liabilitie	s in relation t			

	December	r 31, 2022	Decem	ber 31, 2021	Janu	ary 1, 2021
Contract liabilities Contract liabilities- Advance payments	\$	66.657	\$	76.162	\$	29,684
r ia valiee paginentes	Ŷ	ee,e e ,	Ψ	10,102	Ψ	_>,001

The revenue recognized from the beginning balance of contract liability:

Year ended December 31						
2022			2021			
\$	75,890	\$	23,843			
		2022	2022			

(20) Interest income

	Year ended December 31,					
		2022		2021		
Interest on Bank deposit:	\$	5,323	\$	773		
Other interest income		119		1,430		
Total	\$	5,442	\$	2,203		
1) Other in come						

(21)	Other income	
()	0 11101 1110 01110	

	 Year ended December 31						
	 2022		2021				
Rental revenue	\$ 3,448	\$	3,448				
Other income	 30,123		9,473				
Total	\$ 33,571	\$	12,921				

(22) Other gains and losses

	Year ended December 31				
Foreign exchange gains (losses)		2022		2021	
		27,323	(\$	11,667)	
Loss (gain) on disposal of investments		11		295	
Loss (gain) on disposal of investment property Gain (loss) on disposal of property, plant and		-		78,854	
equipment		-		120	
Miscellaneous Expenditure	(158)	(157)	
Depreciation expense from investment property	(496)	(541)	
Impairment loss	(2,000)		_	
Total	\$	24,680	\$	66,904	
(23) <u>Finance costs</u>					

	Year ended December 31				
		2022		2021	
Interest expense					
Bank borrowings	\$	5,489	\$	668	
Lease liabilities		143		277	
Corporate bond discount		-		3,030	
Other		5		5	
Total	\$	5,637	\$	3,980	

(24) Expenses by nature

_	Years ended December 31, 2022					
_	Operating costs		Operating expenses		Total	
Employee benefit expense	\$	160,186	\$	666,459	\$ 826,645	
Depreciation- property, plant and equipment		16,234		29,895	46,129	
Depreciation-right of use assets		8,757		6,780	15,537	
Amortization		372		14,695	15,067	
Total	\$	185,549	\$	717,829	\$ 903,378	

-						
-	Operati	ng costs	Operating expenses		Total	
Employee benefit expense	\$	154,624	\$	567,696	\$ 722,320	
Depreciation- property, plant and equipment		14,639		31,210	45,849	
Depreciation-right of use assets		9,477		6,853	16,330	
Amortization		490		11,559	12,049	
Total	\$	179,230	\$	617,318	\$ 796,548	

(25) Employee benefit expense

	Years ended December 31				
	2022			2021	
Wages and salaries	\$	711,938	\$	615,398	
Labor and health insurance fees		52,871		48,276	
Pension costs		26,359		23,821	
Compensation cost of employee stock options		9,380		12,912	
Other employee benefit expense		26,097		21,913	
Total	\$	826,645	\$	722,320	

- A. According to the Company's articles of association, if the Company is profitable in the year (ie after deducting the employee's remuneration and the director's remuneration from the net profit before tax), employee payout should be between 1% and 20% while directors' payout should be no more than 2%. However, if the Company has accumulated losses (including adjustments to unallocated surplus) these losses should first be offset.
- B. For the years ended December 31, 2022 and 2021, employees' compensation was accrued at \$50,000 and \$44,755, respectively; while directors' remuneration was accrued at \$8,070 and \$4,365, respectively. The aforementioned amounts were recognized in salary expenses.

In 2022, the pre-tax net profit for the year was deducted from the employee's compensation and the benefits before the director's remuneration were estimated at 6.2% and 1.0% respectively.

Employees' compensation and directors' remuneration for 2022 and 2021 as resolved by the Board of Directors were in agreement with those amounts recognized in the 2022 and 2021 financial statements, and the employees' compensation will be distributed in the form of cash.

- C. Information about employees' compensation and directors' remuneration of the Company as resolved at the meeting of Board of Directors will be posted in the "Market Observation Post System" at the website of the Taiwan Stock Exchange.
- (26) Income tax
 - A. Income tax expense
 - (A) Components of income tax expense:

	Years ended December 31				
		2022	2021		
Current tax					
Current tax on profits for the year	\$	139,919	\$	53,666	
Tax on undistributed earnings		1,758		2,335	
Adjustments in respect of prior years	(7,444)	(4,951)	
Total current tax		134,233		51,050	
Deferred tax Origination and reversal of temporary		10.045		20 511	
differences		12,045		29,511	
Income tax expense	\$	146,278	\$	80,561	

(B) The income tax (charge)/credit relating to components of other comprehensive income is as follows:

	Years ended December 31					
		2022		2021		
Remeasurements of defined benefit obligations Currency translation differences of	(\$	2,556)	\$	797		
foreign operations	(18,087)	· . <u></u>	9,413		
Total	(\$	20,643)	\$	10,210		

B. Reconciliation between income tax expense and accounting profit

	Years ended December 31					
		2022		2021		
Tax calculated based on profit before tax and statutory tax rate Effect of items disallowed by tax	\$	149,783	\$	95,463		
regulation		2,181	(12,286)		
Adjustments in respect of prior years	(7,444)	(4,951)		
Tax on undistributed earnings		1,758		2,335		
Income tax expense	\$	146,278	\$	80,561		

	Year ended December 31, 2022				
	January 1	Recognized in profit or loss	Recognized in other	December 31	
Temporary differences					
Deferred tax assets: Valuation loss and loss for market value decline and obsolete and slow-moving inventories	\$ 9,800	\$ 4,200	\$	\$ 14,000	
Unrealized gross margin	-	400	-	400	
Unrealized exchange loss Unused compensated	16,320	7,924	-	24,244	
absences payable	160	(34)	-	126	
Unrealized warranty cost	3,912	220	-	4,132	
Unrealized impairment loss Unrealized depreciation and	232	76	-	308	
interest	1,919	-	-	1,919	
Defined benefit obligation Exchange differences on translation	9,292 19,156	(259)	(2,556) (18,087)	6,477 1,069	
Subtotal	\$ 60,791	\$ 12,527	(\$ 20,643)	\$ 52,675	
Deferred tax liabilities Net gain on investments accounted for using equity	(\$154,712)			(\$179,284)	
Unamortized goodwill	(1,180)	-	-	(1,180)	
Subtotal	(\$155,892)	(\$ 24,572)	\$ -	(\$180,464)	
Total	(\$ 95,101)	(\$ 12,045)		(\$127,789)	
	,		cember 31, 202		
		Recognized in profit or	Recognized in other comprehensi	December	
	January 1	loss	ve income	31	
Temporary differences Deferred tax assets: Valuation loss and loss for market value decline and obsolete and slow-moving	\$ 8,560	\$ 1,240	\$-	\$ 9,800	
e		. , -		,	

C. Amounts of deferred tax assets or liabilities as a result of temporary differences are as follows:

	Year ended December 31, 2021				
			Recognized		
		Recognized	in other	_	
		in profit or	comprehensi	December	
	January 1	loss	ve income	31	
inventories					
Unrealized gross margin	17,456	(1,136)	-	16,320	
Unrealized exchange loss	777	(617)	-	160	
Unused compensated					
absences payable	3,496	416	-	3,912	
Unrealized warranty cost	189	43	-	232	
Unrealized impairment loss	1,919	-	-	1,919	
Defined benefit obligation	8,773	(278)	797	9,292	
Exchange differences on					
translation	9,743	-	9,413	19,156	
Subtotal	\$ 50,913	(\$ 332)	\$ 10,210	\$ 60,791	
Deferred tax liabilities					
Net gain on investments					
accounted for using equity	(\$ 124,798)	(\$ 29,914)	\$ -	(\$ 154,712)	
Convertible debt loss		725			
evaluation	(735)	735	-	-	
Unamortized goodwill	(1,180)			(1,180)	
Subtotal	(\$ 126,713)	(\$ 29,179)	\$ -	(\$ 155,892)	
Total	(\$ 75,800)	(\$ 29,511)	\$ 10,210	(\$ 95,101)	

D. The Company's income tax return through 2018 have been assessed and approved by the Tax Authority.

(27) Earnings per share

	Year ended December 31, 2022				
		Weighted average			
		number of ordinary			
	Amount after	shares outstanding	Earning	gs per	
	tax	(shares in thousands)	share (in	dollars)	
Basic earnings per share					
Profit attributable to ordinary					
shareholders of the parent	\$ 602,637	90,442	\$	6.66	
Diluted earnings per share					
Assumed conversion of all					
dilutive potential ordinary shares					
Employees' compensation	-	954			
Employee stock option		1,057			
Profit attributable to ordinary					
shareholders of the parent plus					
assumed conversion of all dilutive					
potential ordinary shares	\$ 602,637	92,453	\$	6.52	

	Year ended December 31, 2021				
		Weighted average number of ordinary			
	Amount after	shares outstanding	Earni	ings per	
	tax	(shares in thousands)	share (i	n dollars)	
Basic earnings per share					
Profit attributable to ordinary					
shareholders of the parent	\$ 390,915	85,546	\$	4.57	
Diluted earnings per share					
Assumed conversion of all					
dilutive potential ordinary shares					
Employees' compensation	-	958			
Employee stock option	-	613			
Convertible bonds	2,424	4,417			
Profit attributable to ordinary					
shareholders of the parent plus					
assumed conversion of all dilutive					
potential ordinary shares	\$ 393,339	91,534	\$	4.30	
8) Supplemental cash flow information	<u> </u>				

(28) <u>Supplemental cash flow information</u>

A. Partial cash paid for investing activities

Tariar cash para for myosung activities	Years ended December 31				
		2022		2021	
Purchase of property, plant and equipment Add: Beginning balance of payable on	\$	139,768	\$	578,764	
equipment Add: Ending balance of Prepayments for		8,962		5,063	
business facilities Less: Ending balance of payable on		3,680		1,222	
equipment Less: Beginning balance of Prepayments	(18,538)	(8,962)	
for business facilities	(1,222)	(572)	
Cash paid during the year	\$	132,650	\$	575,515	

B. Financing activities not affecting cash flow:

	Years ended December 31				
	2022			2021	
Conversion of corporate bond conversion					
into capital stock	\$		-	\$	276,614

(29) Changes in liabilities from financing activities

	Short-term borrowings	Lease liabilities	-	Liabilities from financing activities-gross
At January 1, 2022	\$ 374,000	\$ 22,767		\$ 396,767
Changes in cash flow from financing activities	261,300	(16,172)		245,128
Other changes in non-cash items		936		936
At December 31, 2022	\$ 635,300	\$ 7,531	-	\$ 642,831
				T : 1 :1::- C
	Short-term borrowings	Lease liabilities	Convertible bonds	Liabilities from financing activities-gross
At January 1, 2021				financing
At January 1, 2021 Changes in cash flow from financing activities	borrowings	liabilities	bonds	financing activities-gross
Changes in cash flow from	borrowings \$ -	liabilities \$ 32,136	bonds \$ 275,884	financing activities-gross \$ 308,020

7. <u>RELATED PARTY TRANSACTIONS</u>

(1) <u>Names of related parties and relationship</u>

Name of related parties	Relationship with the Company
	Individuals with joint control or entities with
Advantech Co., Ltd. (Advantech)	significant influence
Advanixs Corporation.	//
AXBVI	Subsidiary
AXUS	//
AXGM	//
AXUK	//
AXJP	//
AXIT	//
AXSZ	A subsidiary which is wholly owned by AXBVI
UNI	Associate

(2) Significant related party transactions and balances

A. Sale

	Years ended December 31				
	2022		2021		
Sales of goods Individuals with joint control or significant influence on the Company	\$	98	\$	164	
Subsidiary					
AXUS		2,271,408		1,692,223	
AXGM		404,679		325,724	
Others		150,946		153,855	
Associate		752		_	
Total	\$	2,827,883	\$	2,171,966	
The sales prices and the trading terms to different from those of sales to third parties.	related	parties above	were r	not significantly	

B. Purchase

		Years ended	December 31	
		2022		2021
Purchase of goods				
Individuals with joint control or entities	¢	40,329	¢	25 0.92
with significant influence	\$	40,529	\$	35,082
Subsidiary		16,891		27,643
Total	\$	57,220	\$	62,725

The purchase prices and the trading terms to related parties above were not significantly different from those of purchase to third parties.

C. Account receivable -related parties

	December 31, 2022		December 31, 2021	
Receivables from related parties				
Subsidiary				
AXUS	\$	408,695	\$	318,368
Others		15,660		24,296
Second-tier subsidiary				
AXSZ		24,706		42,803
Associate		-		103
Total	\$	449,061	\$	385,570

The receivables from related parties arise mainly from sales transactions. The receivables are due 45~90 days after the date of sale. The receivables are unsecured in nature and bear no interest.

D. Loans to related parties: (as other receivable -related party) Interest income

	Years ended December 31				
	20)22	2021		
Subsidiary-AXUS	\$	- \$	789		
Second-tier subsidiary-AXSZ		-	34		
	\$	- \$	823		

The loans to subsidiaries AXUS are over 1 year and carry interest at 1.75%~3% per annum for both years ended December 31, 2021.

E. Account payable -related parties

	Decemb	per 31, 2022	Decen	nber 31, 2021
Payables to related parties				
Individuals with joint control or entities with significant influence				
Advantech	\$	4,450	\$	4,379
Advanixs Corporation.		2,934		2,434
Subsidiary				
AXUS		5,164		-
AXUK		2,370		1,192
AXSZ		2,284		3,053
Other		293		290
Total	\$	17,495	\$	11,348

The payables from related parties arise mainly from purchase transactions. The payables are due 45~75 days after the date of sale. The payables are bear no interest.

F. Endorsements and guarantees

As of December 31, 2021 the Company acted as guarantor for subsidiary AXGM for a loan from NVIDIA. Amount USD250,000 as of December 31, 2021 AXGM's accounts payable to NVIDIA were USD0.

As of 2022 and December 31, 2021, the Company acted as guarantor of subsidiary AXUS for loans from Citibank and the guarantee amount was USD 350,000. Until the day of December 31, 2022, AXUS did not make any loan from Citibank.

G. Other

Other receivables arising from the employee stock options of the AXUS and the payment on behalf of the AXSZ, which was \$104.

(3) Key management compensation

	Years ended December 31			
		2022		2021
Short-term employee benefits	\$	69,472	\$	60,590
Share-based payment		5,408		7,067
Post-employment compensation		1,413		1,418
Total	\$	76,293	\$	69,075

8. <u>PLEDGED ASSETS</u>

	Bo	-	
Asset type	December 31, 2022	December 31, 2021	Use of pledge
Time deposits (recorded as financial assets at			
amortized cost – current ')	\$ 3,000		Performance guarantee

9. <u>SIGNIFICANT CONTINGENT LIABILITIES AND UNRECOGNIZED CONTRACT</u> COMMITMENTS

(1) <u>Contingency</u>

None.

(2) <u>Commitments:</u>

Please refer to Note 7 (2)6 for the Endorsements and guarantees.

10. SIGNIFICANT DISASTER LOSS

None.

11. SIGNIFICANT EVENTS AFTER THE BALANCE SHEET DATE

For details of 2022 earnings appropriation proposed, refer to Note 6(17).

- 12. OTHERS
 - (1) Capital risk management

The Company's objectives when managing capital are to safeguard the Company's ability to continue as a going concern in order to provide returns for shareholders and to maintain an optimal capital structure to reduce the cost of capital. In order to maintain or adjust the capital structure, the Company may adjust the amount of dividends paid to shareholders, return capital to shareholders, issue new shares or sell assets to reduce debt.

(2) <u>Financial instruments</u>

A. Financial instruments by category

	Dece	December 31, 2022		mber 31, 2021
Financial assets				
Financial assets at amortized cost	\$	1,447,778	\$	1,157,270
	Dece	ember 31, 2022	Dece	mber 31, 2021
Financial liabilities				
Financial Liabilities at amortized cost	\$	1,560,060	\$	1,355,322
Lease liabilities		7,531		22,767
	\$	1,567,591	\$	1,378,089

Note: Financial assets at amortized cost includes cash and cash equivalents, notes and accounts receivable (including related parties), other receivables and guarantee deposits paid; financial liabilities at amortized cost includes short-term borrowings,

notes and accounts payable (including related parties), other payables (including related parties) and guarantee deposits received.

- B. Risk management policy
 - (A) The Company's activities expose it to a variety of financial risk: market risk (including foreign exchange risk, interest rate risk and price risk), credit risk and liquidity risk.
 - (B) Risk management is carried out by a finance department under policies approved by the Board of Directors. Company finance department identifies, evaluates and hedges financial risks in close cooperation with the Company's operating units. The Board provides written principles for overall risk management, as well as written policies covering specific areas and matters, such as foreign exchange risk, interest rate risk, credit risk, use of derivative financial instruments and non-derivative financial instruments, and investment of excess liquidity.
- C. Significant financial risks and degrees of financial risks
 - (A) Market risk

Foreign exchange risk

- i. The Company operates internationally and is exposed to exchange rate risk arising from the transactions of the Company and its subsidiaries used in various functional currency, primarily with respect to the USD, EUR, GBP, JPY and RMB. Exchange rate risk arises from future commercial transactions and recognized assets and liabilities.
- ii. Management has set up a policy to require Company companies to manage their foreign exchange risk against their functional currency.
- iii. The Company's businesses involve some non-functional currency operations (the Company's and certain subsidiaries' functional currency: NTD; other certain subsidiaries' functional currency: USD, RUR, GBP, JPY and RMB). The information on assets and liabilities denominated in foreign currencies whose values would be materially affected by the exchange rate fluctuations is as follows:

		De	ecember 31, 202	.2	
				Sensitivit	y analysis
	Foreign currency amount (in thousand)	Exchange rate	Book value (NTD)	Degree of variation	Effect on profit or loss
(Foreign Currency: Functional currency)					
Financial assets					
Monetary items					
USD : NTD	\$ 42,239	30.73	\$ 1,298,004	1%	\$10,384
EUR : NTD	332	32.73	10,866	1%	87
JPY : NTD	46,165	0.23	10,618	1%	85
RMB : NTD <u>Non-monetary</u> <u>items</u>	10,383	4.41	45,789	1%	366
USD : NTD	\$ 28,115	30.73	\$ 863,974	1%	\$6,912
EUR : NTD	8,458	32.73	276,830	1%	2,214
JPY : NTD	34,166	0.23	7,858	1%	63
GBP : NTD	228	37.03	8,443	1%	67
<u>Financial liabilities</u> <u>Monetary items</u> USD : NTD	\$ 11,991	30.73	\$ 368,483	1%	\$2,948
		De	ecember 31, 202	1	
				Sensitivit	y analysis
	Foreign currency amount (in thousand)	Exchange rate	Book value (NTD)	Degree of variation	Effect on profit or loss
(Foreign Currency: Functional currency)					
Financial assets					
Monetary items					
USD : NTD	\$ 36,266	27.69	\$ 1,004,206	1%	\$8,034
EUR : NTD	268	31.32	8,394	1%	67
RMB : NTD <u>Non-monetary</u> <u>items</u>	15,064	4.35	65,528	1%	524
USD : NTD	\$ 23,542	27.69	\$ 651,878	1%	\$5,215
EUR : NTD	7,995	31.32	250,403	1%	2,003
JPY : NTD	32,681	0.24	7,843	1%	62
GBP : NTD	93	37.28	3,467	1%	28
Financial liabilities					
<u>Monetary items</u> USD : NTD					
	\$ 15 057	27 60	\$ 1/1 8/0	104	\$2 521
RMB : NTD	\$ 15,957 702	27.69 4.35	\$ 441,849 3,054	1% 1%	\$3,534 25

iv. The total exchange gain or loss, including realized and unrealized gains or losses arising from significant foreign exchange variations on monetary items held by the Company for the years ended December 31, 2022 and 2021, amounted to profit of \$27,323 and loss of \$11,667, respectively.

Price risk

- i. The Company's equity instruments, which are exposed to price risk, are the financial assets at fair value through profit or loss and financial assets at fair value through other comprehensive income. To manage its price risk arising from investments in equity instruments, the Company diversifies its portfolio. Diversification of the portfolio is in accordance with the limits set by the Company.
- ii. The Company's investments in equity securities comprise beneficiary certificates. The prices of equity securities would change due to the change of the future value of investee companies.
- (B) Credit risk
 - i. Credit risk refers to the risk of financial loss to the Company arising from default by the clients or counterparties of financial instruments on the contract obligations. The main factor is that counterparties could not repay in full the accounts receivable based on the agreed terms, debt instruments classified as at amortized cost, measured at fair value through other comprehensive income and measured at fair value through profit or loss.
 - ii. The Company manages their credit risk taking into consideration the entire Company's concern. According to the Company's credit policy, each local entity in the Company is responsible for managing and analysing the credit risk for each of their new clients before standard payment and delivery terms and conditions are offered. Internal risk control assesses the credit quality of the customers, taking into account their financial position, past experience and other factors.
 - iii. The Company adopts the following assumption under IFRS 9 to assess whether there has been a significant increase in credit risk on that instrument since initial recognition:
 - (i) If the contract payments are past due over 90 days based on the terms, there is a significant increase in credit risk on that instrument since initial recognition.
 - (ii) A bond investment traded at the counter buying center, which has any external rating agency rated as the investment grade on the balance sheet date, and the financial asset is considered to have a low credit risk.
 - iv. The Company adopts the assumptions under IFRS 9 and the default is deemed to have occurred when the contract payments are past due over 90 days.
 - v. The Company classifies customer's notes and accounts receivable in accordance with product types and customer types. The Company applies the simplified approach using provision matrix to estimate expected credit loss under the provision matrix basis.
 - vi. The following indicators are used to determine whether the credit impairment of debt instruments has occurred:
 - (i) It becomes probable that the issuer will enter bankruptcy or other financial reorganization due to their financial difficulties;
 - (ii) The disappearance of an active market for that financial asset because of financial difficulties;

- (iii) Default or delinquency in interest or principal repayments;
- (iv) Adverse changes in national or regional economic conditions that are expected to cause a default.
- vii. The Company wrote-off the financial assets, which cannot be reasonably expected to be recovered, after initiating recourse procedures. However, the Company will continue executing the recourse procedures to secure their rights. On December 31, 2022 and 2021, the Company has written-off financial assets amounted to \$0 and \$0 that are still under recourse procedures.
- viii. The Company uses the forecast ability of National Development Council Business Cycle Indicator to adjust historical and timely information to assess the default possibility of notes and accounts receivable. On December 31, 2022, the provision matrix is as follows:

		10 45 10		verdue	Ove	erdue	Ove	erdue
December 31, 2022	Not o	overdue	1~	90 days	91 ~ 1	80 days	181 ~ 2	270 days
Expected loss rate	0%-0	0.06%	0.	06%	0.0	6%	0.06%	
Total book value	\$ 62	27,512	\$	13,185	\$	-	\$	-
Loss allowance	\$	105	\$	8	\$	-	\$	-
December 31, 2022		erdue 360 days	More	verdue than 360 lays	Т	otal		
Expected loss rate	0.0	6%	100).00%				
Total book value	\$	-	\$	-	\$ 64	40,697		
Loss allowance	\$	-	\$	-	\$	113		
D 1 21 2021	N	J		verdue		erdue		erdue
December 31, 2021		overdue	1 ~	90 days	91 ~ 1	80 days	181 ~ 2	270 days
December 31, 2021 Expected loss rate		overdue	1 ~		91 ~ 1			270 days
	0%-0		1 ~	90 days	91 ~ 1	80 days	181 ~ 2	270 days
Expected loss rate	0%-0	0.03%	1 ~ 0.	90 days 03%	91 ~ 1 0.0	80 days	181 ~ 2 0.03	270 days
Expected loss rate Total book value	0%-0 \$ 5 \$ Ove	0.03% 13,342	1~ 0. \$ \$ More	90 days 03% 2,608	91 ~ 1 0.0 \$ \$	80 days	181 ~ 2 0.03 \$	270 days
Expected loss rate Total book value Loss allowance	0%-0 \$ 5 \$ Ove 271 ~ 3	0.03% 13,342 37 erdue	1 ~ 0. \$ \$ More	90 days 03% 2,608 1 verdue than 360	91 ~ 1 0.0 \$ \$	80 days 3% - -	181 ~ 2 0.03 \$	270 days
Expected loss rate Total book value Loss allowance December 31, 2021	0%-0 \$ 5 \$ Ove 271 ~ 3	0.03% 13,342 37 erdue 360 days	1 ~ 0. \$ \$ More	90 days 03% 2,608 1 verdue than 360 lays	91 ~ 1 0.0 \$ \$ T	80 days 3% - -	181 ~ 2 0.03 \$	270 days

		Decembe	er 31	, 2022	_	December 31, 2021				
	Notes receivable		Accounts receivable		re	Notes receivable		Accounts receivable		
Not overdue	\$	5,583	\$	621,929	\$	5,566	\$	507,776		
within 30 days		-		13,185		-		2,608		
31 ~ 90 days		-		-		-		-		
91 ~ 180 days		-		-		-		-		
More than 181 days		-		-		-		-		
	\$	5,583	\$	635,114	\$	5,566	\$	510,384		

ix. Ageing analysis of notes and accounts receivable as follows:

The above is an age analysis based on the number of overdue days.

x. Movements in relation to the Company applying the simplified approach to provide loss allowance for accounts receivable are as follows:

	Years ended December 31						
	202	2	202	1			
	Accounts re	Accounts receivable					
January 1	\$	38	\$	35			
Impairment loss		75		3			
December 31	\$	113	\$	38			

xi. The Company uses the forecast ability of National Development Council Business Cycle Indicator to adjust historical and timely information to assess the default possibility of investment of debt instrument on December 31, 2022 and 2021.

(C) Liquidity risk

The table below analyses the Company's non-derivative financial liabilities into relevant maturity groupings based on the remaining period at the balance sheet date to the contractual maturity date for non-derivative financial liabilities. The contractual cash flow amount disclosed in the following table is the undiscounted amount.

December 31, 2022

December 31, 2022 Non-derivative financial liabilities	Within 1 year	1 ~ 2 years	2 ~ 5 years	More than 5 years	Total
Lease liabilities	\$7,321	\$ 230	\$ -	\$-	\$7,551
December 31, 2021 Non-derivative financial liabilities	Within 1 year	1 ~ 2 years	2 ~ 5 years	More than 5 years	Total
Lease liabilities	\$15,938	\$ 6,921	\$ 63	\$-	\$22,922

(3) <u>Fair value information</u>

- A. The different levels that the inputs to valuation techniques are used to measure fair value of financial and non-financial instruments have been defined as follows:
 - Level 1: The input value for this level is the open quote (unadjusted) of the same asset or liability in the active market. An active market is a market that meets all of the following conditions: the goods traded in the market are homogeneous; the buyers and sellers with the willingness can be found in the market at any time and the price information can be obtained by the public. The fair value of the beneficiary certificate the Company's investment belongs to.
 - Level 2: The input value of this level, except for the observable price included in the first level public offer, including the observable input value obtained from the active market either directly (such as price) or indirectly (such as derived from price).
 - Level 3: Inputs to this level are not based on observable market data.
- B. The methods and assumptions the Company used to measure fair value are as follows:
 - (A) The Company uses the net value of the beneficiary certificate as the fair value input value of the first-tier market quotation.
 - (B) The evaluation of derivative financial instruments is based on the option pricing model accepted by market users.
- C. In 2022 and 2021, there was no evaluation of the transfer between levels.

13. <u>SUPPLEMENTARY DISCLOSURES</u>

- (1) Significant transactions information
 - A. Loans to others: None.
 - B. Provision of endorsements and guarantees to others: Please refer to table 1.
 - C. Holding of marketable securities at the end of the period (not including subsidiaries, associates and joint ventures): None.
 - D. Acquisition or sale of the same security with the accumulated cost exceeding \$300 million or 20% of the Company's paid-in capital: None.
 - E. Acquisition of real estate reaching \$300 million or 20% of paid-in capital or more: None.
 - F. Disposal of real estate reaching \$300 million or 20% of paid-in capital or more: None.
 - G. Purchases or sales of goods from or to related parties reaching \$100 million or 20% of paid-in capital or more: Please refer to table 2.
 - H. Receivables from related parties reaching \$100 million or 20% of paid-in capital or more: Please refer to table 3.
 - I. Trading in derivative instruments undertaken during the reporting periods: Please refer to Notes 6(12).
 - J. Significant inter-company transactions during the reporting periods: Please refer to table 4.
- (2) <u>Information on investees</u>

Names, locations and other information of investee companies (not including investees in Mainland China) : Please refer to table 5.

(3) Information on investments in Mainland China

- A. Basic information: Please refer to table 6.
- B. Significant transactions, either directly or indirectly through a third area, with investee companies in the Mainland Area: For the major transactions between the Company and the Mainland China invested companies in 2022, please refer to table 4.

(4) <u>Information on investees</u>

A. Basic information: Please refer to table 7.

Provision of endorsements and guarantees to others

For the year ended December 31, 2022

Table 1

Expressed in thousands of NTD

(Except as otherwise indicated)

No. (Note 1)	Endorser/ guarantor		y being l/guaranteed Relationship (Note 2)	Limit on endorsements/ guarantees provided for a single party (Note 3)	Maximum outstanding endorsement/ guarantee amount as of December 31, 2022 (Note 4)	Outstanding endorsement/ guarantee amount at December 31, 2022 (Note 5)	Actual amount drawn down	secured with collateral	guarantee amount to	total amount of endorsements/ guarantees provided (Note 4)	guarantees by	endorsements/	Provision of endorsements/ guarantees to the party in Mainland China (Note 7)	
	AXIOMTEK CO., LTD.	AXUS	2	\$ 355,385	USD 3,500	USD 2,000	USD -	-	1.73%	1,776,926	Y	-	-	
0	AXIOMTEK CO., LTD.	AXGM	2	\$ 355,385	USD 250	USD 0	USD -	-	0.00%	1,776,926	-	-	-	

Note 1:The numbers filled in for the endorsements/guarantees provided by the Company or subsidiaries are as follows:

(1) The Company is '0'.

(2) The subsidiaries are numbered in order starting from '1'.

Note 2: Relationship between the endorser/guarantor and the party being endorsed/guaranteed is classified into the following seven categories; fill in the number of category each case belongs to:

(1) Having business relationship.

- (2) The endorser/guarantor parent company owns directly and indirectly more than 50% voting shares of the endorsed/guaranteed subsidiary.
- (3) The endorsed/guaranteed company owns directly and indirectly more than 50% voting shares of the endorser/guarantor parent company.
- (4) The endorser/guarantor parent company owns directly and indirectly more than 90% voting shares of the endorsed/guaranteed company.
- (5) Mutual guarantee of the trade made by the endorsed/guaranteed company or joint contractor as required under the construction contract.
- (6) Due to joint venture, all shareholders provide endorsements/guarantees to the endorsed/guaranteed company in proportion to its ownership.
- (7) Joint guarantee of the performance guarantee for pre-sold home sales contract as required under the Consumer Protection Act.
- Note 3: According to the Company's fund loan and endorsement guarantee procedures, the Company's endorsement guarantee for a single enterprise is limited to 10% of the equity of the Company's owners in the most recent consolidated financial statements.
- Note 4: According to the Company's fund loan and endorsement guarantee procedures, the total amount of endorsement guarantees of the Company and its subsidiaries as a whole is not more than 50% of the equity of the owners of the parent company in the most recent consolidated financial statements.

And the amount of the endorsement of the single company by the Company and its subsidiaries is limited to 10% of the equity of the owner of the parent company in the most recent consolidated financial statements.

- Note 5: Once endorsement/guarantee contracts or promissory notes are signed/issued by the endorser/guarantor company to the banks, the endorser/guarantor company bears endorsement/guarantee liabilities. And all other events involve endorsements and guarantees should be included in the balance of outstanding endorsements and guarantees.
- Note 6: Fill in the actual amount of endorsements/guarantees used by the endorsed/guaranteed company.
- Note 7: Fill in 'Y' for those cases of provision to the party in Mainland China.

Purchases or sales of goods from or to related parties reaching \$100 million or 20% of paid-in capital or more

For the year ended December 31, 2022

Table 2

Expressed in thousands of NTD

(Except as otherwise indicated)

	_			Trans	action		compared t	ransaction terms o third party ns (Note 1)	Notes/accounts re	Footnote (Note 2)	
Purchaser/seller Counterparty		Relationship	Purchase (sale)	Amount	Percentage of total purchase (sale)	Credit term	Unit price	Credit term	Balance	Percentage of total notes/accounts receivable (payable)	
AXIOMTEK CO., LTD.	AXUS	The Company's subsidiaries are stated as follows:	Sale	\$ 2,271,408	34.32%	Monthly 45 ~ 90 days	-	-	\$ 408,695	53.57%	
AXIOMTEK CO., LTD.	AXGM	The Company's subsidiaries are stated as follows:	Sale	404,679	6.11%	Monthly 45 days	-	-	8,577	1.12%	
AXIOMTEK CO., LTD.	AXSZ	The Company's subsidiaries are stated as follows:	Sale	103,853	1.57%	Monthly 75 days	-	-	24,706	3.24%	

Note 1: If terms of related party transactions are different from third party transactions, explain the differences and reasons in the 'Unit price' and 'Credit term' columns.

Note 2: In case related-party transaction terms involve advance receipts (prepayments) transactions, explain in the footnote the reasons, contractual provisions, related amounts, and differences in types of transactions compared to third-party transactions.

Note 3: Paid-in capital referred to herein is the paid-in capital of parent company.

Receivables from related parties reaching \$100 million or 20% of paid-in capital or more

For the year ended December 31, 2022

Table 3

Expressed in thousands of NTD

(Except as otherwise indicated)

Creditor Counterparty I		Deletienekin	Balance as at December 31, 2022			receivables	Amount collected	Allowance for doubtful
Creditor	Counterparty	Relationship	(Note 1)	Lurnover rate		Action taken	subsequent to the balance sheet date	accounts
AXIOMTEK CO., LTD.	AXUS	The Company's grandson	\$ 408,695	6.25	-	-	\$ 212,655	-

Note 1: Fill in separately the balances of accounts receivable-related parties, notes receivable-related parties, other receivables-related parties.

Note 2: Paid-in capital referred to herein is the paid-in capital of parent company.

Significant inter-company transactions during the reporting period

For the year ended December 31, 2022

Table 4

Expressed in thousands of NTD

(Except as otherwise indicated)

						Transaction	
No. (Note 1)	Company name	Counterparty	Relationship (Note 2)	General ledger account	Amount	Transaction terms	Percentage of consolidated total operating revenues or total assets (Note 3)
0	AXIOMTEK CO., LTD.	AXGM	1	Sales revenue	\$ 404,679	same as that applicable to the general customer receivables collection as per for the average customer, 45 days	6.11%
0	AXIOMTEK CO., LTD.	AXUS	1	Sales revenue	2,271,408	same as that applicable to the general customer receivables collection as per for the average customer, 45 - 90 days	34.32%
0	AXIOMTEK CO., LTD.	AXSZ	1	Sales revenue	103,853	same as that applicable to the general customer receivables collection for the general customer 75 days; 45 - 75 days with slight delay	1.57%
0	AXIOMTEK CO., LTD.	AXIT	1	Sales revenue		same as that applicable to the general customer receivables collection as per for the average customer, 45 days	0.71%
0	AXIOMTEK CO., LTD.	AXSZ	1	Purchase of goods	16,891	same as that applicable to the general vendor receivables collection as per for the average vendor, 45 days	0.26%
0	AXIOMTEK CO., LTD.	AXUS	1	Accounts receivable	408,695		6.80%
0	AXIOMTEK CO., LTD.	AXSZ	1	Accounts receivable	24,706		0.41%

Note 1: The numbers filled in for the transaction company in respect of inter-company transactions are as follows:

(1) Parent company is '0'.

(2) The subsidiaries are numbered in order starting from '1'.

Note 2: Relationship between transaction company and counterparty is classified into the following three categories (If transactions between parent company and subsidiaries or between subsidiaries refer to the same transaction, it is not required to disclose twice. For example, if the parent company has already disclosed its transaction with a subsidiary, then the subsidiary is not required to disclose the transaction; for transactions between two subsidiaries, if one of the subsidiaries has disclosed the transaction, then the other is not required to disclose the transaction.):

(1) Parent company to subsidiary.

(2) Subsidiary to parent company.

(3) Subsidiary to subsidiary.

Note 3: Regarding percentage of transaction amount to consolidated total operating revenues or total assets, it is computed based on period-end balance of transaction to consolidated total assets for balance sheet accounts and based on accumulated transaction amount for the period to consolidated total operating revenues for income statement accounts.

Note 4: No other transactions of the same type are available for comparison, and the terms of the transaction are handled in accordance with the terms of the agreement between the parties.

Note 5: The disclosure standard is those with a transaction amount of \$10 million or more.

Information on investees

For the year ended December 31, 2022

Expressed in thousands of NTD

(Except as otherwise indicated)

T. A	Investee	T di		Main business activities			as at Deceml	ber 31, 2022	Net profit (loss) of the investee for		(loss) rec	ent income ognized by oany for the	,
Investor	(Notes 1, 2)	Location	Main business activities	Balance as at December 31, 2022	Balance as at December 31, 2021	Number of shares	Ownership	Book value	the year end December 31, (Note 2(2)	2022	Decembe	ended er 31, 2022 e 2(3))	
AXIOMTEK CO., LTD.	AXUS		Industrial computer and Embedded Board manufacturing, trading, post-sales service	\$208,240	\$208,240	23,418	100.00	\$828,361	\$ 112	271	\$	112,271	
"	AXGM	Germany	Industrial computer and Embedded Board manufacturing, trading, post-sales service	19,941	19,941	(註3)	100.00	231,507	11	545		11,545	
"	AXBVI	British Virgin Islands	Holding company	156,650	156,650	5,000	100.00	90,994	(6,	269)	(6,217)	
"	AXUK	United Kingdom	Industrial computer and Embedded Board manufacturing, trading, post-sales service	8,615	8,615	180,000	100.00	8,461	4	962		4,962	
"	AXJP	Japan	Industrial computer and Embedded Board manufacturing, trading, post-sales service	8,235	8,235	600	100.00	7,957		337		337	
	AXIT	ITAIV	Industrial computer and Embedded Board manufacturing, trading, post-sales service	56,068	56,068	(Note 3)	100.00	35,782	1,	549	(41)	
"	UNI	Taiwan	Automation equipment system set-up and development	29,000	29,000	1,450,000	26.70	17,023	(14,	023)	(3,745)	

Note 1: If a public company is equipped with an overseas holding company and takes consolidated financial report as the main financial report according to the local law rules, it can only disclose the information of the overseas holding company about the disclosure of related overseas investee information.

Note 2: If situation does not belong to Note 1, fill in the columns according to the following regulations:

- (1) The columns of 'Investee', 'Location', 'Main business activities', Initial investment amount' and 'Shares held as at December 31, 2022' should fill orderly in the Company's (public company's) information on investees and every directly or indirectly controlled investee's investment information, and note the relationship between the Company (public company) and its investee each (ex. direct subsidiary or indirect subsidiary) in the 'footnote' column.
- (2) The 'Net profit (loss) of the investee for the year ended December 31, 2022' column should fill in amount of net profit (loss) of the investee for this period.
- (3) The 'Investment income (loss) recognized by the Company for the year ended December 31, 2022' column should fill in the Company (public company) recognized investment income (loss) of its direct subsidiary and recognized investment income (loss) of its investee accounted for under the equity method for this period. When filling in recognized investment income (loss) of its direct subsidiary, the Company (public company) should confirm that direct subsidiary's net profit (loss) for this period has included its investment income (loss) which shall be recognized by regulations.

Note 3: Department Ltd.

Information on investments in Mainland China

For the year ended December 31, 2022

Table 6

Expressed in thousands of NTD and foreign currencies

(Except as otherwise indicated)

Investee in Mainland China	Main business activities	Paid-in capital	Investment method (Note 1)	Accumulated amount of remittance from Taiwan to Mainland China as of January 1, 2022	to Mainla Amount ren Taiwan for tl	Remitted back	Accumulated	investee for the year ended	held by the	by the Company for the year ended		of investment	Footnote
Shenzhen	Industrial computer and Embedded Board manufacturing, trading, post-sales service		註 1(2)	NT\$ 129,273 (USD 4,207)	\$ -	\$ -	NT\$ 129,273 (USD 4,207)	(\$ 6,267)	100.00	(\$ 6,267)	\$ 101,114	\$-	

Note 1: Investment methods are classified into the following three categories:

(1) Investment in Mainland China companies by remittance through a third region.

(2) Investment in Mainland China companies through a company invested and established in a third region.

(3) Investment in Mainland China companies through an existing company established in a third region.

Note 2: The investment income is calculated based on the financial statements of the Company that have not been audited by the accountant during the same period.

Note 3: In pursuance of Shen-Zi Letter No.09704604680 from the Ministry of Economic Affairs dated August 29, 2008. The amended "Regulations for examination of investments and technical cooperation in Mainland Area" sets the limitation for investments in Mainland China to be higher of net book value or 60% of consolidated net book value.

Note 4: The amount listed in this table is converted into NTD according to the exchange rate of US\$1=30.728 on December 31, 2022.

Note 5: In the preparation of the consolidated financial report, the relevant transactions have been fully written off.

Expressed in thousands of NTD and foreign currencies

Company Name	from Taiwan to N		Investment amount approved by the Investment Commission of the Ministry of Economic Affairs (MOEA)	Ceiling on investmen China impose Investment Commis	d by the
	\$	129,273		¢	0.100.011
Axiomtek Shenzhen		USD 4,207	USD 4,223	\$	2,132,311

AXIOMTEK CO., LTD. Major shareholders information For the year ended December 31, 2022

Shares		
Name of	Name of shares held	Ownership (%)
major shareholders		
Advantech	25,542,984	27.97%

Note : The major shareholders information was derived from the data that the Company issued common shares (including treasury shares) and preference shares in dematerialised form which were registered and held by the shareholders above 5% on the last operating date of each quarter and was calculated by Taiwan Depository & Clearing Corporation. The share capital which was recorded on the financial statements may be different from the actual number of shares in dematerialised form due to the difference in the calculation basis.



Chairman Yang, Yu-Te